*FY24* 

# ANNUAL FISCAL REPORT Budgetary Basis



State of Wisconsin 2024

[This page intentionally left blank.]

### State of Wisconsin 2024 Annual Fiscal Report

### (Budgetary Basis)

### **Table of Contents**

Table of Contents	1
Transmittal Letter	2

### **Economic Section**

The Year in Summary		
Revenue Highlights		6
Expenditure Highlights		8
Comparative Condition of the Gene	ral Fund 12	3

### **Statements of Fund Condition and Operations**

A.1	Statement of Recorded Revenues, Expenditures and Fund Balance	
	Budget vs. Actual - General Purpose Revenues	
A.2	Statement of Recorded Revenues, Expenditures and Changes in	
	Fund Balances - All Funds	19
A.3	Summary of Recorded Revenues and Expenditures - All Other Funds	
A.4	Comparative General Fund Statement of Assets, Liabilities and Fund Balance	
A.5	Budget vs. Actual Expenditures - All Funds	
	Notes to Fund Statements	

### Supplemental Data

B.1	Analysis of Revenues - All Funds	30
B.2	General Fund Sum-Sufficient Appropriations	32

[This page intentionally left blank.]



## STATE OF WISCONSIN DEPARTMENT OF ADMINISTRATION

Tony Evers, Governor Kathy Blumenfeld, Secretary Brian Pahnke, Administrator

October 15, 2024

The Honorable Tony Evers The Honorable Members of the Legislature

This report presents statements of fund condition and operations on a budgetary basis for the State of Wisconsin as of and for the fiscal year ended June 30, 2024. This satisfies the requirements of sec. 16.40(3), Wisconsin Statutes. Displayed within the report are major sources of revenues and major categories of expenditures for the General Fund and other funds, including a comparison to the prior year.

The General Fund has an undesignated balance of \$4.622 billion as of the end of the fiscal year. General purpose revenue taxes were \$21.330 billion compared to \$20.974 billion in the prior year, an increase of \$356 million or 1.7 percent. General purpose revenue expenditures, excluding fund transfers, were \$22.280 billion. This is \$433 million less than the budgeted expenditure allocation of \$22.713 billion.

In fiscal year 2024, the State of Wisconsin continued to devote a major share of state tax collections to the assistance of local school districts, municipalities and counties. Local assistance accounted for 45.7 percent of total general purpose revenue expenditures. Aid payments to individuals and organizations represented 29.3 percent of total general purpose revenue expenditures. The University of Wisconsin accounted for 6.0 percent of total general purpose revenue expenditures for all other state agencies accounted for 19.0 percent of the total.

The State of Wisconsin expects to publish its Annual Comprehensive Financial Report (ACFR) in December of 2024. The ACFR report will be prepared in accordance with Generally Accepted Accounting Principles (GAAP).

Respectfully submitted,

Kathy K. Blumenfeld

Kathy K. Blumenfeld Secretary of Administration

angela C. Thomas

Angela C. Thomas, CPA State Controller

[This page intentionally left blank.]

**Economic Section** 

### The Year In Summary

### **Revenue Highlights**

General purpose revenue (GPR) taxes for the fiscal year (FY) ending June 30, 2024, totaled \$21,329.6 million, an increase of 1.7 percent from FY 2023 collections of \$20,974.0 million.

Total collections for FY 2024 were \$275.7 million, or 1.3 percent, above the estimate of \$21,053.9 million.

### Table 1

### General Purpose Revenue (GPR) Taxes By Source GPR Tax Collections (\$ Millions)

Tax Source	FY24	% of Total	FY23	% of Total	\$ Change FY24-FY23	% Change
Individual Income	\$9,717.6	45.6%	\$9,414.7	44.9%	\$302.9	3.2%
General Sales & Use	7,587.5	35.6%	7,456.1	35.6%	131.4	1.8%
Corporation Franchise & Income	2,702.1	12.7%	2,748.5	13.1%	(46.4)	(1.7%)
Excise	571.8	2.7%	617.8	2.9%	(46.0)	(7.4%)
Public Utility	399.5	1.9%	401.2	1.9%	(1.7)	(0.4%)
Insurance Companies	242.6	1.1%	223.1	1.1%	19.5	8.7%
Miscellaneous	108.5	0.4%	112.6	0.5%	(4.1)	(3.6%)
TOTAL GPR	\$21,329.6	100.0%	\$20,974.0	100.0%	\$355.6	1.7%

### **Individual Income Tax**

Individual income tax collections increased \$302.9 million (3.2 percent) from \$9,414.7 million in FY 2023 to \$9,717.6 million in FY 2024. This was \$177.8 million (1.9 percent) above the \$9,539.8 million estimate. The individual income tax share of total GPR taxes increased from 44.9 percent in FY 2023 to 45.6 percent in FY 2024.

The largest component of individual income tax collections is withholding from wages and salaries, which increased 4.9 percent from \$8,961.5 million to \$9,396.4 million. Estimated payments increased 3.5 percent from \$1,379.8 million to \$1,427.4 million, while refunds increased 9.2 percent from \$2,092.4 million to \$2,285.0 million. Final payments, or payments with returns, increased 1.6 percent to \$815.5 million from \$802.7 million.

### **General Sales and Use Tax**

Collections from the 5 percent general sales and use tax increased \$131.4 million (1.8 percent) from \$7,456.1 million in FY 2023 to \$7,587.5 million in FY 2024. This was \$16.1 million (0.2 percent) below the \$7,603.6 million estimate. Sales tax collections as a percentage of total GPR taxes stayed constant at 35.6 percent in both FY 2023 and FY 2024.

### **Corporation Franchise and Income Tax**

Corporate collections decreased 1.7 percent from \$2,748.5 million in FY 2023 to \$2,702.1 million in FY 2024. Corporate collections as a percentage of total GPR taxes decreased to 12.7 percent in FY 2024 from 13.1 percent in FY 2023. Corporate collections were \$112.1 million (4.3 percent) above the estimate of \$2,590.0 million.

The major source of corporate collections, estimated payments, rose by 0.5 percent from \$2,328.8 million in FY 2023 to \$2,340.0 million in FY 2024.

### Excise Taxes

<u>Cigarette</u> tax collections decreased 9.5 percent from \$444.7 million in FY 2023 to \$402.7 million in FY 2024. Collections in FY 2024 were below the estimate by \$10.3 million (2.5 percent).

<u>Tobacco products</u> tax collections decreased 3.0 percent from \$88.3 million in FY 2023 to \$85.7 million in FY 2024. Collections in FY 2024 were below the estimate by \$3.3 million (3.7 percent).

<u>Vapor products</u> tax collections increased 0.6 percent from just below \$7.1 million in FY 2023 to just above \$7.1 million in FY 2024. Collections in FY 2024 were below the estimate by \$0.9 million (11.3 percent).

Liquor and wine tax collections decreased 1.6 percent from \$69.4 million in FY 2023 to \$68.3 million in FY 2024. Collections in FY 2024 were below the estimate by \$2.7 million (3.8 percent).

Beer tax collections decreased 2.8 percent from \$8.3 million in FY 2023 to \$8.0 million in FY 2024. Collections in FY 2024 were above the estimate by \$0.5 million (6.7 percent).

### Other Taxes

<u>Public utility</u> tax collections decreased \$1.7 million from \$401.2 million in FY 2023 to \$399.5 million in FY 2024. Collections were \$5.5 million (1.4 percent) below the FY 2024 estimate.

<u>Insurance company</u> taxes (generally based on premiums) increased 8.7 percent from \$223.1 million in FY 2023 to \$242.6 million in FY 2024. Collections were \$18.6 million (8.3 percent) above the FY 2024 estimate.

<u>Miscellaneous</u> tax collections decreased 3.6 percent from \$112.6 million in FY 2023 to \$108.5 million in FY 2024. This is \$5.5 million (5.3 percent) above the estimate for the fiscal year. The largest component of miscellaneous taxes, the real estate transfer fee, decreased 4.1 percent, from \$98.8 million in FY 2023 to \$94.7 million in FY 2024.

### **Expenditure Highlights**

For the 15th consecutive year, state K-12 school aids and Medical Assistance were the top two GPR state expenditures in FY 2024, representing over half of all GPR spending last year. Of the ten largest programs noted in Table 3, all had nominal GPR funding increases compared to FY 2023. Also of note, the All Others category includes one-time expenditures for two major state operations initiatives: (a) the defeasance of over \$400 million of appropriation obligation bonds related to the repurchase of tobacco settlement revenues and (b) one-time payments totaling \$525 million to the Wisconsin Housing and Economic Development Authority. The authority will use the funds over multiple years to support several housing affordability and improvement programs.

The state began FY 2024 with a general fund GPR balance of \$7,073.2 million. By the close of FY 2024, this balance had decreased to \$4,622.3 million. In addition to this general fund balance, the budget stabilization fund balance increased to \$1,899.2 million, its largest balance in state history. Under current law, while FY 2024 general fund tax revenues exceeded 2023 Wisconsin Act 19 estimates, no additional automatic transfers of excess revenues will be made until the balance is less than 5 percent of estimated GPR expenditures in the fiscal year. Total GPR spending increased by 18.1 percent or \$3,415.3 million in FY 2024, as shown in Table 2. This compares to a \$507.7 million increase in FY 2023. The largest portion of GPR expenditures in FY 2024 was directed to school districts and other local units of government, consistent with past years. Local assistance payments increased by 6.0 percent, and these expenditures were \$10,173.6 million or 45.7 percent of total GPR spending in FY 2024, compared to \$9,595.0 million or 50.9 percent of total GPR spending in FY 2023. Aid payments to individuals and organizations increased by 38.6 percent, and these expenditures were \$6,530.9 million, which was 29.3 percent of total GPR spending in FY 2024, compared to \$4,711.8 million or 25.0 percent in FY 2023. State operations spending increased by 22.3 percent in FY 2024, with expenditures of \$5,575.2 million that accounted for 25.0 percent of total GPR spending, compared to \$4,557.6 million or 24.1 percent in FY 2023.

The GPR budget is shaped by its ten largest programs, as detailed in Table 3. These programs comprised 81.9 percent of total GPR expenditures in FY 2024, which was a decrease compared to the 85.6 percent in FY 2023. Immediately following this section is a brief explanation of each program.

### Table 2

### GPR EXPENDITURES BY BUDGETED PURPOSE GPR Expenditures (\$ Millions)

	<u>FY24</u>	% of <u>Total</u>	<u>FY23</u>	% of <u>Total</u>	\$ Change <u>FY24-FY23</u>	% <u>Change</u>
Local Assistance	\$10,173.6	45.7%	\$9,595.0	50.9%	\$578.6	6.0%
Aids to Individuals	6,530.9	29.3%	4,711.8	25.0%	1,819.1	38.6%
State Operations:						
UW System	1,332.7	6.0%	1,253.0	6.6%	79.7	6.4%
All Other Agencies	4,242.5	19.0%	3,304.6	17.5%	<u>937.9</u>	28.4%
Total	\$22,279.7	<u>100.0%</u>	\$18,864.4	<u>100.0%</u>	<u>\$3,415.3</u>	18.1%
Transfers TOTAL GPR	<u>1,987.0</u> <u>\$24,266.7</u>		<u>685.1</u> <u>\$19,549.5</u>			

### Table 3

### TOP TEN PROGRAMS GPR Expenditures (\$ Millions)

		% of		% of	\$ Change	%
	<u>FY24</u>	<u>Total</u>	<u>FY23</u>	<u>Total</u>	<u>FY24-FY23</u>	<u>Change</u>
1. School Aids	\$7,186.2	32.2%	\$6,901.5	36.6%	\$284.7	4.1%
2. Medical Assistance	4,200.8	18.9%	3,070.6	16.3%	1,130.2	36.8%
3. State Property Tax Relief	1,660.5	7.5%	1,387.3	7.4%	273.2	19.7%
4. Correctional Services	1,621.3	7.3%	1,394.2	7.4%	227.1	16.3%
5. UW System	1,332.7	6.0%	1,253.0	6.6%	79.7	6.4%
6. Shared Revenue	834.3	3.7%	830.7	4.4%	3.6	0.4%
7. WI Technical College System	585.0	2.6%	578.7	3.1%	6.3	1.1%
8. State Mental Health Institutions	381.0	1.7%	306.7	1.6%	74.3	24.2%
9. Community Aids	258.4	1.2%	254.4	1.3%	4.0	1.6%
10. Tax Relief to Individuals	174.9	0.8%	168.1	0.9%	6.8	4.0%
All Others	4,044.6	18.1%	2,719.2	14.4%	1,325.4	48.7%
Subtotal	\$22,279.7	<u>100.0%</u>	\$18,864.4	<u>100.0%</u>	<u>\$3,415.3</u>	18.1%
Transfers	1,987.0		685.1			
TOTAL	<u>\$24,266.7</u>		<u>\$19,549.5</u>			

**School Aids:** State GPR assistance to Wisconsin's 421 school districts increased by 4.1 percent or \$284.7 million in FY 2024. The state provided increased funding for general aid, special education aid and school mental health aids, among others.

Overall, through a combination of state aids and property tax credits, the state reimbursed an estimated 68.8 percent of school costs in FY 2024, which represents the highest state reimbursement rate of school costs in over 20 years. The FY 2024 reimbursement percentage is an increase of 1.0 percentage point, from 67.8 percent in FY 2023.

Since the 1993-94 school year, school districts have been subject to statewide revenue limits. These limits control the allowable increase in each school district's revenues by limiting the total revenue a district can collect from the combined sources of property tax levies for nondebt purposes and state general aids. These controls, combined with continued robust funding levels for state school aids and property tax credits, have succeeded in holding the statewide net school property tax levy to an average annual growth of less than 1.5 percent since FY 2011. There are two major types of direct school aid. Approximately 78.1 percent of direct school aids are general aids, distributed by a formula designed to equalize each school district's property tax base per student, and to support special transfer aid programs for pupils transferring between districts and schools with certain concentrations of minority and nonminority populations. The remaining 21.9 percent of direct aids are categorical aids, generally distributed based on local expenditures for specific activities or educational programs. Major categorical aid programs include per pupil aid, programs for addressing special education needs and maintaining small class sizes.

In addition to direct aid, in FY 2024, the state also provided an estimated \$285.4 million GPR for eligible children from the city of Milwaukee to attend private schools participating in the Milwaukee Parental Choice Program at no charge. For FY 2024, the Milwaukee Parental Choice Program was funded 96.8 percent with GPR and 3.2 percent by the Milwaukee Public School District through a reduction to its state general equalization aid. The state also provided an estimated \$8.3 million GPR for eligible children in private schools across the state participating in the Racine and Wisconsin Parental Choice Programs, which are primarily funded through reductions in state school aids from affected school districts. Further, the state provided an estimated \$99.2 million GPR for children to attend independent charter schools across the state.

<u>Medical Assistance</u>: Wisconsin's state- and federally-funded Medical Assistance (MA) program pays for medical services to certain categories of low-income persons. These categories include people with disabilities, seniors, children, low-income adults and pregnant women, and other low-income individuals who have high medical expenses.

In FY 2024, total MA expenditures, including BadgerCare Plus, were \$14,372.1 million, of which \$4,200.8 million was GPR. On an all funds basis, MA expenditures increased by 2.6 percent from FY 2023. In FY 2024, GPR expenditures increased by \$1,130.2 million from FY 2023. The GPR expenditures increase was driven by the phasing down of the MA federal matching rate under the federal Consolidated Appropriations Act, 2023.

During FY 2024, average MA enrollment decreased by 11.4 percent, the decrease was due to the end of the continuous coverage provision of the federal Families First Coronavirus Response Act. Enrollment trends varied within eligibility groups, however. Average monthly enrollment of lowincome families (children and parents) decreased by 8.9 percent, while the average monthly enrollment of elderly and disabled individuals and childless adults decreased by 5.1 percent and 19.8 percent, respectively.

The MA totals do not include expenditures for SeniorCare, Wisconsin's pharmacy assistance program for the elderly. In FY 2024, all funds expenditures totaled \$124.8 million. Of the all funds amounts, actual FY 2024 GPR expenditures totaled \$21.1 million, increasing by 38.9 percent from FY 2023. Average monthly enrollment in SeniorCare decreased by 12.2 percent in FY 2024.

**State Property Tax Relief:** The School Levy and First Dollar Tax Credits help to directly reduce property tax bills of residences and businesses. Funding for the School Levy Tax Credit in FY 2024 was \$1,195.0 million GPR, up \$255 million from FY 2023. Of the total School Levy Tax Credit, \$940 million applied to property tax bills set in the 2022/23 property tax year, representing 7.5 percent of 2022/23 gross property tax levies for all purposes statewide. The additional \$255 million provided in FY 2024 applied to bills set for the 2023/24 property tax year, representing approximately 2.0 percent of total gross levies for 2023/24. The First Dollar Credit was created in 2007 Wisconsin Act 20 to provide additional property tax relief to owners of improved property. The credit, funded at \$148.9 million in FY 2024, helps provide greater tax relief to lower-value property by offsetting property taxes on the first \$9,000 of property value for eligible parcels.

Beginning with FY 2018, this category has been modified to better reflect state payments that provide property tax relief by offsetting property taxes. State aid for tax exempt property provides payments to local units of government to compensate for computer-related personal property value that the state exempted from the property tax beginning with FY 2000. By providing this aid, the state ensures that local units of government do not shift property tax burdens to other property taxpayers. In FY 2024, aid payments under the program were \$98.0 million GPR, flat with FY 2023.

Beginning with FY 2019, the state has also provided a payment to local units of government to compensate for the exemption of machinery, tools, and patterns from personal property taxation for nonmanufacturing property. These payments are equal to what local units of government raised in property taxes on such property based on 2017 assessments. In FY 2024, these payments totaled \$75.6 million.

In FY 2018, the state eliminated the forestry mill tax, which had previously been levied at a rate of \$0.1697 per \$1,000 on all taxable property across the state. To compensate for the revenue loss to the forestry account in the conservation fund, the state provides a GPR payment equal to what the fund would have received under the prior law tax. In FY 2024, this payment was \$143 million, an increase of approximately \$16.5 million from FY 2023 due to a significant rise in total statewide property values.

**Correctional Services:** Total GPR expenditures for the state corrections program increased by \$227.1 million, or 16.3 percent, over the prior year, reaching \$1,621.3 million in FY 2024. The number of incarcerated felons under the supervision of the state adult corrections program increased 6.8 percent from an average daily population of 20,991 in FY 2023 to 22,416 in FY 2024. This continues the increase in population postpandemic. The COVID-19 pandemic limited intake facilities in the Department of Corrections for much of FY 2021 and FY 2022. The end of the pandemic has allowed the Department of Corrections to return populations to near prepandemic levels.

In addition to the increased incarcerated average daily population, the increase in spending is also attributable to an increase in general program operations costs for salary, inmate healthcare, and staffing new correctional units.

In January 2016, distribution of community-based juvenile delinquent-related services and youth aids was transferred from the Department of Corrections to the Department of Children and Families. The classification of this program may change as the Department of Children and Families reviews the program and how to best integrate these services with the other services to children and families that the department administers. For now, the program and its associated costs continue to be identified as Correctional Services.

**University of Wisconsin System:** Total GPR expenditures for the University of Wisconsin (UW) System increased by \$79.7 million, or 6.4 percent, in FY 2024. The UW System's general program operations appropriation was changed from annual to biennial in FY 2016, permitting the UW System to move expenditures between fiscal years within a biennium.

In addition to relatively low basic tuition at UW System institutions, access to college for lower income families was protected by maintaining support for the Wisconsin Grant Program, formerly known as the Wisconsin Higher Education Grant (WHEG) and Tuition Grant programs for UW students.

**Shared Revenue:** State shared revenue provides unrestricted aid to municipal and county governments. In FY 2024, the shared revenue formulas distributed a total of \$888.2 million, consisting of \$834.3 million GPR and \$53.9 million SEG. The GPR portion of this amount consisted of county and municipal aids of \$688.3 million, utility aids of \$87.9 million, and expenditure restraint incentive payments of \$58.1 million. The Expenditure Restraint Incentive Program provides aids to municipalities with tax rates over five mills that restrained their spending increases. Statewide, shared revenue payments provided municipalities with about 9.5 percent and counties with about 2.4 percent of their general revenues. **Wisconsin Technical College System:** The Wisconsin Technical College System Board and 16 local technical college districts provide vocational, technical, and continuing education across the state. In 2023, 23,998 individuals received a degree from a Wisconsin technical college. The technical colleges also provide customized skills training for businesses, occupational training opportunities for high school students, and apprenticeship instruction.

Since FY 2015, when funding was increased by \$406 million GPR annually, state aid has been the largest source of revenue for technical college districts.

State Mental Health Institutions: The Department of Health Services operates four facilities that provide mental health services and are funded with GPR. The Mendota Mental Health Institute and Winnebago Mental Health Institute provide psychiatric services to adults, adolescents, and children who either are civilly committed or are forensic patients committed as a result of a criminal proceeding; the Wisconsin Resource Center provides treatment to inmates referred by the Department of Corrections who have severe impairments in daily living due to mental health, behavioral issues, or substance use disorders; and the Sand Ridge Secure Treatment Center, which houses Wisconsin's Sexually Violent Persons program.

The Department of Health Services also operates three residential facilities for the care of persons with developmental disabilities, which are funded with program revenues: Northern Wisconsin Center in Chippewa Falls, Central Wisconsin Center in Madison, and Southern Wisconsin Center in Union Grove. These facilities provide short-term and residential services to assist people living with intellectual disabilities in acquiring the personal skills needed to reach their highest potential.

In FY 2024, total GPR expenditures in the state mental health institutions totaled \$381.0 million. In FY 2024, GPR expenditures increased by \$74.3 million over FY 2023. The all funds expenditures for all of the Department of Health Services' institutions, inclusive of the state centers for persons with developmental disabilities, was \$661.6 million in FY 2024. In FY 2024, expenditures increased by \$85.3 million over FY 2023. There were 6,121 individuals served by the Department of Health Services' institutions in FY 2024, down by 309 from FY 2023.

### **Community Aids and Children and Family**

**Aids:** Community Aids and Children and Family Aids are state and federal funds distributed to counties to fund human services programs serving primarily low-income persons, children in need of protection, the elderly, and the disabled. Beginning in FY 2009, these funds are administered and distributed by both the Department of Health Services and Department of Children and Families, with total GPR expenditures reaching approximately \$258.4 million in FY 2024, which was a 1.6 percent increase compared to FY 2023.

**Tax Relief to Individuals:** Wisconsin paid out \$174.9 million GPR in tax relief to individuals through a variety of refundable tax credit programs during FY 2024, an increase of \$6.8 million from FY 2023.

The Earned Income Credit program reduces income taxes or supplements income for about 197,200 low-income working families with children. In FY 2024, this program paid a total of \$89.3 million in all funds to these households, an increase of approximately \$8.7 million from FY 2023.

The Homestead Credit is a refundable credit that aims to offset, at least partially, the amount that property taxes exceed a certain percentage of a tax filer's income. This type of credit is also known as a "circuit-breaker" tax credit. Claimants receive a credit against their state income tax liability or a refund check.

Wisconsin's Homestead Credit pioneered property tax relief through circuit-breakers. In FY 2024, the credit provided \$41.1 million of tax relief, compared with \$48.8 million in FY 2023. Over 84,200 low-income homeowners and renters – around 33 percent of them elderly – benefitted from the program in FY 2024.

The Veterans and Surviving Spouses Property Tax Credit reduced income taxes for or provided a refund check to approximately 15,620 veterans and surviving spouses by providing a credit for taxes paid on a principal dwelling. Tax credit expenditures were \$61.1 million in FY 2024, an increase of \$10.7 million over FY 2023.

Wisconsin's Farmland Preservation Credit program provides credits to about 10,200 farmers who qualify through exclusive agricultural or farmland preservation zoning or individual farmland preservation agreements. The credit is based on qualifying acres and certain other criteria. Expenditures under the Farmland Preservation Credit program totaled \$21.3 million in FY 2024, an increase of approximately \$5 million relative to FY 2023.

### Comparative Condition of the General Fund FY24 Actual vs. Budget (in Thousands)

	FY24 Actual	Budget	Variance
OPENING BALANCES Unreserved, Undesignated Opening Balance	\$ 7,073,240	\$ 7,073,240	\$ 0 <sup>-1</sup>
Prior Year Designation of Continuing Balances	81,660	0	\$ 81,660 <sup>2</sup>
Prior Period Adjustment	0	0	0
Unreserved Opening Balance	7,154,900	7,073,240	81,660
REVENUES			
Taxes	21,329,559	21,053,894	275,665 3
Departmental Revenues	859,937	796,892	63,045 4
Total Revenues	22,189,496	21,850,786	338,710
Total Available Resources	29,344,396	28,924,026	420,370
APPROPRIATIONS			
Gross Appropriations	22,896,831	22,741,636	(155,195) 5
Compensation Reserves	265,732	311,181	45,449 6
Transfers	1,987,018	2,410,291	423,273 7
Less: Lapses	(427,476)	(340,102)	87,374 8
Net Appropriations	24,722,105	25,123,006	400,901
UNDESIGNATED UNRESERVED BALANCE	<u>\$ 4,622,291</u>	\$ 3,801,020	<u>\$ 821,271</u>

Notes:

1. UNDESIGNATED, UNRESERVED OPENING BALANCE. The fund condition for fiscal year 2024 is included in the Final Chapter 20 fund condition statement. The opening balance for fiscal year 2024 was based on actual revenues, appropriations and opening balance from the preceding year.

- 2. PRIOR YEAR DESIGNATION FOR CONTINUING BALANCE. A portion of the previous year's gross ending balance had been designated, or set aside, to cover left over continuing budget authority that could legally be carried forward and spent in the next year. This continuing authority is generated in biennial appropriations in the first year, or even numbered year, of the biennium and in continuing appropriations each year. The fund condition summary does not include an estimate for the amount of continuing authority carried forward, and therefore, the designated amount for continuing balances is always a variance with the budget estimate.
- 3. TAXES. Actual tax collections were higher than the estimated tax collections contained in the Final Chapter 20 revenue estimates provided by the Legislative Fiscal Bureau.
- 4. DEPARTMENTAL REVENUES. Departmental revenues are revenues received by individual state agencies and deposited in the general fund. Departmental revenues include tribal gaming revenue.

5. GROSS APPROPRIATIONS. Final gross appropriations varied from estimated gross appropriations as follows:

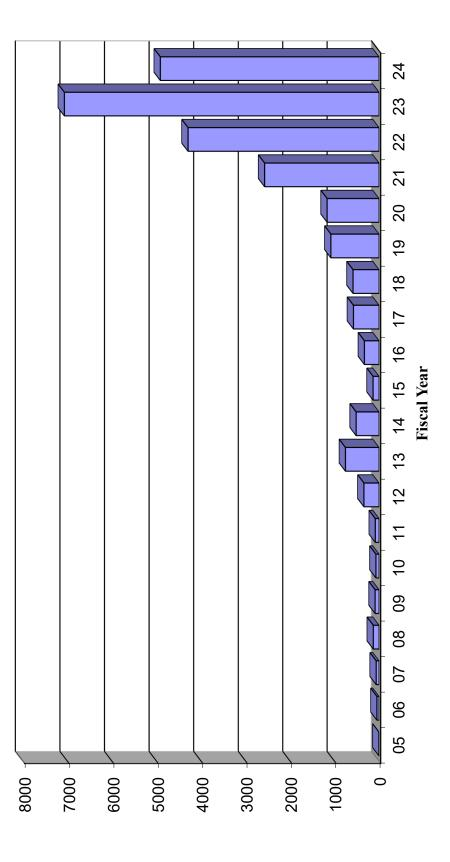
Gross Appropriations per the fund condition summary	\$ 22,741,636
Add: continuing appropriation authority brought forward	81,660
Add: increases to sum sufficient appropriations above Chapter 20	68,735
Less: biennial adjustments	4,800
FINAL GROSS APPROPRIATIONS	\$ <u>22,896,831</u>

- 6. COMPENSATION RESERVES. Compensation reserves are budgetary set-asides for employee wage and benefit increases for the fiscal year.
- 7. TRANSFERS. Transfers were lower than the amount in the Fund Condition Statement. The General Fund Transfer to the Capital Improvement Fund of \$423,273,000, pursuant to 2023 Wis. Act 102, indicates that this transfer is to occur in the 2023-25 fiscal biennium to fund the projects enumerated. Therefore, the transfer did not occur in fiscal year 2024 and will occur in fiscal year 2025.
- 8. LAPSES. A lapse is the automatic termination of an appropriation. It represents the amount of unexpended, unencumbered balance of the appropriation at the end of the fiscal year. Actual lapses may differ from budgeted lapses due to the manner in which the legislature treats certain required appropriation reductions.

[This page intentionally left blank.]

**Statements of Fund Condition and Operations** 

# **20-Year Comparison of Wisconsin's Ending General Fund Unreserved Balances** (In Millions of Dollars)



### State of Wisconsin

### Statement of Recorded Revenues, Expenditures, and Fund Balance

### Budget vs. Actual-General Purpose Revenues-Statutory Basis

For the Fiscal Year Ended June 30, 2024

(In Thousands)

	Budget			Actual	Variance	
	Published	Appropriation	Final			
	Budget	Adjustments	Budget			
Beginning Unreserved						
Undesignated Balance	\$ 7,073,240	\$	\$ 7,073,240	\$ 7,073,240	\$0	
Beginning Unreserved						
Designated Balance		81,660	81,660	81,660	0	
Total	7,073,240	81,660	7,154,900	7,154,900	0	
REVENUES						
Taxes:						
Individual	9,539,800		9,539,800	9,717,592	177,792	
Corporation	2,590,000		2,590,000	2,702,069	112,069	
Sales & Use	7,603,594		7,603,594	7,587,476	(16,118)	
Excise	588,500		588,500	571,787	(16,713)	
Inheritance & Gift	0		0	8	8	
Public Utility	405,000		405,000	399,525	(5,475)	
Insurance	224,000		224,000	242,578	18,578	
Miscellaneous	103,000		103,000	108,524	5,524	
Total Taxes	21,053,894		21,053,894	21,329,559	275,665	
Departmental Revenue:						
Indian Gaming Revenue	0		0	0	0	
Other	796,892		796,892	707,524	(89,368)	
Total Department Revenues	796,892		796,892	707,524 (2)	(89,368)	
Total Revenues	21,850,786		21,850,786	22,037,083	186,297	
TOTAL AVAILABLE	28,924,026	81,660	29,005,686	29,191,983	186,297	
EXPENDITURES					LAPSE	
Commerce	71,449	(6,887)	64,562	64,339	223	
Education	9,596,275	98,783	9,695,058	9,368,612	326,446	
Environmental Resources	374,518	(41,109)	333,409	333,101	308	
Human Relations & Resources	7,988,999	153,950	8,142,949	8,105,548	37,401	
General Executive	1,170,597	(3,515)	1,167,082	1,157,774	9,308	
Judicial	153,879	49	153,928	152,817	1,111	
Legislative	91,377	(2,601)	88,776	88,698	78	
General (Incl. Shared Revenue)	3,294,542	(233,165)	3,061,377	3,008,776	52,601	
Transfer (Gen Fund Cond)	2,410,291	0	2,410,291	1,987,018 (3)	423,273	
Compensation Reserves	311,181	(265,732)	45,449	0	45,449	
Less: Estimated Lapse	(340,102)	0	(340,102)	0	(340,102)	
TOTAL EXPENDITURES	25,123,006	(300,227)	24,822,779	24,266,683	556,096	
Transfers - General Fund	0	0	0	152,413 (2)	152,413	
UNRESERVED BALANCE	3,801,020	381,887	4,182,907	5,077,713	894,806	
Designation for continuing balances	0	(455,422)	(455,422)	(455,422)	0	
UNRESERVED		<u> </u>	<u> </u>	<u> </u>		
Undesignated Balance	\$ 3,801,020	\$ (73,535)	\$ 3,727,485	\$ 4,622,291	\$ 894,806	

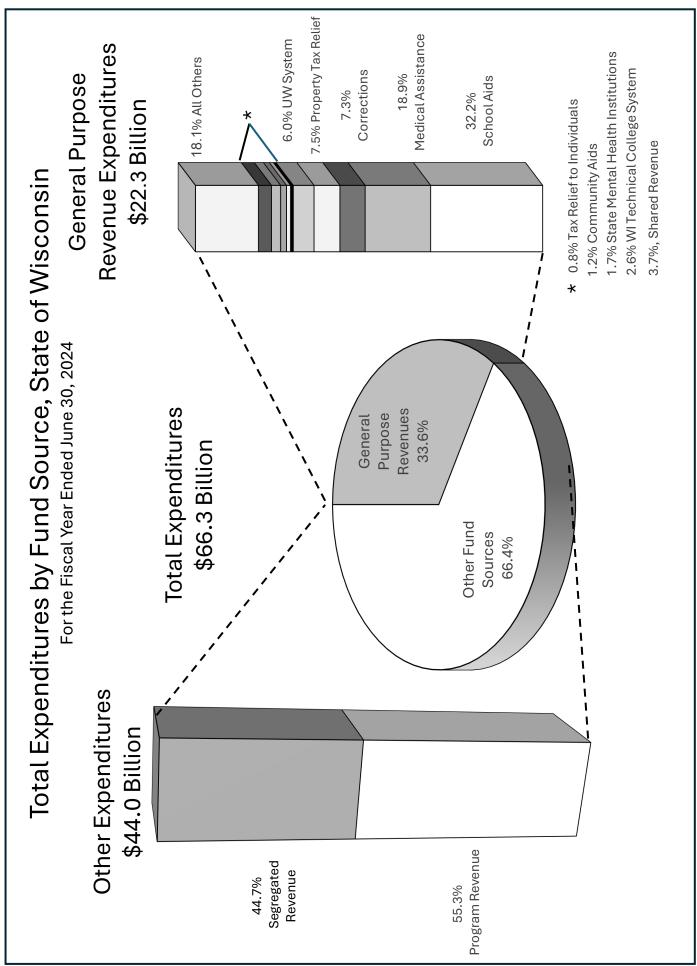
The accompanying notes are an integral part of this statement.

(1) See Note E

(2) See Note F

(3) See Note K

(4) See Note L



# For more detail on expenditures, see Exhibit A-2

### State of Wisconsin Statement of Recorded Revenues, Expenditures, and Changes in Fund Balance All Funds - Statutory Basis For the Fiscal Year Ended June 30, 2024 (In Thousands)

### General Fund Major Special Revenue Funds As of General Purpose Program Revenue Subtotal Transportation Conservation Other June 30, 2024 REVENUES 21,329,559 37,241 \$ 21,366,800 \$ 1,152,710 623 86,023 \$ 22,606,156 Taxes \$ Intergovernmental Revenue...... 16,165,706 16,165,711 84,636 163,044 5 1,273,312 17,686,703 Licenses. 66,705 318,063 384,768 795,624 125,416 784,445 2,090,253 4,179,589 4,180,070 29,173 5,275,329 Charges for Goods and Services..... 481 42,117 1,023,969 Contributions..... 0 0 0 0 0 4,762,868 4,762,868 277,833 327,370 605.203 70,043 20,704 13,449,185 14,145,135 Interest & Investment Income...... Gifts & Donations...... 0 1,018,070 1,018,070 10 1,700 14,045 1,033,825 Other Revenue... 215,755 2,369,093 2,584,848 82,440 8,448 1,051,796 3,727,532 9,068 93,216 102,284 8,447 167,336 1,220,615 1,498,682 Transfers.. Other Transactions... 88,140 499,249 587,389 347 818 133,898 722,452 80,265 1,095,742 1,176,007 Proceeds from Bonds & Notes... 0 0 0 0 TOTAL REVENUES 22,037,083 24,958,060 46,995,143 3,505,315 438,854 23,785,630 74,724,942 EXPENDITURES 64,339 461,056 525,395 0 1,883 178,976 706,254 Commerce.... 9,368,612 8,600,166 17,968,778 451,975 18,420,981 Education .... 0 228 Environmental Resources...... 333,101 124,573 457,674 3,614,401 398,531 429,057 4,899,663 8,105,548 14,251,384 22,356,932 0 1,896,024 24,252,956 Human Relations & Resources.... 0 1,157,774 1,937,331 43 General Executive...... 779,557 1,857 10,865,780 12,805,011 Judicial... 152,817 19,308 172,125 0 0 188 172,313 88,698 2,406 91,104 0 0 0 91,104 Legislative..... General (Incl. Shared Revenue)...... 3,008,776 66,586 3,075,362 23,765 129 1,807,060 4,906,316 TOTAL EXPENDITURES 22,279,665 24,305,036 46,584,701 3,640,023 400,814 15,629,060 66,254,598 EXCESS OF REVENUES OVER (UNDER) EXPENDITURES ... (242,582) 653,024 410,442 (134,708) 38,040 8,156,570 8,470,344 BEGINNING FUND BALANCE Prior Period Adjustment 0 0 0 0 0 0 0 DESIGNATED ... 81,660 0 81.660 0 0 0 81,660 UNDESIGNATED ... 7,073,240 1,269,102 8,342,342 (1,159,409) 205,247 133,185,761 140,573,941 TOTAL 7,154,900 1,269,102 8,424,002 (1,159,409) 205,247 133,185,761 140,655,601 INTER-FUND TRANSFERS .. (1,834,605) (183,861) (2,018,466) 657,416.000 (8,000) 1,369,050 0 ENDING FUND BALANCE 5,077,713 1,738,265 6,815,978 (636,701) 235,287 142,711,381 149,125,945 DESIGNATED ... (455,422) 0 (455,422) 0 0 0 (455,422) UNDESIGNATED ... 4,622,291 \$ 1,738,265 \$ 6,360,556 \$ (636,701) \$ 235,287 \$ 142,711,381 \$ 148,670,523 ... \$

The accompanying notes are an integral part of this statement.

(1) See Note I

(1)

### State of Wisconsin Summary of Recorded Revenues and Expenditures-All Other Funds-Statutory Basis (Including Interfund Transfers) For the Fiscal Year Ended June 30, 2024 (In Thousands)

Funds By Category	Undesignated Fun Balance as of June 30, 2023	d 	Revenues	 Expenditures	 Interfund Transfers	E	lesignated Fund Balance as of une 30, 2024
OTHER GOVERNMENTAL FUNDS							
Other Special Revenue	<b>•</b> • • •						
213 Heritage State Parks & Forests	\$ 1,2		105	\$ 241	\$ 0	\$	1,121
214 Unemployment Interest Payment		77	(77)	0	0		0
217 Waste Management	8,2		462	14	0		8,720
219 Investment and Local Impact		34	5	0	0		89
220 Election Administration	7,50		1,228	2,145	0		6,591
222 Industrial Building Contruction		0	0	0	0		0
224 Self-Insured Employer Liability	6		4,586	431	0		4,768
225 Medical Assistance Trust	320,86		73,726	508,288	296,206		182,511
226 Work Injury Benefits	40,99		8,969	4,913	0		45,047
227 Workers Compensation	1,39		15,624	15,775	0		1,240
228 Unemployment Program Integrity	31,4		8,682	(22)	0		40,161
229 Uninsured Employers	44,50		11,448	3,031	0		52,924
234 Hospital Assessment Fund	36,20		403,339	252,502	(168,615)		18,489
235 Utility Public Benefits	51,70		118,894	102,088	0		68,566
237 Critical Access Hospital Assessment	1,04		5,244	4,320	(1,094)		871
238 Mediation		39	191	188	0		92
239 Police and Fire Protection	(14,72	,	53,857	63,628	0		(24,498)
241 Working Lands		50	12	12	0		150
248 Economic Development		36	46,566	46,546	0		406
249 Read To Lead Development		28	2	0	0		30
250 State Capitol Restoration		)3	11	0	0		214
257 Agricultural Chemical Cleanup	2,59		115	1,563	0		1,148
258 Farms For The Future		0	0	0	0		0
259 Agrichemical Management	13,02		8,514	8,999	0		12,537
261 Agricultural Producer Security	13,17		2,357	1,998	0		13,538
264 Historical Legacy Trust		30	4	0	0		84
266 Historical Preservation Partnership Trust	95		4,512	4,968	0		494
268 Wireless 911		0	0	0	0		0
272 Petroleum Inspection	1,98	56	40,577	26,022	(14,480)		2,031
274 Environmental	60,70	)7	100,641	83,670	(15,000)		62,678
277 Dry Cleaner Environmental Responsibility	(6,22	25)	414	750	0		(6,561)
280 Information Technology Investment	(2,46	64)	25	0	0		(2,439)
281 Military Family Relief	68	31	36	27	0		690
285 Universal Service	31,31	19	49,781	56,703	0		24,397
286 Budget Stabilization	1,800,04	19	99,200	0	0		1,899,249
288 PFAS		0	0	0	125,000		125,000
289 Land Information	1,02	24	5,329	4,672	0		1,681
291 Permanent Endowment		0	98,250	41	(98,049)		160
723 Children's Trust		11	1	 0	 0		12
Total Other Special Revenue	2,449,10	06	1,162,630	1,193,513	123,968		2,542,191
Debt Service							
315 Bond Security and Redemption	2,6*	16	1,250,157	1,251,188	0		1,585

### State of Wisconsin Summary of Recorded Revenues and Expenditures-All Other Funds-Statutory Basis (Including Interfund Transfers) For the Fiscal Year Ended June 30, 2024 (In Thousands)

	Undesignated Fund Balance as of			Interfund	Undesignated Fund Balance as of
Funds By Category	June 30, 2023	Revenues	Expenditures	Transfers	June 30, 2024
Capital Projects					
490 State Building Trust	279,813	72,003	88,497	3,000	266,319
495 Capital Improvement	103,247	709,275	694,566	1,242,082	1,360,038
Total Capital Projects	383,060	781,278	783,063	1,245,082	1,626,357
Permanent					
743 Agriculture College	307	0	0	0	307
744 Common School Principal	1,367,935	66,569	0	0	1,434,504
745 Normal School	35,235	1,842	1,404	0	35,673
746 University	234	0	0	0	234
760 Historical Society Trust	23,644	4,588	807	0	27,425
763 Common School Income	38,046	68,781	65,000	0	41,827
767 Benevolent	16	1	0	0	17
875 University Trust Principal	252,171	2,184	0	0	254,355
876 University Trust Income	157,357	41,461	37,032	0	161,786
Total Permanent	1,874,945	185,426	104,243	0	1,956,128
TOTAL OTHER GOVERNMENTAL FUNDS	4,709,727	3,379,491	3,332,007	1,369,050	6,126,261
FIDUCIARY AND OTHER					
Pension (and Other Employee Benefit)					
262 Public Employe Trust	1,545,757	112,881	112,415	0	1,546,223
747 Core Retirement Investment Trust	115,604,545	16,058,944	9,303,957	0	122,359,532
751 Variable Retirement Investment	9,410,286	2,013,534	714,750	0	10,709,070
Total Pension (and Other Employee Benefit)	126,560,588	18,185,359	10,131,122	0	134,614,825
Private Purposes					
570 Tuition Trust	1,050	57	0	0	1,107
769 College Savings Program Trust	22,277	2,344	648	0	23,973
Total Private Purposes	23,327	2,401	648	0	25,080
Agency					
788 Support Collections Trust	22,299	872,613	873,541	0	21,370
Other (Business-type funds)					
521 Lottery	14,155	967,877	979,320	0	2,712
531 Local Govt Property Insurance	0	12	0	0	12
532 State Life Insurance	105,151	769	4,905	0	101,015
533 Injured Patients & Families Compensation	1,501,804	101,212	30,598	0	1,572,418
573 Environmental Improvement	246,856	257,258	257,415	0	246,699
582 Veterans Trust	806	18,386	19,504	0	(312)
583 Veterans Mortgage Loan Repayment	0	0	0	0	0
587 Transportation Infrastructure Loan	1,048	252	0	0	1,300
Total Other (Business-type funds)	1,869,820	1,345,766	1,291,742	0	1,923,844
TOTAL FIDUCIARY AND OTHER	128,476,034	20,406,139	12,297,053	0	136,585,120
TOTAL - ALL FUNDS	\$ 133,185,761	\$ 23,785,630	\$ 15,629,060	\$ 1,369,050	\$ 142,711,381
· · · ·			,	,,	

The accompanying notes are an integral part of this statement

### State of Wisconsin Comparative General Fund Statement of Assets, Liabilities and Fund Balance Fiscal Years Ended June 30, 2024, 2023, and 2022 (In Thousands)

	June 30, 2024	June 30, 2023	June 30, 2022
ASSETS			
Cash\$	6,660,895 \$	8,446,421 \$	7,453,027
Contingent Fund Advances	2,031	8,227	6,064
Investments	535,416	535,000	385,000
Accounts Receivable	2,265,377	2,014,319	1,725,291
Due from Other Funds	401,137	861,282	462,221
Inventory	0	0	0
Prepayments	10,012	10,172	1,986
Other Assets	0	0	172,378
TOTAL ASSETS	9,874,868	11,875,421	10,205,967
LIABILITIES			
Accounts Payable	983,624	530,064	880,714
Operating Notes Payable	0	0	0
Due to Other Funds	160,738	123,810	70,547
Tax and Other Deposits	147,400	98,009	110,748
Deferred Revenue	259,194	247,987	241,884
TOTAL LIABILITIES	1,550,956	999,870	1,303,893
FUND BALANCE			
Reserved Balances			
GPR Encumbrances	292,528	218,232	279,610
PR Encumbrances	1,215,406	2,233,317	2,021,127
Total Reserved Balances	1,507,934	2,451,549	2,300,737
Unreserved Designated Balances			
GPR Designation for Continuing Balances	455,422	81,660	677,779
Unreserved Balances			
GPR Unreserved Balance	4,622,291	7,073,240	4,298,919
PR Unreserved Balance	1,738,265	1,269,102	1,624,639
Total Unreserved Balances	6,360,556	8,342,342	5,923,558
TOTAL FUND BALANCE	8,323,912	10,875,551	8,902,074
TOTAL LIABILITIES AND FUND BALANCE\$	9,874,868	11,875,421 \$	10,205,967

The accompanying notes are an integral part of this statement

### Budget vs. Actual Expenditures All Funds Statutory Basis For the Fiscal Year Ended June 30, 2024 (In Thousands)

				Budget				Actual	
Function/Expenditure Description	Publi	shed Budget <sup>1</sup>	A	Budget djustments	F	inal Budget	Ex	penditures <sup>2</sup>	apses and Balances
Commerce		648,584	\$	111,326	\$	759,910	\$	665,550	\$ 94,360
Education		16,311,935		2,787,507		19,099,442		18,085,098	1,014,344
Environmental Resources		5,059,735		1,296,116		6,355,851		4,525,703	1,830,148
Human Relations and Resources		21,386,673		4,008,691		25,395,364		21,710,047	3,685,317
General Executive		1,990,804		948,326		2,939,130		2,082,800	856,330
Judicial		171,040		4,166		175,206		172,314	2,892
Legislative		93,901		74		93,975		91,104	2,871
General Appropriations		3,815,301		(5,424)		3,809,877		3,528,483	281,394
Total Chapter 20	\$	49,477,973	\$	9,150,782	\$	58,628,755	\$	50,861,099	\$ 7,767,656
Retirement Annuities						10,018,490		10,018,490	0
Support Collection Trust Payments						1,004,000		873,483	130,517
Insurance Premiums						52,197		52,197	0
Debt Service Payments						1,333,693		1,251,188	82,505
Capital Projects Expenditures						779,924		779,924	0
Lottery Prizes						613,882		593,098	20,784
Other Segregated Revenue						885,625		297,461	588,164
Program Revenue Appropriations						2,522,303		1,530,586	991,717
Clearing and Custody Accounts						267,727		(22,873)	290,600
Total Non Chapter 20 Expenditures					\$	17,477,841	\$	15,373,554	\$ 2,104,287
Total State Expenditures Excluding Tran	sfers				\$	76,106,596	\$	66,234,653	\$ 9,871,943

The accompanying notes are an integral part of this statement.

(1) The fund condition for fiscal year 2024 was approved by Legislative Joint Finance Committee June 6, 2024.

(2) Expenditures exclude non-budgetary transfers and expenses.

### **Notes To Fund Statements**

### Note A Statutory Basis of Accounting

The State of Wisconsin <u>Annual Fiscal Report</u> (AFR) is a report of financial results recognized on the statutory basis of accounting (also referred to as budgetary basis), for the fiscal year, against the state's budget as reflected in Chapter 20 of the Wisconsin Statutes. The report is not intended to display accounting information in accordance with Generally Accepted Accounting Principles (GAAP).

The State's <u>Annual Comprehensive Financial Report</u> (ACFR), which is prepared in accordance with GAAP, is issued under a separate cover at the end of the calendar year.

Except for specific exceptions, statutes generally require that revenues and expenditures be recognized in the fiscal year in which they are received or disbursed. The legislature may change the recognition of revenues and expenditures among fiscal years.

The state's centralized accounting records remain open until July 31 (August 15 for income, sales and use tax receipts) to permit the state departments to record revenues and expenditures applicable to the fiscal year ended June 30.

The July and August recording of prior fiscal years' revenues and expenditures results in accrued revenues and accounts payable in the statement of assets, liabilities, and fund balances. Included in the amounts presented on the statements are receivables and payables between funds which are presented as "due to" or "due from" other funds.

Encumbrances are treated as expenditures in the initial year. However, the recording of charges against encumbrances applicable to the prior year is limited by the available appropriation balances of that year. Expenditures reported in this report are equal to current year disbursements and encumbrance balances less the prior year encumbrance balances.

Life insurance premiums are paid one month in advance of the actual coverage month. The life insurance costs for the last month of the fiscal year are recorded as expenditures in the following fiscal year.

Health insurance premiums are paid in the actual coverage month.

Revenues and expenditures are recognized on a statutory basis with the exception of investments owned by the state retirement funds because these investments are adjusted to market and the resultant unrealized gains or losses are reflected in the accounts of those funds.

State statutes also provide that contributions to the state retirement funds received after August 1, which relate to earnings paid for services rendered in the previous fiscal year, may be recorded as revenues of the previous fiscal year.

In addition, state administrative policies require that revenues and expenditures be reported on a net basis; i.e., overcollections refunded are deducted from revenues, and overpayments collected are deducted from expenditures. Collections on loan principal and interest are recorded as receipts.

Certain unused appropriation balances are allowed to continue for use in future years, rather than lapse to the General Fund. In these cases the continuing balances are treated as reserves for General Purpose Revenue (GPR) or Program Revenue (PR). GPR consists of general taxes and miscellaneous revenues which are paid into the general fund and are then available for appropriation by the legislature. PR consists of funds also paid into the General Fund which are dedicated for specific purposes and are appropriated by the legislature as estimates through revolving accounts.

### Note B Fiscal Controls

The State Constitution provides that no money shall be paid out of the Treasury except as appropriated by law. The Secretary of Administration exercises detail allotment control over all agency appropriations and approval authority over all encumbrances. The Secretary of Administration is also responsible for the audit of expenditures.

The Department of Administration maintains separate accounts for all appropriations showing the amounts appropriated, the amounts allotted, the amounts encumbered, the amounts disbursed, and certain other data necessary to the financial management and control of all state accounts. The department also maintains the general ledgers of the funds of the state including the General Fund.

### Note C Classification of Funds

Funds are generally classified in accordance with classification criteria prescribed by governmental accounting standards.

However, certain activities of a proprietary and fiduciary nature are combined within the Governmental and Trust, Agency, and Other Funds. In addition, the activities of the State Building Trust Fund, included within the Capital Projects classification, consist of capital projects as well as projects for the maintenance and repair of state facilities.

### Note D Extraordinary Transfers and Transactions Affecting Fund Balance

### Compensation Reserve

In fiscal year 2024, Chapter 20 included a compensation reserve for employee salary and fringe benefit increases. The total amount reserved (appropriated) was \$311,180,900 and the amount allotted was \$265,731,501 leaving a lapse amount of \$45,449,399.

### Note E Published Budget

The published budget amounts used in Exhibit A-1 are based on the fund condition statement for the appropriation summaries in the Chapter 20 Wisconsin Statutes, approved in the meeting of the Legislative Joint Finance Committee held on June 6, 2024.

The adjustments column reflects legislation passed subsequent to the budget act, statutorily required appropriation adjustments to sum-sufficient and biennial appropriations, and appropriation changes enacted under the statutory authority of the Legislative Joint Finance Committee or by statutory authority under program supplements.

The State of Wisconsin utilizes a budgetary procedure within the General Fund which treats most federal grant revenues, licenses and fees, and revenues for proprietary activities as dedicated for the activities to which they relate. As such, variable budgeting techniques are used and the official state budget includes them only as estimates. These accounts, referred to as Program Revenue (PR) Appropriations, are not included in Exhibit A-1. Only those appropriations made from nondedicated General Purpose Revenues (GPR) are included.

### Note F Total Departmental Revenue

For budget comparison purposes, interfund transfers are added to other revenues to arrive at total departmental revenues. Exhibit A-1 displays departmental revenues of \$707.5 million and net transfers in of \$152.4 million. The fund condition captured these funds more generically as revenue. In order to properly compare actual revenues to budgeted revenues, actual revenues and transfers should be added together in order to compare against the departmental revenues in the fund condition statement, totaling \$859.9 million.

# Note G Projected-to-Actual General Fund Condition

The variance between the published budgeted ending balance and actual undesignated balance at the end of fiscal year 2024 is explained as follows: (thousands)

	(tilousalius)
ENDING FUND BALANCE	
(UNDESIGNATED) PER FUND	
CONDITION STATEMENT	\$ 3,801,020
OPENING BALANCE ADJUSTMENTS	* - ) )
Prior year designation for continuing	
balances	81,660
Total opening balance adjustments	81,660
REVENUE ADJUSTMENTS	01,000
	275 ((5
Taxes received above estimate	275,665
Departmental revenues less than	
estimate	(89,368)
Total revenue above estimate	186,297
APPROPRIATION ADJUSTMENTS	
Sum Sufficient Changes	
Reestimates	(68,735)
Biennial Adjustments	(4,800)
Budget brought forward from previous	
year	(81,660)
<i>y</i>	(01,000)
Budget carried to next year for	
continuing appropriations	455,422
Total Appropriation Adjustments	300,227
11 1 5	
LAPSES MORE THAN BUDGETED	556,096
INTERFUND TRANSFERS	152,413
DESIGNATION FOR CONTINUING	
BALANCES	(455,422)
UNDESIGNATED FUND BALANCE	\$ 4.622.291
STEEDSTOTTED TOTED DITENTION	÷ <u>1,022,271</u>

### Note H General Fund Cash Flow

Due to the timing of receipts and disbursements, the General Fund experiences lower cash balances during the first half of each fiscal year. In some years, the State has issued Operating Notes to mitigate this imbalance. However, an Operating Note was not required for fiscal year 2024

### Note I Negative Transportation Fund Balances

The negative ending fund balance in the Transportation Fund, as displayed in Exhibit A-2, represents commitments (encumbrances) recorded as expenditures in the current year which will be funded by the Federal, state, and/or local governments in the future.

### Note J Sum Sufficient Increases

Exhibit B-2 shows both lapsing amounts and adjustments to sum sufficient appropriations. In order to correctly show the lapsing amounts the increase column includes supplements. These supplements need to be removed to calculate the Actual Sum Sufficient Increases.

	(thousands)
Exhibit B-2 Sum Sufficient Increases	\$ 68,735
Less: Supplements (included in total above)	0
Actual Sum Sufficient Increases	\$ 68,735

### Note K General Fund Transfer to Budget Stabilization Fund

The General Fund Transfer pursuant to 20.875(1)(a), Wis. Stats., is displayed as an expenditure in Exhibit B-2.

The General Fund Transfer pursuant to 20.875(1)(a), Wis. Stats., is displayed as a transfer on the Comparative Condition of the General Fund, Expenditure Highlights, Exhibit A-1, and Exhibit A-2 in order to be consistent with the presentation of the Legislative Fiscal Bureau's fund condition statement.

However, a General Fund Transfer to the Budget Stabilization Fund was not required in fiscal year 2024 pursuant to 16.518(3)(b), Wis. Stats.

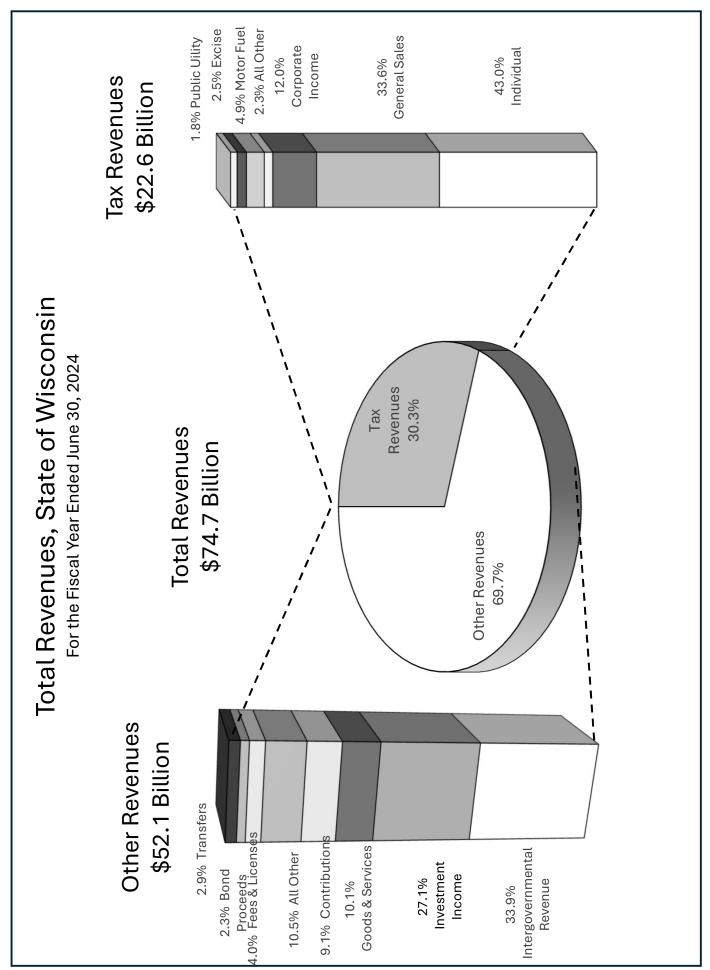
### Note L General Fund Transfer to Building Program (Capital Improvement Fund)

The General Fund Transfer to Capital Improvement Fund of \$423,273,000, pursuant to 2023 Wis. Act 102, indicates that this transfer is to occur in the 2023-25 fiscal biennium to fund the projects enumerated. Therefore, the transfer did not occur in fiscal year 2024 and shows as a variance in the Comparative Condition of the General Fund and Exhibit A-1. The transfer will occur in fiscal year 2025.

• •

Supplemental Data

[This page intentionally left blank.]



For more detail on revenues, see Exhibit A-2

### Exhibit B-1

### State of Wisconsin Analysis of Revenues-All Funds Fiscal Years Ended June 30, 2024, 2023, and 2022

	(In Thousands)		
	June 30, 2024	June 30, 2023	June 30, 2022
TAX REVENUES			
General Purpose Revenue			
Income Taxes			
Individual	\$ 9,717,592 \$	9,414,724 \$	9,214,407
Corporation	2,702,069	2,748,521	2,960,022
Total Income Taxes	12,419,661	12,163,245	12,174,429
Sales and Excise Taxes			
General Sales and Use	7,587,476	7,456,088	6,978,336
Cigarette	402,705	444,735	482,440
Other Tobacco Products	85,670	88,333	94,383
Vapor Products	7,105	7,062	4,126
Liquor and Wine	68,274	69,379	64,898
Malt Beverage (Beer)	8,033	8,262	8,870
Total Sales and Excise Taxes		8,073,859	7,633,053
Public Utility Taxes			
Private Light, Heat and Power	273,563	282,128	248,803
Municipal Light, Heat and Power		3,237	2,969
Telephone		50,067	68,200
Pipeline		46,543	44,838
Electric Cooperative		14,925	14,013
Municipal Electric		3,697	4,084
Conservation and Regulation		603	649
Other		0	41
Total Public Utility Taxes		401,200	383,597
Inheritance and Estate Taxes		,	
Inheritance and Estate	8	42	3
Total Inheritance and Estate Taxes		42	3
Miscellaneous Taxes	· ·		•
Insurance Companies (Premiums)	242,578	223,119	221,800
Real Estate Transfer Fee		98,757	121,382
Lawsuits (Courts)		13,738	14,132
Other		37	29
Total Miscellaneous Taxes		335,651	357,343
TOTAL GPR TAX REVENUES		20,973,997	20,548,425
Program Tax Revenues	21,020,000	20,010,001	20,040,420
Fire Dues	32,786	28,796	25,375
Pari-mutuel Taxes	0	20,790	23,373
County Expo Tax Administration		1,135	982
Baseball Park Administration Fee			
Daseudii Mark Auministration Fee	0	0	0

### Exhibit B-1

### State of Wisconsin Analysis of Revenues-All Funds Fiscal Years Ended June 30, 2024, 2023, and 2022 (In Thousands)

(In	Thousands)		
	June 30, 2024	June 30, 2023	June 30, 2022
Program Tax Revenues, Cont.			
Business Trust Regulation Fee\$	2,285 \$	2,415 \$	2,405
Other	942	886	1,051
TOTAL PROGRAM TAX REVENUES	37,241	33,232	29,813
TOTAL-GENERAL FUND TAX REVENUES	21,366,800	21,007,229	20,578,238
Type of Revenues			
Transportation Fund			
Motor Fuel Tax	1,098,767	1,102,013	1,111,070
Air-Carrier Tax	4,731	4,854	3,517
Railroad Tax	35,037	38,189	33,030
Aviation Fuel Tax	1,459	1,509	1,555
Other Taxes	12,716	12,034	11,239
Conservation Fund			
2/10 Mill Forestry Mill Tax	(16)	(14)	(20)
Forest Crop Taxes	639	67	1,232
Motor Fuel Tax	0	0	0
Dry Cleaner Fund	385	551	369
Mediation Fund	1	1	1
Petroleum Inspection Tax	39,428	37,801	39,972
Historical Preservation Partnership Trust	0	0	0
Economic Development Fund			
Temporary Service Charges	46,210	45,664	38,706
TOTAL STATE TAX REVENUES	22,606,156	22,249,898	21,818,909
Intergovernmental Revenue	17,686,703	18,818,973	19,817,036
Licenses and Permits	2,090,253	2,077,310	2,030,047
Charges for Goods and Services	5,275,329	5,152,117	4,811,538
Contributions	4,762,868	4,244,642	4,094,824
Interest and Investment Income	14,145,135	9,935,836	(10,657,868)
Gifts and Donations	1,033,825	880,895	739,948
Proceeds from Sale of Bonds	1,176,007	1,530,173	614,288
Other Revenues	3,727,532	3,551,341	3,311,214
Other Transactions	722,452	1,006,882	1,806,159
TOTAL DEPARTMENTAL REVENUES	50,620,104	47,198,169	26,567,186
TRANSFERS	1,498,682	1,349,929	1,509,280
TOTAL REVENUES	74,724,942 \$	70,797,996 \$	49,895,375

The accompanying notes are an integral part of this statement

### Exhibit B-2

### General Fund Sum Sufficient Appropriations For the Fiscal Year Ended June 30, 2024 (In Thousands)

Agency	Appr			Chapter 20	Increases	Expenditures	Lapse
State Opera	tions						
4500	50200	5B	Reinsurance plan; state subsidy	21,734	0	21,734	
9200	10100	1A	Operations And Programs	0	0	0	
5500	31800	3F	Interstate Compact On Educational Opportunity For Military Children	1	0	1	
7000	11600	1FE	Endangered Resources General Fund	500	0	500	
7000	91300	9JB	Off-Highway Motorcycle Administration	0	0	0	
1000	10400	1C	Reimbursement Claims Of Counties Containing State Prisons	167	0	167	
1000	30800	3C	Reimbursement Claims Of Counties Containing Juvenile Correctional Facilities	95	0	88	
6500	10300	1C	Public Emergencies	250	159	409	
16500	30200	3AM	Worker's Compensation For Local Unit Of Government Volunteers	30	0	27	
50500	10400	1D 4D	Special Counsel	3,985	250	4,225 0	
50500 50500	40500 80100	4D 8AM	Claims Awards Interest On Racing And Bingo Moneys	0	0	0	
51100	10300	1BE	Investigations	0	0	0	
52500	10100	1A	General Program Operations	4,016	552	4,563	
52500	10200	1B	Contingent Fund	20	0	20	
52500	10300	1C	Membership In National Associations	141	0	141	
52500	10500	1A	Transition Team	0	0	0	
2500	20100	2A	General Program Operations	353	46	399	
2500	10100	1A	Circuit Courts	92,848	0	92,206	6
6000	10100	1A	General Program Operations - Appeals	12,680	152	12,775	
8000	10100	1A	General Program Operations - Supreme Court	6,531	0	6,159	3
6500	10100	1A	General Program OperationsAssembly	32,033	0	32,022	
6500	10300	1B	General Program OperationsSenate	24,926	0	24,921	
6500	10400	1D	Legislative Documents	3,919	0	3,859	
6500	30800	3FA	Membership In National Associations	303	0	303	
33500	30300	3EF	Transfer To Conservation Fund; Forestry	142,998	0	142,998	
5500	10800	1BM	Payment Of Canceled Drafts	4,700	0	3,792	9
5500	11300	1F	Payment Of Fees To Financial Institutions	0	0	0	
5500	40100	4A	Interest On Overpayment Of Taxes	1,000	0	498	5
5500	40500	4E	Transfer To Conservation Fund; Land Acquisition Reimbursement	0	0	0	_
5500	41300	4CM	Illinois Income Tax Reciprocity	134,327	0	133,509	8
5500	11100	1DM	Interest Reimbursements To Federal Government	0	9	9	
5500	40600	4FR	Transfer To Transportation Fund; Disaster Damage Aids	0	0	0	
5500	48500	4BV	General Fund Supplement to Veterans Trust Fund	15,855	0	15,855	
15500	48600	4EM	Transfer To The Conservation Fund; Off-Highway Motorcycle Fees	112	0	112	
37500	10100	1A	General Fund Transfer (2)	0	0	0	
Aids and Lo		-	rations	503,524	1,168	501,292	3,4
1500		-	rations Animal Disease Indemnities Minnesota-Wisconsin Student Reciprocity Agreement	503,5240 0	1,168 651 18,591	501,292 651 18,591	3,4
Aids and Lo 11500 23500 23500	ocal Assist 20200	ance 2B	Animal Disease Indemnities	0	651	651	3,4
1500 23500	ocal Assist 20200 10400	<u>ance</u> 2B 1E	Animal Disease Indemnities Minnesota-Wisconsin Student Reciprocity Agreement	0	651 18,591	651 18,591	3,4
1500 23500 23500	ocal Assist 20200 10400 10800	ance 2B 1E 1FM	Animal Disease Indemnities Minnesota-Wisconsin Student Reciprocity Agreement Wisconsin Covenant Scholars Grants	0 0 0	651 18,591 0	651 18,591 0	
1500 23500 23500 23500 23500	20200 20200 10400 10800 10900 11900 21800	ance 2B 1E 1FM 1FY	Animal Disease Indemnities Minnesota-Wisconsin Student Reciprocity Agreement Wisconsin Covenant Scholars Grants Academic Excellence Higher Education Scholarships	0 0 3,022	651 18,591 0 0	651 18,591 0 2,873	1
1500 23500 23500 23500 23500 23500 25500	ocal Assist 20200 10400 10800 10900 11900	ance 2B 1E 1FM 1FY 1FY	Animal Disease Indemnities Minnesota-Wisconsin Student Reciprocity Agreement Wisconsin Covenant Scholars Grants Academic Excellence Higher Education Scholarships Technical Excellence Higher Education Scholarships	0 0 3,022 1,100	651 18,591 0 0 0	651 18,591 0 2,873 851	1 2 1,5
1500 23500 23500 23500 23500 25500 25500 25500	20200 10400 10800 10900 11900 21800 22400 23500	ance 2B 1E 1FM 1FY 1FW 2FM	Animal Disease Indemnities Minnesota-Wisconsin Student Reciprocity Agreement Wisconsin Covenant Scholars Grants Academic Excellence Higher Education Scholarships Technical Excellence Higher Education Scholarships Charter Schools	0 0 3,022 1,100 107,234 237,090 298,708	651 18,591 0 0 0 0 0 0 0	651 18,591 0 2,873 851 105,675 234,706 294,841	1 2 1,5 2,3 3,8
1500 23500 23500 23500 23500 25500 25500 25500 25500	Ocal Assist   20200   10400   10800   10900   11900   21800   22400   23500   25000	ance 2B 1E 1FM 1FY 1FW 2FM 2FR 2FR 2FU 2AZ	Animal Disease Indemnities Minnesota-Wisconsin Student Reciprocity Agreement Wisconsin Covenant Scholars Grants Academic Excellence Higher Education Scholarships Technical Excellence Higher Education Scholarships Charter Schools Parental Choice Program For Eligible School Districts And Other School Districts Milwaukee Parental Choice Program Special Needs Scholarship Program	0 0 3,022 1,100 107,234 237,090 298,708 38,933	651 18,591 0 0 0 0 0 0 0 0	651 18,591 0 2,873 851 105,675 234,706 294,841 38,558	1 2 1,5 2,3 3,8 3
1500 23500 23500 23500 25500 25500 25500 25500 25500	20200 10400 10800 10900 11900 21800 22400 23500 25000 27900	ance 2B 1E 1FM 1FY 2FM 2FM 2FR 2FU 2AZ 2AQ	Animal Disease Indemnities Minnesota-Wisconsin Student Reciprocity Agreement Wisconsin Covenant Scholars Grants Academic Excellence Higher Education Scholarships Technical Excellence Higher Education Scholarships Charter Schools Parental Choice Program For Eligible School Districts And Other School Districts Milwaukee Parental Choice Program Special Needs Scholarship Program Per Pupil Aid	0 0 3,022 1,100 107,234 237,090 298,708 38,933 589,975	651 18,591 0 0 0 0 0 0 0 0 0 0 0	651 18,591 0 2,873 851 105,675 234,706 294,841 38,558 589,955	1 2 1,5 2,3 3,8
1500 23500 23500 23500 25500 25500 25500 25500 25500 25500 25500 25500	20200 10400 10800 10900 11900 21800 22400 23500 25000 27900 28200	ance 2B 1E 1FM 1FY 2FM 2FR 2FR 2FU 2AZ 2AQ 2FQ	Animal Disease Indemnities Minnesota-Wisconsin Student Reciprocity Agreement Wisconsin Covenant Scholars Grants Academic Excellence Higher Education Scholarships Technical Excellence Higher Education Scholarships Charter Schools Parental Choice Program For Eligible School Districts And Other School Districts Milwaukee Parental Choice Program Special Needs Scholarship Program Per Pupil Aid Charter Schools; Office Of Educational Opportunity Recovery Charter Schools	0 0 3,022 1,100 107,234 237,090 298,708 38,933 589,975 0	651 18,591 0 0 0 0 0 0 0 0 0 0 0 0 0	651 18,591 0 2,873 851 105,675 234,706 294,841 38,558 589,955 0	1 2 1,5 2,3 3,8 3
1500 33500 33500 33500 35500 55500 55500 55500 55500 55500 55500	20200 10400 10800 10900 11900 21800 22400 23500 25000 25000 27900 28200 28900	ance 2B 1E 1FM 1FY 2FM 2FM 2FR 2FU 2AZ 2AQ 2FQ 2FP	Animal Disease Indemnities Minnesota-Wisconsin Student Reciprocity Agreement Wisconsin Covenant Scholars Grants Academic Excellence Higher Education Scholarships Technical Excellence Higher Education Scholarships Charter Schools Parental Choice Program For Eligible School Districts And Other School Districts Milwaukee Parental Choice Program Special Needs Scholarship Program Per Pupil Aid Charter Schools, Office Of Educational Opportunity Recovery Charter Schools Charter Schools, Office Of Educational Opportunity	0 0 3,022 1,100 107,234 237,090 298,708 38,933 589,975 0 21,598	651 18,591 0 0 0 0 0 0 0 0 0 0 0 1,225	651 18,591 0 2,873 851 105,675 234,706 294,841 38,558 589,955 0 22,823	1 2 1,5 2,3 3,8 3
1500 33500 33500 35500 35500 35500 35500 35500 35500 35500 35500 35500	20200 10400 10800 10900 11900 21800 22400 23500 25000 25000 25000 28200 28200 28900 30600	ance 2B 1E 1FM 1FY 2FM 2FR 2FU 2AZ 2AQ 2FQ 2FP 3C	Animal Disease Indemnities Minnesola-Wisconsin Student Reciprocity Agreement Wisconsin Covenant Scholars Grants Academic Excellence Higher Education Scholarships Technical Excellence Higher Education Scholarships Charter Schools Parental Choice Program For Eligible School Districts And Other School Districts Milwaukee Parental Choice Program Special Needs Scholarship Program Per Pupi Aid Charter Schools; Office Of Educational Opportunity Recovery Charter Schools Charter Schools, Office Of Educational Opportunity Grants For National Teacher Certification Or Master Educator Licensure	0 0 3,022 1,100 107,234 237,090 298,708 38,933 589,975 0 21,598 2,727	651 18,591 0 0 0 0 0 0 0 0 0 0 0 0 1,225 100	651 18,591 0 2,873 851 105,675 234,706 294,841 38,558 589,955 0 222,823 2,711	1 2 1,5 2,3 3,8 3
1500 33500 33500 35500 35500 35500 35500 35500 35500 35500 35500 35500 35500	Deal Assist   20200   10400   10800   10900   21800   22400   23500   25000   27900   28200   28900   30600   16200	ance 2B 1E 1FM 1FY 2FM 2FR 2FU 2AZ 2FQ 2FQ 2FP 3C 1DP	Animal Disease Indemnities Minnesota-Wisconsin Student Reciprocity Agreement Wisconsin Covenant Scholars Grants Academic Excellence Higher Education Scholarships Technical Excellence Higher Education Scholarships Charter Schools Parental Choice Program For Eligible School Districts And Other School Districts Milwaukee Parental Choice Program Special Needs Scholarship Program Per Pupil Aid Charter Schools, Office Of Educational Opportunity Becovery Charter Schools Charter Schools, Office Of Educational Opportunity Grants For National Teacher Certification Or Master Educator Licensure Property Tax Relief Aid	0 0 3,022 1,100 107,234 237,090 298,708 38,933 589,975 0 21,598 2,727 449,000	651 18,591 0 0 0 0 0 0 0 0 0 1,225 100 0 0	651 18,591 0 2,873 851 105,675 234,706 294,841 38,558 589,955 0 22,823 2,711 449,000	1 2 1,5 2,3 3,8 3
1500 3500 3500 3500 5500 5500 5500 5500	Assist   20200   10400   10800   10900   21800   22400   23500   25000   28200   30600   16200   50300	ance 2B 1E 1FM 1FY 2FM 2FM 2FM 2FQ 2FQ 2FQ 2FQ 3C 1DP 5DA	Animal Disease Indemnities Minnesota-Wisconsin Student Reciprocity Agreement Wisconsin Covenant Scholars Grants Academic Excellence Higher Education Scholarships Technical Excellence Higher Education Scholarships Charter Schools Parental Choice Program For Eligible School Districts And Other School Districts Milwaukee Parental Choice Program Special Needs Scholarship Program Per Pupil Aid Charter Schools, Office Of Educational Opportunity Charter Schools, Office Of Educational Opportunity Grants For National Teacher Certification Or Master Educator Licensure Property Tax Relief Aid Aids In Lieu Of Taxes - General Fund	0 0 3,022 1,100 107,234 237,090 298,708 38,933 589,975 0 21,598 2,727 449,000 9,872	651 18,591 0 0 0 0 0 0 0 0 0 0 0 0 0 0 0 0 0 0 0	651 18,591 0 2,873 851 105,675 234,706 294,841 38,558 589,955 0 22,823 2,711 449,000 9,872	1 2 1,5 2,3 3,8 3 3
1500 3500 3500 3500 5500 5500 5500 5500	Deal Assist   20200   10400   10800   10900   21800   22400   23500   25000   28000   28000   28000   28000   28000   28000   28000   28000   30600   16200   50300   31700	ance 2B 1E 1FM 1FY 2FM 2FW 2FW 2FW 2AZ 2FQ 2FQ 2FQ 2FQ 2FQ 3C 1DP 5DA 3FM	Animal Disease Indemnities Minnesota-Wisconsin Student Reciprocity Agreement Wisconsin Covenant Scholars Grants Academic Excellence Higher Education Scholarships Technical Excellence Higher Education Scholarships Charter Schools Parental Choice Program For Eligible School Districts And Other School Districts Milwaukee Parental Choice Program Special Needs Scholarship Program Special Needs Scholarship Program Per Pupil Aid Charter Schools; Office Of Educational Opportunity Recovery Charter Schools Charter Schools; Office Of Educational Opportunity Grants For National Teacher Certification Or Master Educator Licensure Property Tax Relief Aid Aids In Lieu Of Taxes - General Fund Secured Residential Care Centers For Children And Youth	0 0 3,022 1,100 107,234 237,090 298,708 38,933 589,975 0 21,598 2,727 449,000 9,872 116	651 18,591 0 0 0 0 0 0 0 0 0 0 0 0 0 0 0 0 0 0 0	651 18,591 0 2,873 851 105,675 234,706 294,841 38,558 589,955 0 22,823 2,711 449,000 9,872 31	1 2 1,5 2,3 3,8 3
1500 3500 3500 5500 5500 5500 5500 5500	Acal Assist   20200   10400   10800   10900   21800   2400   23500   25000   28200   28900   30600   16200   31700   10500	ance 2B 1E 1FM 1FY 2FM 2FM 2FW 2FW 2AZ 2FQ 2FQ 2FQ 2FQ 2FQ 2FP 3C 1DP 5DA 3FM 1C	Animal Disease Indemnities Minnesota-Wisconsin Student Reciprocity Agreement Wisconsin Covenant Scholars Grants Academic Excellence Higher Education Scholarships Technical Excellence Higher Education Scholarships Charter Schools Parental Choice Program For Eligible School Districts And Other School Districts Milwaukee Parental Choice Program Special Needs Scholarship Program Per Pupi Aid Charter Schools; Office Of Educational Opportunity Recovery Charter Schools Charter Schools, Office Of Educational Opportunity Grants For National Teacher Certification Or Master Educator Licensure Property Tax Relief Aid Aids In Lieu Of Taxes - General Fund Secured Residential Care Centers For Children And Youth Public Health Emergency Quarantine Costs	0 0 3,022 1,100 107,234 237,090 298,708 38,933 589,975 0 21,598 2,727 449,000 9,872 116 0	651 18,591 0 0 0 0 0 0 0 0 0 0 0 0 0 1,225 100 0 0 0 0 0 0 0 0 0	651 18,591 0 2,873 851 105,675 234,706 294,841 38,558 589,955 0 22,823 2,711 449,000 9,872 31 0	1 2 1,5 2,3 3,8 3 3
1500 3500 3500 5500 5500 5500 5500 5500	Assist   20200   10400   10800   11900   21800   22400   23500   25000   28200   28200   28900   30600   16200   50300   31700   10500   17500	ance 2B 1E 1FM 1FY 1FW 2FM 2FM 2FM 2FW 2FQ 2FQ 2FQ 2FQ 3C 1DP 5DA 3FM 1C 1BN	Animal Disease Indemnities Minnesola-Wisconsin Student Reciprocity Agreement Wisconsin Covenant Scholars Grants Academic Excellence Higher Education Scholarships Technical Excellence Higher Education Scholarships Charter Schools Parental Choice Program For Eligible School Districts And Other School Districts Milwaukee Parental Choice Program Special Needs Scholarship Program Per Pupi Aid Charter Schools, Office Of Educational Opportunity Recovery Charter Schools Charter Schools, Office Of Educational Opportunity Grants For National Teacher Certification Or Master Educator Licensure Property Tax Relief Aid Aids In Lieu Of Taxes - General Fund Secured Residential Care Centers For Children And Youth Public Health Emergency Quarantine Costs Workplace Wellness Program Grants	0 0 3,022 1,100 107,234 237,090 298,708 38,933 589,975 0 21,598 2,727 449,000 9,872 116 0 0	651 18,591 0 0 0 0 0 0 0 0 0 0 0 1,225 100 0 0 0 0 0 0 0 0 0 0 0 0 0 0 0 0 0	651 18,591 0 2,873 851 105,675 234,706 294,841 38,558 589,955 0 22,823 2,711 449,000 9,872 31 0 0	1 2 1,5 2,3 3,8 3 3
1500 3500 3500 3500 5500 5500 5500 5500 5500 5500 5500 5500 5500 5500 5500 5500 1000 3500	Scal Assist   20200   10400   10900   11900   21800   22400   23500   25000   27900   28800   30600   16200   50300   31700   10500   40300	ance 2B 1E 1FM 1FY 2FM 2FM 2FM 2FM 2FW 2FQ 2FQ 2FQ 2FQ 3C 1DP 5DA 3FM 1C 1BN 4ED	Animal Disease Indemnities Minnesota-Wisconsin Student Reciprocity Agreement Wisconsin Covenant Scholars Grants Academic Excellence Higher Education Scholarships Technical Excellence Higher Education Scholarships Charter Schools Parental Choice Program For Eligible School Districts And Other School Districts Milwaukee Parental Choice Program Special Needs Scholarship Program Per Pupi Aid Charter Schools, Office Of Educational Opportunity Recovery Charter Schools Charter Schools, Office Of Educational Opportunity Grants For National Teacher Certification Or Master Educator Licensure Property Tax Relief Aid Aids In Lieu Of Taxes - General Fund Secured Residential Care Centers For Children And Youth Public Health Emergency Quarantine Costs Workplace Wellness Program Grants State Supplement To Federal Supplemental Security Income Program	0 0 3,022 1,100 107,234 237,090 298,708 38,933 589,975 0 21,588 2,727 449,000 9,872 116 0 0 0 160,398	651 18,591 0 0 0 0 0 0 0 0 0 0 1,225 100 0 0 0 0 0 0 0 0 0 0 0 0 0 0 0 0 0	651 18,591 0 2,873 851 105,675 234,706 294,841 38,558 589,955 0 22,823 2,711 449,000 9,872 31 0 0 0 160,398	1 2 1,5 2,3 3,8 3 1
1500 3500 3500 3500 5500 5500 5500 5500 5500 5500 5500 5500 5500 9200 7000 1000 3500 3500 3500 3500	Scal Assist   20200   10400   10800   10900   11900   22400   23500   25000   27900   28200   30600   16200   50300   31700   10500   17500   57400	ance 2B 1E 1FM 1FY 2FM 2FM 2FW 2FQ 2AQ 2FQ 2FQ 2FQ 3C 1DP 5DA 3FM 1C 1BN 4ED 5DA	Animal Disease Indemnities Minnesota-Wisconsin Student Reciprocity Agreement Wisconsin Covenant Scholars Grants Academic Excellence Higher Education Scholarships Technical Excellence Higher Education Scholarships Charter Schools Parental Choice Program For Eligible School Districts And Other School Districts Milwaukee Parental Choice Program Special Needs Scholarship Program Per Pupil Aid Charter Schools; Office Of Educational Opportunity Recovery Charter Schools Charter Schools, Office Of Educational Opportunity Grants For National Teacher Certification Or Master Educator Licensure Property Tax Relief Aid Aids In Lieu Of Taxes - General Fund Secured Residential Care Centers For Children And Youth Public Health Emergency Quarantine Costs Workplace Wellness Program Grants State Supplement To Federal Supplemental Security Income Program Reimbursements To Local Units Of Government	0 0 3,022 1,100 107,234 237,090 298,708 38,933 589,975 0 21,598 2,727 449,000 9,872 116 0 0 160,398 1,000	651 18,591 0 0 0 0 0 0 0 0 1,225 100 0 0 0 0 0 0 0 0 0 0 0 0 0 0 0 0 0	651 18,591 0 2,873 851 105,675 234,706 294,841 38,558 589,955 0 22,823 2,711 449,000 9,872 31 0 0 160,398 756	1 1,5 2,9,3 3,8 3 3 1
1500 3500 3500 3500 5500 5500 5500 5500	Scal Assist   20200   10400   10800   10900   21800   22400   23500   25000   27900   28200   30600   16200   50300   31700   10500   17500   40300   57400   10200	ance 2B 1E 1FM 1FY 2FM 2FM 2FW 2FW 2AQ 2FQ 2FQ 2FQ 3C 1DP 5DA 3FM 1C 1BN 4ED 5DA 1AA	Animal Disease Indemnities Minnesota-Wisconsin Student Reciprocity Agreement Wisconsin Covenant Scholars Grants Academic Excellence Higher Education Scholarships Technical Excellence Higher Education Scholarships Charter Schools Parental Choice Program For Eligible School Districts And Other School Districts Milwaukee Parental Choice Program Special Needs Scholarship Program Special Needs Scholarship Program Per Pupil Aid Charter Schools, Office Of Educational Opportunity Recovery Charter Schools Charter Schools, Office Of Educational Opportunity Grants For National Teacher Certification Or Master Educator Licensure Properly Tax Relief Aid Aids In Lieu Of Taxes - General Fund Secured Residential Care Centers For Children And Youth Public Health Emergency Quarantine Costs Workplace Wellness Program Grants State Supplement To Federal Supplemental Security Income Program Reimbursements To Local Units Of Government Special Death Benefit	0 0 3,022 1,100 107,234 237,090 298,708 38,933 589,975 0 21,598 2,727 449,000 9,872 116 0 0 160,398 1,000 300	651 18,591 0 0 0 0 0 0 0 0 0 0 0 0 0 0 0 0 0 0 0	651 18,591 0 2,873 851 105,675 234,706 294,841 38,558 589,955 0 22,823 2,711 449,000 9,872 31 0 0 160,398 756 0	1 1,5 2,9,3 3,8 3 3 1
1500 3500 3500 3500 5500 5500 5500 5500	Scal Assist   20200   10400   10800   10900   11900   21800   22400   23500   25000   28000   30600   16200   50300   31700   10500   17500   40300   57400   10200   11300	ance 2B 1E 1FM 1FY 2FM 2FR 2FR 2FR 2FR 2FR 2FR 2FR 2FR 2FR 2FR	Animal Disease Indemnities Minnesota-Wisconsin Student Reciprocity Agreement Wisconsin Covenant Scholars Grants Academic Excellence Higher Education Scholarships Technical Excellence Higher Education Scholarships Charter Schools Parental Choice Program For Eligible School Districts And Other School Districts Milwaukee Parental Choice Program Special Needs Scholarship Program Per Pupil Aid Charter Schools; Office Of Educational Opportunity Recovery Charter Schools Charter Schools; Office Of Educational Opportunity Grants For National Teacher Certification Or Master Educator Licensure Property Tax Relief Aid Aids In Lieu Of Taxes - General Fund Secured Residential Care Centers For Children And Youth Public Health Emergency Quarantine Costs Workplace Wellness Program Grants State Supplement To Federal Supplemental Security Income Program Reimbursements To Local Units Of Government Special Death Benefit Career and Technical Education Completion Awards	0 0 3,022 1,100 107,234 237,090 298,708 38,933 589,975 0 21,598 2,727 449,000 9,872 116 0 0 160,398 1,000 300 80	651 18,591 0 0 0 0 0 0 0 0 0 0 0 0 0 0 0 0 0 0 0	651 18,591 0 2,873 851 105,675 234,706 294,841 38,558 589,955 0 22,823 2,711 449,000 9,872 31 0 0 160,398 756 0 131	1 1,5 2,2 3,6 3,6 3,7 1
1500 3500 3500 3500 5500 5500 5500 5500 5500 5500 5500 5500 5500 5500 5500 5500 3500 3500 3500 3500 3500 3500 3500 5500	Scal Assist   20200   10400   10900   11900   22400   23500   25000   25000   28200   28200   30600   16200   50300   31700   10500   17500   40300   57400   10200   21300   20200	ance 28 1E 1FM 1FY 2FM 2FM 2FM 2FW 2FQ 2FQ 2FQ 2FQ 3C 1DP 5DA 3FM 1C 1BN 4ED 5DA 1AA 1C 2AM	Animal Disease Indemnities Minnesola-Wisconsin Student Reciprocity Agreement Wisconsin Covenant Scholars Grants Academic Excellence Higher Education Scholarships Technical Excellence Higher Education Scholarships Charter Schools Parental Choice Program For Eligible School Districts And Other School Districts Milwaukee Parental Choice Program Special Needs Scholarship Program Per Pupi Aid Charter Schools, Office Of Educational Opportunity Recovery Charter Schools Charter Schools, Office Of Educational Opportunity Grants For National Teacher Certification Or Master Educator Licensure Property Tax Relief Aid Aids In Lieu Of Taxes - General Fund Secured Residential Care Centers For Children And Youth Public Health Emergency Quarantine Costs Workplace Wellness Program Grants State Supplement To Federal Supplemental Security Income Program Reimbursements To Local Units Of Government Special Death Benefit Career and Technical Education Completion Awards Officer Training Reimbursement	0 0 3,022 1,100 107,234 237,090 298,708 38,937 589,975 0 21,598 2,727 449,000 9,872 116 0 0 160,398 1,000 300 80 150	651 18,591 0 0 0 0 0 0 0 0 1,225 100 0 0 0 0 0 0 0 0 0 0 0 0 0 0 0 0 0	651 18,591 0 2,873 851 105,675 234,706 294,841 38,558 589,955 0 22,823 2,711 449,000 9,872 31 0 0 160,398 756 0 131 150	1 1,5 2,2 3,6 3,6 3,7 1
1500 3500 3500 3500 3500 5500 5500 5500 5500 5500 5500 5500 9200 7000 1000 3500 3500 3500 3500 3500 3500 5500	Scal Assist   20200   10400   10900   11900   21800   22400   23500   25000   27900   28000   28000   28000   28000   28000   16200   50300   17500   40300   57400   10200   11300   20200   50400	ance 2B 1E 1FM 1FY 2FM 2FR 2FR 2FR 2FR 2FR 2FR 2FR 2FR 2FR 2FR	Animal Disease Indemnities Minnesota-Wisconsin Student Reciprocity Agreement Wisconsin Covenant Scholars Grants Academic Excellence Higher Education Scholarships Technical Excellence Higher Education Scholarships Charter Schools Parental Choice Program For Eligible School Districts And Other School Districts Milwaukee Parental Choice Program Special Needs Scholarship Program Per Pupil Aid Charter Schools; Office Of Educational Opportunity Recovery Charter Schools Charter Schools; Office Of Educational Opportunity Grants For National Teacher Certification Or Master Educator Licensure Property Tax Relief Aid Aids In Lieu Of Taxes - General Fund Secured Residential Care Centers For Children And Youth Public Health Emergency Quarantine Costs Workplace Wellness Program Grants State Supplement To Federal Supplemental Security Income Program Reimbursements To Local Units Of Government Special Death Benefit Career and Technical Education Completion Awards	0 0 3,022 1,100 107,234 237,090 298,708 38,933 589,975 0 21,588 2,727 449,000 9,872 116 0 0 160,398 1,000 300 80 150 1,100	651 18,591 0 0 0 0 0 0 0 0 0 0 0 0 0 0 0 0 0 0 0	651 18,591 0 2,873 851 105,675 234,706 294,841 38,558 589,955 0 22,823 2,711 449,000 9,872 31 0 0 160,398 756 0 131 150 1,639	1 1,8 2,0,0 3,8 3,8 3,8 3,8 3,8 3,8 1 1
1500 3500 3500 3500 5500 5500 5500 5500 5500 5500 5500 5500 7000 1000 3500 3500 3500 3500 3500 3500 5500	Scal Assist   20200   10400   10900   11900   22400   23500   25000   25000   28200   28200   30600   16200   50300   31700   10500   17500   40300   57400   10200   21300   20200	ance 28 1E 1FM 1FY 2FM 2FM 2FR 2FU 2AZ 2FQ 2FQ 3C 1DP 5DA 3FM 1C 1BN 4ED 5DA 1AA 1C 2AM 5D	Animal Disease Indemnities Minnesota-Wisconsin Student Reciprocity Agreement Wisconsin Covenant Scholars Grants Academic Excellence Higher Education Scholarships Technical Excellence Higher Education Scholarships Charter Schools Parental Choice Program For Eligible School Districts And Other School Districts Milwaukee Parental Choice Program Special Needs Scholarship Program Per Pupil Aid Charter Schools; Office Of Educational Opportunity Recovery Charter Schools Charter Schools, Office Of Educational Opportunity Grants For National Teacher Certification Or Master Educator Licensure Property Tax Relief Aid Aids In Lieu Of Taxes - General Fund Secured Residential Care Centers For Children And Youth Public Health Emergency Quarantine Costs Workplace Wellness Program Grants State Supplement To Federal Supplemental Security Income Program Reimbursements To Local Units Of Government Special Death Benefit Career and Technical Education Completion Awards Officer Training Reimbursement Reimbursement For Forensic Examinations Tuition Grants	0 0 3,022 1,100 107,234 237,090 298,708 38,937 589,975 0 21,598 2,727 449,000 9,872 116 0 0 160,398 1,000 300 80 150	651 18,591 0 0 0 0 0 0 0 0 0 1,225 100 0 0 0 0 0 0 0 0 0 0 0 0 0 0 0 0 0	651 18,591 0 2,873 851 105,675 234,706 294,841 38,558 589,955 0 22,823 2,711 449,000 9,872 31 0 0 160,398 756 0 131 150	1 1,5 2,3,8 3,8 3,8 3,8 3 1 1 2 3 5 5
1500 3500 3500 3500 5500 5500 5500 5500 5500 5500 5500 5500 5500 5500 3500 3500 3500 3500 3500 3500 3500 3500 5500	Scal Assist   20200   10400   10800   10900   11900   22400   23500   25000   27900   28900   28900   30600   16200   50300   31700   10500   17500   17500   17500   10200   1300   20200   50400   20200	ance 28 1E 1FM 1FY 2FM 2FM 2FW 2FW 2FW 2AQ 2FQ 2FQ 2AQ 2FQ 2FQ 3C 1DP 3C 1DP 3DA 1C 1BN 4ED 5DA 1AA 1C 2AM 2AM	Animal Disease Indemnities Minnesota-Wisconsin Student Reciprocity Agreement Wisconsin Covenant Scholars Grants Academic Excellence Higher Education Scholarships Technical Excellence Higher Education Scholarships Charter Schools Parental Choice Program For Eligible School Districts And Other School Districts Milwaukee Parental Choice Program Special Needs Scholarship Program Per Pupi Aid Charter Schools, Office Of Educational Opportunity Recovery Charter Schools Charter Schools, Office Of Educational Opportunity Grants For National Teacher Certification Or Master Educator Licensure Property Tax Relief Aid Aids In Lieu Of Taxes - General Fund Secured Residential Care Centers For Children And Youth Public Health Emergency Quarantine Costs Workplace Wellness Program Grants State Supplement To Federal Supplemental Security Income Program Reimbursements To Local Units Of Government Special Death Benefit Career and Technical Education Completion Awards Officer Training Reimbursement Reimbursement For Forensic Examinations	0 0 3,022 1,100 107,234 237,090 298,708 38,933 589,975 0 21,598 2,727 449,000 9,872 1116 0 0 160,398 1,000 300 80 150 1,100 5,800	651 18,591 0 0 0 0 0 0 0 0 0 0 0 0 0 0 0 0 0 0 0	651 18,591 0 2,873 851 105,675 234,706 294,841 38,558 589,955 0 22,823 2,711 449,000 9,872 31 0 0 0 160,398 756 0 131 150 1,639 5,290	1 2,3,3,8,3 3,8,4,4,4,4,4,4,4,4,4,4,4,4,4,4,4,4,4,4,
1500 3500 3500 3500 5500 5500 5500 5500 5500 5500 5500 5500 5500 5500 5500 3500 3500 3500 3500 3500 3500 3500 3500 5500	Scal Assist   20200   10400   10800   10900   11900   21800   22400   23500   25000   27900   28200   30600   16200   50300   31700   10500   17500   40300   57400   10200   11300   20100   30500	ance 28 1E 1FM 1FY 2FM 2FM 2FW 2FW 2FQ 2AQ 2FQ 2AQ 2FQ 2AQ 2FQ 3C 1DP 3C 1DP 5DA 1C 1BN 4ED 5DA 1C 1BN 4ED 5DA 3C 3FM 3C 3C 3C 3C 3C 3C 3C 3C 3C 3C 3C 3C 3C	Animal Disease Indemnities Minnesota-Wisconsin Student Reciprocity Agreement Wisconsin Covenant Scholars Grants Academic Excellence Higher Education Scholarships Technical Excellence Higher Education Scholarships Charter Schools Parental Choice Program For Eligible School Districts And Other School Districts Milwaukee Parental Choice Program Special Needs Scholarship Program Per Pupil Aid Charter Schools, Office Of Educational Opportunity Recovery Charter Schools Charter Schools, Office Of Educational Opportunity Grants For National Teacher Certification Or Master Educator Licensure Property Tax Relief Aid Aids In Lieu Of Taxes - General Fund Secured Residential Care Centers For Children And Youth Public Health Emergency Quarantine Costs Workplace Wellness Program Grants State Supplement To Federal Supplemental Security Income Program Reimbursement To Local Units Of Government Special Death Benefit Career and Technical Education Completion Awards Officer Training Reimbursement Reimbursement For Forensic Examinations Tuition Grants Disaster Recovery Aid; Public Health Emergency Quarantine Costs	0 0 3,022 1,100 107,234 237,090 298,708 38,933 589,975 0 21,598 2,727 449,000 9,872 116 0 0 160,398 1,000 300 80 150 1,100 5,800 4,500	651 18,591 0 0 0 0 0 0 0 0 0 0 0 0 0 0 0 0 0 0 0	651 18,591 0 2,873 851 105,675 234,706 294,841 38,558 589,955 0 22,823 2,711 449,000 9,872 31 0 0 160,398 756 0 131 150 1,639 5,290 3,014	1 2,3,3,8,3 3,8,4,4,4,4,4,4,4,4,4,4,4,4,4,4,4,4,4,4,
1500 3500 3500 3500 5500 5500 5500 5500 5500 5500 5500 9200 7000 1000 3500 3500 3500 3500 3500 3500 5500	Scal Assist   20200   10400   10800   10900   11900   22400   23500   25000   25000   26000   28200   30600   16200   50300   31700   10500   17500   40300   57400   10200   11300   20200   50400   20100   30500   41200	ance 2B 1E 1FM 1FY 2FR 2FU 2FU 2FU 2FU 2FU 2FU 2FU 2FU 2FU 2FU	Animal Disease Indemnities Minnesota-Wisconsin Student Reciprocity Agreement Wisconsin Covenant Scholars Grants Academic Excellence Higher Education Scholarships Technical Excellence Higher Education Scholarships Charter Schools Parental Choice Program For Eligible School Districts And Other School Districts Milwaukee Parental Choice Program Special Needs Scholarship Program Per Pupi Aid Charter Schools, Office Of Educational Opportunity Recovery Charter Schools Charter Schools, Office Of Educational Opportunity Grants For National Teacher Certification Or Master Educator Licensure Property Tax Relief Aid Aids In Lieu Of Taxes - General Fund Secured Residential Care Centers For Children And Youth Public Health Emergency Quarantine Costs Workplace Wellness Program Grants State Supplement To Federal Supplemental Security Income Program Reimbursements To Local Units Of Government Special Death Benefit Career and Technical Education Completion Awards Officer Training Reimbursement Reimbursement For Forensic Examinations Tuition Grants Disaster Recovery Aid; Public Health Emergency Quarantine Costs Service Award Program; State Matching Awards	0 0 3,022 1,100 107,234 237,090 298,708 38,933 589,975 0 21,598 2,727 449,000 9,872 116 0 0 160,398 1,000 300 80 150 1,100 5,800 4,500 2,906	651 18,591 0 0 0 0 0 0 0 0 1,225 100 0 0 0 0 0 0 0 0 0 0 0 0 0 0 0 0 0	651 18,591 0 2,873 851 105,675 234,706 294,841 38,558 589,955 0 22,823 2,711 449,000 9,872 31 0 0 160,398 756 0 131 150 1,639 5,290 3,014 2,969	1 2 1,5 2,3 3,8 3 3
1500 3500 3500 3500 3500 5500 5500 5500 5500 5500 5500 5500 7000 1000 3500 3500 3500 3500 3500 3500 3500 5500	Scal Assist   20200   10400   10900   11900   21800   22400   23500   25000   27900   28000   28000   30600   16200   50300   31700   10500   17500   40300   57400   10200   50400   20100   30500   41200   11600	ance 2B 1E 1FM 1FY 2FM 2FW 2FW 2FW 2FW 2FQ 2FQ 2FQ 2FQ 2FQ 2FQ 2FQ 2FQ 3C 1DP 5DA 3FM 1C 1BN 4ED 5DA 3FM 1C 2AM 2FD 2AZ 2AQ 2FQ 2FQ 2FQ 2FQ 2FQ 2FQ 2FQ 2FQ 2FQ 2F	Animal Disease Indemnities Minnesota-Wisconsin Student Reciprocity Agreement Wisconsin Covenant Scholars Grants Academic Excellence Higher Education Scholarships Technical Excellence Higher Education Scholarships Charter Schools Parental Choice Program For Eligible School Districts And Other School Districts Milwaukee Parental Choice Program Special Needs Scholarship Program Per Puji Aid Charter Schools, Office Of Educational Opportunity Recovery Charter Schools Charter Schools, Office Of Educational Opportunity Grants For National Teacher Certification Or Master Educator Licensure Property Tax Relief Aid Aids In Lieu Of Taxes - General Fund Secured Residential Care Centers For Children And Youth Public Health Emergency Quarantine Costs Workplace Wellness Program Grants State Supplement To Federal Supplemental Security Income Program Reimbursements To Local Units Of Government Special Death Benefit Career and Technical Education Completion Awards Officer Training Reimbursement Reimbursement For Forensic Examinations Tution Grants Disaster Recovery Aid; Public Health Emergency Quarantine Costs Service Award Program; State Matching Awards Grant to local professional baseball park district	0 0 3,022 1,100 107,234 237,090 298,708 38,933 589,975 0 21,598 2,727 449,000 9,872 116 0 0 160,398 1,000 300 80 150 1,100 5,800 4,500 2,906 60,800	651 18,591 0 0 0 0 0 0 0 0 1,225 100 0 0 0 0 0 0 0 0 0 0 0 0 0 0 0 0 0	651 18,591 0 2,873 851 105,675 234,706 294,841 38,558 589,955 0 22,823 2,711 449,000 9,872 31 0 0 160,398 756 0 1311 150 1,639 5,290 3,014 2,969 60,800	1 2,3,3,3,8,3 3,8,4,3 3,4,4,4,4,4,4,4,4,4,4,4,4,4,4,4,4,4
1500 3500 3500 3500 5500 5500 5500 5500	Scal Assist   20200   10400   10900   11900   21800   22400   23500   25000   27900   28000   28000   28000   28000   28000   16200   50300   317500   40300   57400   10500   20200   50400   20100   30500   41200   11600   100100	ance 28 28 1E 1FM 1FY 2FM 2FR 2FR 2FR 2FQ 2FQ 2FQ 2FQ 2FQ 2FQ 3C 1DP 5DA 3FM 1C 1BN 4ED 5DA 1CA 1BN 4ED 5DA 3FA 1CA 1AU 1AU 1AU 1AU 1AU 1AU 1AU 1AU 1AU 1A	Animal Disease Indemnities Minnesota-Wisconsin Student Reciprocity Agreement Wisconsin Covenant Scholars Grants Academic Excellence Higher Education Scholarships Technical Excellence Higher Education Scholarships Charter Schools Parental Choice Program For Eligible School Districts And Other School Districts Milwaukee Parental Choice Program Special Needs Scholarship Program Per Puji Aid Charter Schools, Office Of Educational Opportunity Recovery Charter Schools Charter Schools, Office Of Educational Opportunity Grants For National Teacher Certification Or Master Educator Licensure Property Tax Relief Aid Aids In Lieu Of Taxes - General Fund Secured Residential Care Centers For Children And Youth Public Health Emergency Quarantine Costs Workplace Wellness Program Grants State Supplement To Federal Supplemental Security Income Program Reimbursements To Local Units Of Government Special Death Benefit Career and Technical Education Completion Awards Officer Training Reimbursement Reimbursement For Forensic Examinations Tuition Grants Disaster Recovery Aid; Public Health Emergency Quarantine Costs Service Award Program; State Matching Awards Grant to local professional baseball park district Annuity Supplements And Payments	0 0 3,022 1,100 107,234 237,090 298,708 38,933 589,975 0 21,588 2,727 449,000 9,872 116 0 0 160,398 1,000 300 0 160,398 1,000 300 80 150 1,100 5,800 4,500 4,500 60,800 23	651 18,591 0 0 0 0 0 0 0 0 0 0 0 0 0 0 0 0 0 0 0	651 18,591 0 2,873 851 105,675 234,706 294,841 38,558 589,955 0 22,823 2,711 449,000 9,872 31 0 0 160,398 756 0 131 150 1,639 5,290 3,014 2,969 60,800 24	1 2,3,3,3,8,3 3,8,4,3 3,4,4,4,4,4,4,4,4,4,4,4,4,4,4,4,4,4
1500 3500 3500 3500 5500 5500 5500 5500 5500 5500 5500 5500 5500 5500 5500 5500 3500 3500 3500 3500 3500 3500 3500 3500 3500 3500 1000 3500 3500 3500 3500 1000 1000 3500	Scal Assist   20200   10400   10800   10900   11900   22400   23500   22000   28000   25000   29000   30600   16200   50300   31700   10500   17500   40300   57400   10200   50400   20100   30500   41200   116100   21000	ance 28 1E 1FM 1FY 2FM 2FR 2FR 2FR 2FR 2FQ 2FQ 2FQ 2FQ 2FQ 2FQ 2FQ 3C 1DP 5DA 3FM 1C 1BN 4ED 5DA 1BN 4ED 5DA 2A 2A 2E 4ER 1BN 1C 10 2A 2A 2A 2C 2A 2C 2C 2C 2C 2C 2C 2C 2C 2C 2C 2C 2C 2C	Animal Disease Indemnities Minnesota-Wisconsin Student Reciprocity Agreement Wisconsin Covenant Scholars Grants Academic Excellence Higher Education Scholarships Technical Excellence Higher Education Scholarships Charter Schools Parental Choice Program For Eligible School Districts And Other School Districts Milwaukee Parental Choice Program Special Needs Scholarship Program Per Pupil Aid Charter Schools; Office Of Educational Opportunity Recovery Charter Schools Charter Schools, Office Of Educational Opportunity Grants For National Teacher Certification Or Master Educator Licensure Property Tax Relief Aid Aids In Lieu Of Taxes - General Fund Secured Residential Care Centers For Children And Youth Public Health Emergency Quarantine Costs State Supplement To Federal Supplemental Security Income Program Reimbursements To Local Units Of Government Special Death Benefit Career and Technical Education Completion Awards Officer Training Reimbursement Reimbursement For Forensic Examinations Tuition Grants Disaster Recovery Aid; Public Health Emergency Quarantine Costs Service Award Program; State Matching Awards Grant to local professional baseball park district Annuity Supplements And Payments Valuation error loans	0 0 0 3,022 1,100 107,234 237,090 298,708 38,933 589,975 0 21,598 2,727 449,000 9,872 116 0 0 160,398 1,000 300 80 150 1,100 5,800 4,500 2,906 60,800 23 0	651 18,591 0 0 0 0 0 0 0 0 0 0 0 0 0 0 0 0 0 0 0	651 18,591 0 2,873 851 105,675 234,706 294,841 38,558 589,955 0 22,823 2,711 449,000 9,872 31 0 0 160,398 756 0 131 150 1,639 5,290 3,014 2,969 60,800 24 492	1 1 2,3,6 3,6 3 3 1 1 2,2 3 3 5 2,2
1500 3500 3500 3500 5500 5500 5500 5500 5500 5500 5500 5500 5500 7000 1000 3500 3500 3500 3500 3500 3500 3500 3500 3500 1000 3500 3500 3500 3500 1000 3500	Scal Assist   20200   10400   10800   10900   11900   21800   22400   23500   25000   27900   28200   30600   16200   50300   31700   10500   17500   40300   57400   10200   11300   20100   30500   41200   11600   10100   20100   30500   41200   11600   10100	ance 28 28 1F 1FW 2FM 2FW 2FR 2FU 2AZ 2FP 3C 2FP 3C 2FP 3C 2FP 3C 1DP 3DA 3FM 1C 1BN 4ED 5DA 1C 1BN 4ED 2AZ 2AZ 2FQ 2FQ 2FQ 2FQ 2FQ 2FQ 2FQ 2FQ 2FQ 2FQ	Animal Disease Indemnities Minnesota-Wisconsin Student Reciprocity Agreement Wisconsin Covenant Scholars Grants Academic Excellence Higher Education Scholarships Technical Excellence Higher Education Scholarships Chatrer Schools Parental Choice Program For Eligible School Districts And Other School Districts Milwaukee Parental Choice Program Special Needs Scholarship Program Per Pupil Aid Charter Schools; Office Of Educational Opportunity Recovery Charter Schools Charter Schools; Office Of Educational Opportunity Grants For National Teacher Certification Or Master Educator Licensure Property Tax Relief Aid Aids In Lieu Of Taxes - General Fund Secured Residential Care Centers For Children And Youth Public Health Emergency Quarantine Costs Workplace Wellness Program Grants State Supplement To Federal Supplemental Security Income Program Reimbursements To Local Units Of Government Special Death Benefit Career and Technical Education Completion Awards Officer Training Reimbursement Reimbursement For Forensic Examinations Tuition Grants Disaster Recovery Aid; Public Health Emergency Quarantine Costs Service Award Program; State Matching Awards Grant to local professional baseball park district Annuity Supplements And Payments Valuation error loans Expenditure Restraint Program Account	0 0 0 3,022 1,100 107,234 237,090 298,708 38,933 589,975 0 21,598 2,727 449,000 9,872 116 0 0 160,398 1,000 300 80 150 1,100 5,800 4,500 2,906 60,800 2,30 0 58,146	651 18,591 0 0 0 0 0 0 0 0 1,225 100 0 0 0 0 0 0 0 0 0 0 0 0 0 0 0 0 0	651 18,591 0 2,873 851 105,675 234,706 294,841 38,558 589,955 0 22,823 2,711 449,000 9,872 31 0 0 160,398 756 0 131 150 1,639 5,290 3,014 2,969 60,800 24 492 58,145	1 2,3,3,8,3 3,8,4,4,4,4,4,4,4,4,4,4,4,4,4,4,4,4,4,4,
1500 3500 3500 3500 5500 5500 5500 5500 5500 5500 9200 7000 1000 3500 3500 3500 3500 3500 3500 5500	Scal Assist   20200   10400   10800   10900   11900   22400   23500   25000   25000   26000   28200   30600   16200   50300   31700   40300   57400   10200   11300   20200   50400   20100   10500   11600   10100   21000   10100   21000   10100   10100   10100	ance 28 28 1E 1FM 1FW 2FR 2FR 2FR 2FR 2FR 2FR 2FR 2FR 2FR 2FR	Animal Disease Indemnities Minnesota-Wisconsin Student Reciprocity Agreement Wisconsin Covenant Scholars Grants Academic Excellence Higher Education Scholarships Technical Excellence Higher Education Scholarships Charter Schools Parental Choice Program For Eligible School Districts And Other School Districts Milwaukee Parental Choice Program Special Needs Scholarship Program Per Pupi Aid Charter Schools, Office Of Educational Opportunity Recovery Charter Schools Charter Schools, Office Of Educational Opportunity Grants For National Teacher Certification Or Master Educator Licensure Property Tax Relief Aid Aids In Lieu Of Taxes - General Fund Secured Residential Care Centers For Children And Youth Public Health Emergency Quarantine Costs Workplace Wellness Program Grants State Supplement To Federal Supplemental Security Income Program Reimbursements To Local Units Of Government Special Death Benefit Career and Technical Education Completion Awards Officer Training Reimbursement Reimbursement For Forensic Examinations Tuition Grants Disaster Recovery Aid; Public Health Emergency Quarantine Costs Service Award Program; State Matching Awards Grant to local professional baseball park district Annuity Supplements And Payments Valuation error Ioans Expenditure Restraint Program Account County And Municipal Aid Account	0 0 3,022 1,100 107,234 237,090 298,708 38,933 589,975 0 21,598 2,727 449,000 9,872 116 0 0 160,398 1,000 300 80 150 1,100 5,800 4,500 2,906 60,800 23 0 58,146 708,406	651 18,591 0 0 0 0 0 0 0 0 1,225 100 0 0 0 0 0 0 0 0 0 0 0 0 0 0 0 0 0	651 18,591 0 2,873 851 105,675 234,706 294,841 38,558 589,955 0 22,823 2,711 449,000 9,872 31 0 0 160,398 756 0 131 150 1,639 5,290 3,014 2,969 60,800 24 492 58,145 688,181	1 1 2,3,6 3,6 3 3 1 1 2,2 3 3 5 2,2
1500 3500 3500 3500 3500 5500 5500 5500 5500 5500 5500 7000 1000 3500 3500 3500 3500 3500 3500 5500	Scal Assist   20200   10400   10900   11900   21800   22400   23500   25000   25000   25000   25000   28200   30600   16200   50300   31700   10500   17500   40300   57400   10200   50400   20100   30500   11600   10100   20500   10500   10500   10500   10500   10500   10500   10500   10500	ance 28 28 1E 1FM 1FY 2FR 2FR 2FR 2FR 2FR 2FR 2FR 2FR 2FR 2FR	Animal Disease Indemnities Minnesola-Wisconsin Student Reciprocity Agreement Wisconsin Covenant Scholars Grants Academic Excellence Higher Education Scholarships Technical Excellence Higher Education Scholarships Charter Schools Parental Choice Program For Eligible School Districts And Other School Districts Milwaukee Parental Choice Program Special Needs Scholarship Program Per Pupi Aid Charter Schools, Office Of Educational Opportunity Recovery Charter Schools Charter Schools, Office Of Educational Opportunity Grants For National Teacher Certification Or Master Educator Licensure Property Tax Relief Aid Aids In Lieu Of Taxes - General Fund Secured Residential Care Centers For Children And Youth Public Health Emergency Quarantine Costs Workplace Wellness Program Grants State Supplement To Federal Supplemental Security Income Program Reimbursements To Local Units Of Government Special Death Benefit Career and Technical Education Completion Awards Officer Training Reimbursement Reimbursement For Forensic Examinations Tuition Grants Disaster Recovery Aid; Public Health Emergency Quarantine Costs Service Award Program; State Matching Awards Grant to local professional baseball park district Annuit; Supplements And Payments Valuation error Ioans Expenditure Restraint Program Account County And Municipal Aid Account State Aid; Tax Exempt Property	0 0 3,022 1,100 107,234 237,090 298,708 38,937 589,975 0 21,598 2,727 449,000 9,872 116 0 0 160,398 1,000 300 300 300 4,500 2,906 60,800 23 0 58,146 708,406 98,047	651 18,591 0 0 0 0 0 0 0 0 1,225 100 0 0 0 0 0 0 0 0 0 0 0 0 0 0 0 0 0	651 18,591 0 2,873 851 105,675 234,706 294,841 38,558 589,955 0 22,823 2,711 449,000 9,872 31 0 0 160,398 756 0 160,398 756 0 131 150 1,639 5,290 3,014 2,969 60,800 24 492 58,145 688,181 98,047	1 1 2,3,6 3,6 3 3 1 1 2,2 3 3 5 2,2
1500 3500 3500 3500 5500 5500 5500 5500 5500 5500 5500 5500 5500 5500 5500 3500 3500 3500 3500 3500 3500 4500 3500	Cal Assist   20200   10400   10900   11900   21800   22400   23500   25000   27900   2800   2800   2800   2800   2800   10200   17500   40300   57400   10500   20200   50400   20100   30500   41200   11600   10100   21000   10500   11600   10100   10500   11600   10100   20500	ance 28 28 1E 1FM 1FY 2FR 2FR 2FR 2FR 2FR 2FZ 2AZ 2FQ 2FZ 2AZ 2FQ 2FZ 3C 1DP 5DA 3FM 1C 1BN 4ED 5DA 3FM 4ED 5DA 2A 2A 2A 2A 2FQ 2FQ 2FZ 1D 1D 1D 1D 2A 2FR 2F 2F 2F 2F 2F 2F 2F 2F 2F 2F 2F 2F 2F	Animal Disease Indemnities Minnesota-Wisconsin Student Reciprocity Agreement Wisconsin Covenant Scholars Grants Academic Excellence Higher Education Scholarships Technical Excellence Higher Education Scholarships Charter Schools Parental Choice Program For Eligible School Districts And Other School Districts Milwaukee Parental Choice Program Special Needs Scholarship Program Per Puji Aid Charter Schools, Office Of Educational Opportunity Recovery Charter Schools Charter Schools, Office Of Educational Opportunity Grants For National Teacher Certification Or Master Educator Licensure Property Tax Relief Aid Aids In Lieu Of Taxes - General Fund Secured Residential Care Centers For Children And Youth Public Health Emergency Quarantine Costs Workplace Wellness Program Grants State Supplement To Federal Supplemental Security Income Program Reimbursements To Local Units Of Government Special Death Benefit Career and Technical Education Completion Awards Officer Training Reimbursement Reimbursement For Forensic Examinations Tuition Grants Disaster Recovery Aid; Public Health Emergency Quarantine Costs Service Award Program, State Matching Awards Grant to local professional baseball park district Annuity Supplements And Payments Valuation error Ioans Expenditure Restraint Program Account State Adi, Public Health Emergency Quarantine Costs Service Award Program, State Matching Awards Grant to local professional baseball park district Annuity Supplements And Payments Valuation error Ioans Expenditure Restraint Program Account State Adi; Tax Exempt Property Public Utility Distribution Account	0 0 3,022 1,100 107,234 237,090 298,708 38,933 589,975 0 21,598 2,727 449,000 9,872 116 0 0 160,398 1,000 300 300 300 4,500 2,966 60,800 23 0 58,146 708,406 98,047 86,944	651 18,591 0 0 0 0 0 0 0 0 1,225 100 0 0 0 0 0 0 0 0 0 0 0 0 0 0 0 0 0	651 18,591 0 2,873 851 105,675 234,706 294,841 38,558 589,955 0 22,823 2,711 449,000 9,872 31 0 0 160,398 756 0 131 150 1,639 5,290 3,014 2,969 60,800 24 492 58,145 688,181 98,047 87,948	1 2 1,5 2,7 3,6 3 3 1 1 2 2,2 23,4
1500 3500 3500 3500 5500 5500 5500 5500 5500 5500 5500 5500 7000 1000 3500 3500 3500 3500 3500 3500 3500 0500 0500 0500 0500 0500 0500 0500 0500 0500 3500	Scal Assist   20200   10400   10800   10900   11900   22400   23500   22000   28000   25000   29000   30600   16200   50300   30700   10500   17500   40300   57400   10200   50400   20100   30500   41200   10100   10100   10100   10100   10500   10900   11100	ance 28 28 1F 1FW 2FM 2FW 2FW 2FW 2FW 2FW 2FW 2FW 2FW 2FW 2FW	Animal Disease Indemnities Minnesota-Wisconsin Student Reciprocity Agreement Wisconsin Covenant Scholars Grants Academic Excellence Higher Education Scholarships Technical Excellence Higher Education Scholarships Charter Schools Parental Choice Program For Eligible School Districts And Other School Districts Milwaukee Parental Choice Program Special Needs Scholarship Program Per Pupi Aid Charter Schools, Office Of Educational Opportunity Recovery Charter Schools Charter Schools, Office Of Educational Opportunity Grants For National Teacher Certification Or Master Educator Licensure Property Tax Relief Aid Aids In Lieu Of Taxes - General Fund Secured Residential Care Centers For Children And Youth Public Health Emergency Quarantine Costs Workplace Wellness Program Grants State Supplement To Federal Supplemental Security Income Program Reimbursements To Local Units Of Government Special Death Benefit Career and Technical Education Completion Awards Officer Training Reimbursement Reimbursement For Forensic Examinations Tuition Grants Disaster Recovery Aid; Public Health Emergency Quarantine Costs Service Award Program; State Matching Awards Grant to local professional baseball park district Annuity Supplements And Payments Valuation error loans Expenditure Restraint Program Account County And Municipal Aid Account State Aid; Tax Exempt Property Public Utity Distribution Account State Aid; Personal Property Fax Exemption	0 0 3,022 1,100 107,234 237,090 298,708 38,933 589,975 0 21,598 2,727 449,000 9,872 116 0 160,398 1,000 300 80 150 1,100 5,800 4,500 2,906 60,800 2,30 0 58,146 708,406 98,047 86,944 75,621	651 18,591 0 0 0 0 0 0 0 0 0 0 0 0 0 0 0 0 0 0 0	651 18,591 0 2,873 851 105,675 234,706 294,841 38,558 589,955 0 22,823 2,711 449,000 9,872 31 0 0 160,398 756 0 131 150 1,639 5,290 3,014 2,969 60,800 24 492 58,145 688,181 98,047 87,5620	1 1 2,3,6 3,6 3 3 1 1 2 2,2 2,2 23,4
1500 3500 3500 3500 3500 5500 5500 5500 5500 5500 5500 5500 7000 1000 3500 3500 3500 3500 3500 3500 5500	Scal Assist   20200   10400   10800   10900   11900   21800   22400   23500   25000   28900   30600   16200   50300   30700   10500   17500   40300   57400   20100   10200   11300   20200   50400   20100   10500   10200   11300   20200   50400   20100   10500   10100   10500   10100   10500   10100   10500   10100   10500   10500   10500   10500   10500   10200   11000	ance 28 28 1F 1FW 2FR 2FR 2FR 2FR 2FR 2FR 2FR 2FR 2FR 2FR	Animal Disease Indemnities Minnesota-Wisconsin Student Reciprocity Agreement Wisconsin Covenant Scholars Grants Academic Excellence Higher Education Scholarships Technical Excellence Higher Education Scholarships Charter Schools Parental Choice Program For Eligible School Districts And Other School Districts Milwaukee Parental Choice Program Special Needs Scholarship Program Per Pupil Aid Charter Schools, Office Of Educational Opportunity Recovery Charter Schools Charter Schools, Office Of Educational Opportunity Grants For National Teacher Certification Or Master Educator Licensure Property Tax Relief Aid Aids In Lieu Of Taxes - General Fund Secured Residential Care Centers For Children And Youth Public Health Emergency Quarantine Costs Workplace Wellness Program Grants State Supplement To Federal Supplemental Security Income Program Reimbursements To Local Units Of Government Special Death Benefit Career and Technical Education Completion Awards Officer Training Reimbursement Reimbursement For Forensic Examinations Tuition Grants Disaster Recovery Aid; Public Health Emergency Quarantine Costs Service Award Program; State Matching Awards Grant to local professional baseball park district Annuity Supplements And Payments Valuation error Ioans Expenditure Restraint Program Account County And Municipal Aid Account State Aid; Tax Exempt Property Public Ulity Distribution Account Catler Aid; Tax Exempt Property Public Ulity Distribution Account Catler Aid; Tax Exempt Property Tax Exemption Claim Of Right Credit	0 0 3,022 1,100 107,234 237,090 298,708 38,933 589,975 0 21,598 2,727 449,000 9,872 116 0 0 160,398 1,000 300 80 150 1,100 5,800 4,500 2,906 60,800 0 23 0 58,146 708,406 98,047 86,944 75,621 135	651 18,591 0 0 0 0 0 0 0 0 1,225 100 0 0 0 0 0 0 0 0 0 0 0 0 0 0 0 0 0	651   18,591   0   2,873   851   105,675   234,706   294,841   38,558   589,955   0   22,823   2,711   449,000   9,872   31   0   0   160,398   756   0   131   150   1,639   5,290   3,014   2,969   60,800   60,800   60,800   24   492   58,145   688,181   98,047   87,948   75,620   167	1 1 2,3,6 3,6 3 3 1 1 2,2 3 3 5 2,2
1500 3500 3500 3500 5500 5500 5500 5500 5500 5500 5500 5500 5500 5500 5500 5500 5500 3500	Scal Assist   20200   10400   10800   10900   11900   22400   23500   25000   25000   25000   25000   26000   28200   30600   16200   50300   31700   10500   17500   40300   57400   10200   20400   20100   20500   41200   11600   10100   21000   20000   10100   10500   10900   10100   10200   20200   20300	ance 28 28 1E 1FM 1FW 2FR 2FR 2FR 2FR 2FR 2FR 2FR 2FR 2FR 2FR	Animal Disease Indemnities Minnesota-Wisconsin Student Reciprocity Agreement Wisconsin Covenant Scholars Grants Academic Excellence Higher Education Scholarships Technical Excellence Higher Education Scholarships Charter Schools Parental Choice Program For Eligible School Districts And Other School Districts Milwaukee Parental Choice Program Special Needs Scholarship Program Per Puji Aid Charter Schools, Office Of Educational Opportunity Recovery Charter Schools Charter Schools, Office Of Educational Opportunity Grants For National Teacher Certification Or Master Educator Licensure Property Tax Relief Aid Aids In Lieu Of Taxes - General Fund Secured Residential Care Centers For Children And Youth Public Health Emergency Quarantine Costs Workplace Wellness Program Grants State Supplement To Foderal Supplemental Security Income Program Reimbursements To Local Units Of Government Special Death Benefit Career and Technical Education Completion Awards Officer Training Reimbursement Reimbursement For Forensic Examinations Tuition Grants Disaster Recovery Aid; Public Health Emergency Quarantine Costs Service Award Program; State Matching Awards Grant to local professional baseball park district Annuity Supplements And Payments Valuation error loans Expenditure Restraint Program Account County And Municipal Aid Account State Aid; Tax Exempt Property Public Utility Distribution Account State Aid; Personal Property Tax Exemption Claim Of Right Credit Homestead Tax Credit	0 0 3,022 1,100 107,234 237,090 298,708 38,933 589,975 0 21,598 2,727 449,000 9,872 116 0 0 160,398 1,000 300 80 150 1,100 5,800 4,500 2,906 60,800 2,300 60,800 2,906 60,800 2,58,146 708,406 98,047 86,944 75,621 1,35 42,200	$\begin{array}{c} 651\\ 18,591\\ 0\\ 0\\ 0\\ 0\\ 0\\ 0\\ 0\\ 0\\ 0\\ 0\\ 0\\ 1,225\\ 100\\ 0\\ 0\\ 0\\ 0\\ 0\\ 0\\ 0\\ 0\\ 0\\ 0\\ 0\\ 0\\ $	651 18,591 0 2,873 851 105,675 234,706 294,841 38,558 589,955 0 22,823 2,711 449,000 9,872 31 0 0 160,398 756 0 131 150 1,639 5,290 3,014 2,969 60,800 24 492 58,145 688,181 98,047 87,948 75,620 167 41,134	1 2.2 3.8 3 1 2.2 3 3 5 5 2.2 2 2.4 2 3,4 1,0 1
1500 3500 3500 3500 5500 5500 5500 5500 5500 5500 5500 5500 7000 1000 3500 3500 3500 3500 3500 3500 5500	Scal Assist   20200   10400   10800   10900   11900   22400   23500   25000   25000   25000   25000   28200   28200   30600   16200   50300   31700   10500   17500   40300   57400   10200   20400   20100   30500   11300   20200   50400   20100   30500   11600   10100   21600   10100   20200   20300   20300   20300   20500	ance 28 28 1E 1FM 1FY 2FR 2FR 2FR 2FR 2FR 2FR 2FR 2FR 2FR 2FR	Animal Disease Indemnities Minnesola-Wisconsin Student Reciprocity Agreement Wisconsin Covenant Scholars Grants Academic Excellence Higher Education Scholarships Technical Excellence Higher Education Scholarships Charter Schools Parental Choice Program For Eligible School Districts And Other School Districts Milwaukee Parental Choice Program Special Needs Scholarship Program Per Puji Aid Charter Schools, Office Of Educational Opportunity Recovery Charter Schools Charter Schools, Office Of Educational Opportunity Grants For National Teacher Certification Or Master Educator Licensure Property Tax Relief Aid Aids In Lieu Of Taxes - General Fund Secured Residential Care Center Scholitren And Youth Public Health Emergency Quarantine Costs Workplace Wellness Program Grants State Supplement To Federal Supplemental Security Income Program Reimbursements To Local Units Of Government Special Death Benefit Career and Technical Education Completion Awards Officer Training Reimbursement Reimbursement For Forensic Examinations Tuition Grants Disaster Recovery Aid; Public Health Emergency Quarantine Costs Service Award Program; State Matching Awards Grant to local professional baseball park district Annuit; Supplements And Payments Valuation error Ioans Expenditure Restraint Program Account County And Municipal Aid Account State Aid; Tax Exempt Property Public Utility Distribution Account State Aid; Tex Exempt Property Public Utility Distribution Account State Aid; Tex Credit Homestead Tax Credit Farmland Preservation Credit	0 0 3,022 1,100 107,234 237,090 298,708 38,937 589,975 0 21,598 2,727 449,000 9,872 116 0 0 160,398 1,000 300 300 4500 2,906 60,800 2,906 7,621 1,35 42,200 190	651 18,591 0 0 0 0 0 0 0 0 1,225 100 0 0 0 0 0 0 0 0 0 0 0 0 0 0 0 0 0	651   18,591   0   2,873   851   105,675   234,706   294,841   38,558   589,955   0   2,711   449,000   9,872   31   0   160,398   756   0   131   150   1,639   5,290   3,014   2,969   60,800   24   492   58,145   688,181   98,047   87,948   75,620   167   41,134   0	1 1,6, 2,9, 3,8, 3 3 1 1 2 2,2 2,2 2,4 23,4 1,0, 1

### General Fund Sum Sufficient Appropriations For the Fiscal Year Ended June 30, 2024 (In Thousands)

Agency	Appr			Chapter 20	Increases	Expenditures	Lapse
ids and L	Local Assis	tance C	Continued.				
3500	21200	2F	Earned Income Tax Credit	28,000	1,000	27,600	1,40
3500	21500	2EM	Veterans And Surviving Spouses Property Tax Credit	54,600	8,328	61,084	1,84
500	21700	2BR	Interest Payments On Overassessments Of Manufacturing Property	10	0	0	1
500	21800	2DO	Farmland Preservation Credit, 2010 And Beyond	21,000	1,149	21,250	89
500	21900	2BD	Meat Processing Facility Investment Credit	0	0	0	
3500	22000	2BP	Dairy Manufacturing Facility Investment Credit; Dairy Cooperatives	0	0	0	
3500	22500	2BB	Jobs Tax Credit	500	514	1,014	
3500	23000	2D	Research Credit	22,000	1,143	22,645	49
3500	23100	2CP	Electronics And Information Technology Manufacturing Zone Credit	8,325	0	6,332	1,99
3500	23200	2CC	Qualified Child Sales And Use Tax Rebate For 2018	0	0	0	
3500	30200	3B	School Levy Tax Credit And First Dollar Credit	1,343,874	0	1,343,874	
5500	40400	4BM	Oil Pipeline Terminal Tax Distribution	9,249	0	9,249	
	Total Ai	ds and	Local Assistance	4,648,879	65,016	4,652,818	61,07
rincipal I 1500	Repayment 20500	2D 2D	<u>ase Kental</u> Principal Repayment And Interest	1	0	1	
	70200	2D 7B		940	0	939	
1500			Principal Repayment And Interest				
9000	10100	1C	Principal Repayment And Interest	143	1	143	
9000	10200	1D	Principal Repayment And Interest	1,618	33	1,651	
2500	10300	1C	Principal Repayment And Interest	2,182	2	2,184	
4500	10600	1E	Principal Repayment And Interest	4,748	73	4,781	4
5000	10300	1C	Principal Repayment And Interest	2,641	1	2,641	
5000	10500	1E	Principal Repayment And Interest	491	0	491	
5500	10400	1D	Principal Repayment And Interest	992	4	997	
8500	11000	1D	Principal Repayment And Interest	197,491	238	197,729	
32000	10300	1C	Principal Repayment And Interest	2,044	4	2,047	
2000	28200	2C	Principal Repayment And Interest	3,300	1	3,301	
	70100	20 7AA		56,821	0		2
7000			Principal Repayment And Interest			56,801	4
7000	70600	7CB	Principal Repayment And Interest	0	0	0	
7000	70700	7CC	Principal Repayment And Interest	198	0	198	
7000	70800	7CD	Principal Repayment And Interest	2	0	1	
7000	70900	7EA	Principal Repayment And Interest	402	1	403	
9500	60500	6AD	Principal Repayment And Interest	17,067	0	17,065	
9500	66400	6AF	Principal Repayment And Interest	59,296	57	59,353	
9500	66500	6AE	Principal Repayment And Interest	12,008	0	12,008	
1000	10700	1E	Principal Repayment And Interest	35,691	347	36,038	
1000	30700	3E		2,417	118	2,535	
			Principal Repayment And Interest				4.44
3500	20700	2EE	Principal Repayment And Interest	24,096	1,634	24,301	1,42
6500	10400	1D	Principal Repayment And Interest	6,514	24	6,537	
8500	10600	1F	Principal Repayment And Interest	1,332	0	1,331	
0500	41300	4ET	Principal Repayment And Interest	4	0	0	
0500	41400	4ES	Principal Repayment And Interest	343	0	0	34
60500	50300	5C	Principal Repayment And Interest	238	2	240	
5500	80100	8A	Principal Repayment And Interest	685	0	685	
6700	10200	1B	Principal Repayment And Interest	2,852	11	2,863	
6700	30100	3A		10,023	0	9,783	24
			Principal Repayment And Interest				
6700	30200	3B	Principal Repayment And Interest	1,192	0	784	40
6700	30300	3BL	Principal Repayment And Interest	612	0	612	
6700	30600	3BR	Principal Repayment And Interest	10	0	10	
6700	30800	3BB	Principal Repayment And Interest	21	0	21	
6700	30900	3BM	Principal Repayment And Interest	60	0	60	
6700	31000	3BC	Principal Repayment And Interest	35	0	35	
6700	31100	3BQ	Principal Repayment And Interest	1,027	0	1,027	
6700	31200	3BN	Principal Repayment And Interest	20	0	20	
	31200			20 70	0	20 70	
6700		3BU 3BV	Principal Repayment And Interest				
6700	31400	3BV	Principal Repayment And Interest	120	0	120	
6700	31500	3BD	Principal Repayment And Interest	28	0	28	
6700	31600	3BE	Principal Repayment And Interest	581	0	582	
6700	31700	3BF	Principal Repayment And Interest	57	0	57	
6700	31800	3BG	Principal Repayment And Interest	18	0	18	
6700	31900	3BH	Principal Repayment And Interest	47	0	46	
6700	32000	3BJ	Principal Repayment And Interest	7	0	7	
6700	32200	3CB	Principal Repayment And Interest	22	0	21	
6700	32300	3CD	Principal Repayment And Interest	110	0	110	
6700	32400	3CF	Principal Repayment And Interest	240	0	240	
6700	32500	3CH	Principal Repayment And Interest	315	0	315	
6700	32700	3BT	Principal Repayment And Interest	326	0	326	
6700	32800	3BW	Principal Repayment And Interest	963	0	963	
6700	32900	3BX	Principal Repayment And Interest	148	0	147	
6700	35000	3CQ	Principal Repayment And Interest	321	0	321	
6700	35100	3CR	Principal Repayment And Interest	321	0	321	
6700	35200	3CS	Principal Repayment And Interest	317	0	317	
6700	38300	3CW		336	0	334	
6700	38400	3CX	Principal Repayment And Interest	672	0	668	
6700 6700	38500	3BO	Principal Repayment And Interest	150	0	150	
6700 6700	38500	360 3CV	Principal Repayment And Interest Principal Repayment And Interest	345	0	342	
0100							0.5
	i otai Pi	пстраг	Repayment and Lease Rental	455,071	2,551	455,119	2,50
			I SUFFICIENTS		\$ 68,735 (1)	5,609,229	\$ 66,98

The accompanying notes are an integral part of this statement (1) See Note J

(2) See Note K