FEMA National Watch Center **Daily Operations Briefing** Tuesday, September 19, 2023 8:30 a.m. ET



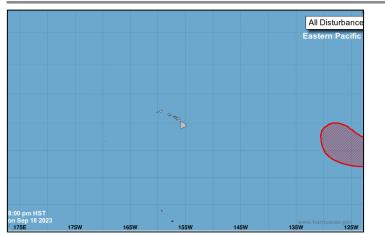
National Current Ops / Monitoring

 New Significant Incidents / Ongoing Ops No significant incidents / ops 	 Hazard Monitoring Heavy Rain / Flash Flooding / Severe Thunderstorms - Central and Southern Plains Mixed Precipitation - portions of Washington, Northern Rockies, Utah, and Colorado Tropical Activity: Atlantic: Hurricane Nigel (Cat 1) Disturbance 1: High (70%) Disturbance 2: Low (30%) Eastern Pacific: Disturbance 1: High (90%)
 Disaster Declaration Activity No new declaration activity 	Event Monitoring 78th United Nations General Assembly



Tropical Outlook – Seven Day

Central Pacific



No tropical cyclones are expected during the next 7 days

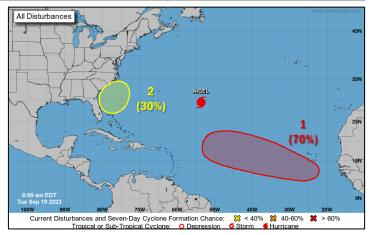
Eastern Pacific



Disturbance 1 (EP95): (as of 2:00 a.m. ET)

- Located several hundred miles SW of the southern tip of the Baja California, Mexico peninsula
- Become a tropical depression later today
- Formation chance 48 hour: High (90%); 7-day: High (90%)

Atlantic



Hurricane Nigel (Cat 1): (Advisory #16, as of 5:00 a.m. ET)

- Located 690 miles ESE of Bermuda
- Maximum sustained winds 85 mph
- Hurricane-force-winds extend outward up to 45 miles
- Forecast to strengthen through early Wednesday with weakening likely on Thursday and Friday

Disturbance 1: (as of 2:00 a.m. ET)

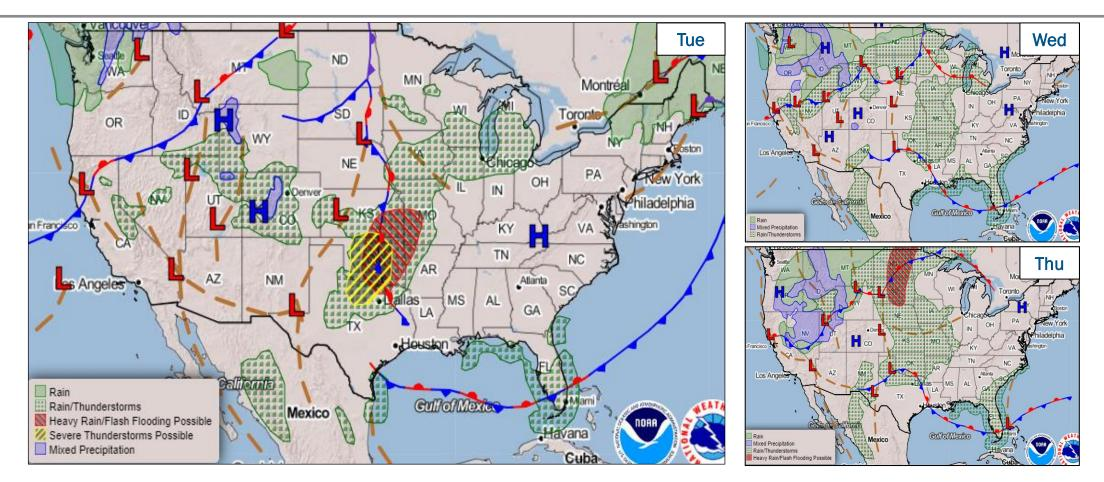
- Located W coast of Africa
- A tropical depression is likely to form this weekend
- Formation chance 48 hour: Low (near 0%); 7-day: High (70%)

Disturbance 2: (as of 2:00 a.m. ET)

- Forecast to form east of the Florida peninsula
- Some subtropical characteristics this weekend
- Formation chance 48 hour: Low (near 0%); 7-day: Low (30%)

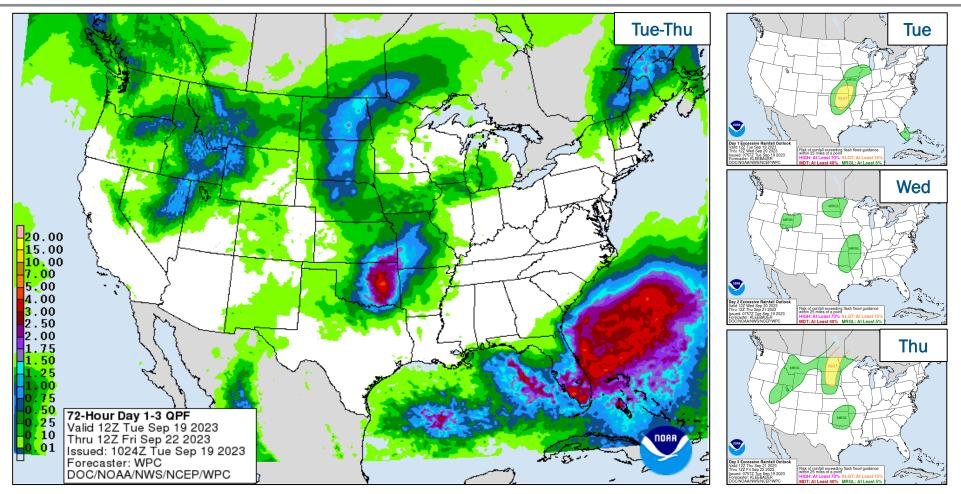


National Weather Forecast



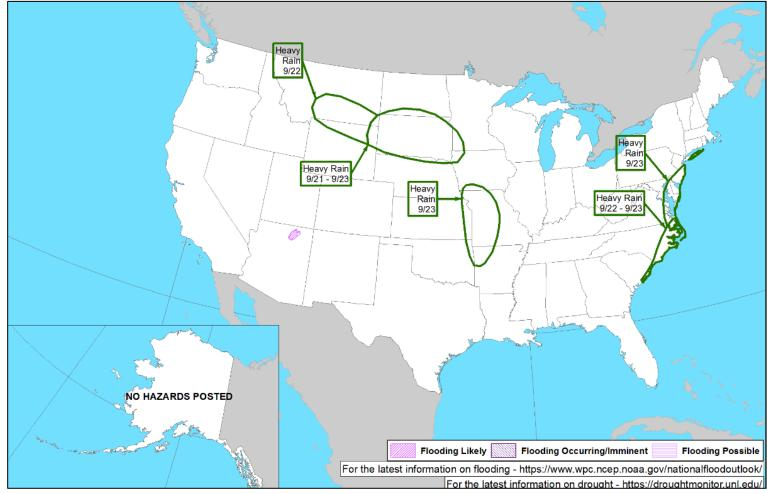


Precipitation & Excessive Rainfall





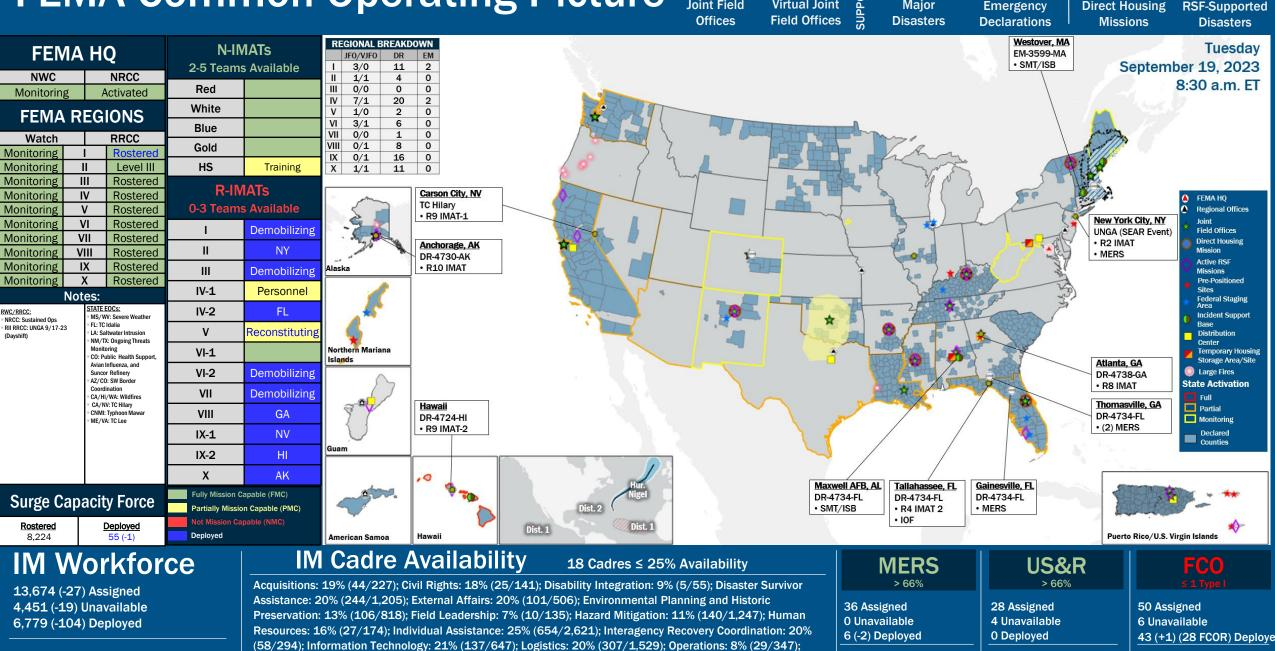
Hazards Outlook – Sep 21-25





National Watch Center

16 + **FEMA Common Operating Picture**



Public Assistance: 7% (143/2,198); Planning: 8% (38/472); Safety: 7% (6/80); Security: 12% (17/139)

PORTING

Maior

6

Virtual Joint

Joint Field

18% (-1%) / 2,444 (+58) Available

1 (-1) Available

24 Available

30 (+2) Available

Direct Housing

RSF-Supported

Joint Preliminary Damage Assessments

Region State / Location	State /		IA	Number o	f Counties		
	Incident	PA	Requested	Complete	Start – End		
	VT	Flooding	IA	0	0	N/A	
I	VI	Aug 3-8	PA	2	1	8/21 - TBD	
111		Flooding	IA	8	0	9/19 - TBD	
111	VV V	WV Aug 28-30	PA	0	0	N/A	
V	N 41	Severe Weather and Flash Flooding	IA	9	0	9/24 – TBD	
V MI	Aug 24-26	PA	0	0	N/A		
	0.1	Hurricane Hilary	IA	0	0	N/A	
IX	CA	Aug 18-22	PA	8	0	8/29 – TBD	
IA	 ND/	Hurricane Hilary	IA	1	1	9/6 - 9/7	
	NV	Aug 18-22	PA	4	1	8/31 - TBD	



Declaration Requests in Process – 16

State / Tribe / Territory – Incident Description	Туре	IA	PA	НМ	Requested
OH – Train Derailment	DR	X	Х	Х	Jul 3
NH – Severe Storm and Flooding	DR		Х	Х	Jul 28
PA – Severe Storms, Straight-line Winds, and Flooding	DR	X	Х	Х	Jul 31
UT – Flooding	DR		Х	Х	Aug 11
KY – Severe Storms, Straight-line Winds, Tornadoes, and Flooding	DR	X			Aug 18
La Jolla Band of Luiseño Indians (LJBLI) - Tropical Storm Hilary	DR	X	Х	Х	Aug 23
AR – Severe Storms and Flooding	DR	X	Х	Х	Aug 22
Inupiat Community of the Artic Slope (ICAS) - Severed Undersea Fiber Optic Line - APPEAL	EM		Х		Aug 23
MT – Severe Storms and Flooding	DR		Х	Х	Aug 25
AK – Flooding	DR	X	Х	Х	Sep 5
TN – Severe Storm, Straight-line Winds, and Tornado	DR	X	Х	Х	Sep 5
MO – Severe Storms, Straight-line Winds, Tornadoes, and Flooding	DR		Х	Х	Sep 5
NH – Severe Winter Storm and Snowstorm – APPEAL	DR		Х	Х	Sep 6
KS – Severe Storms, Straight-line Winds, Tornadoes, and Flooding	DR		Х	Х	Sep 13
CA – Tropical Storm Hilary	DR		Х	Х	Sep 14
Agua Caliente Band of Cahuilla Indians (ACBCI) – Tropical Storm Hilary	DR		Х	Х	Sep 14



National Watch Center

Public Assistance (PA) Grant Program Activity

	PA Activity Summary							
rojects	\$193,419,622 Obligated in the Past Week							
Proj	815 Projects Created 30 Projects Obligated							
cants	153 Requests for PA Received in t	the Past Week						
Applic	84 RPAs Approved	2 RPAs Denied/Withdrawn						
ģ	Median Days from RPA to Initial P	roject Obligation (Goal: 365 Days)	D					
elines	COVID-19 Declarations Non-COVID-19 Declarations							
Tim	1214 Days In Past Month 780 Days In Past 2 Years 332 Days In Past Month 356 Days In Past 2 Years							

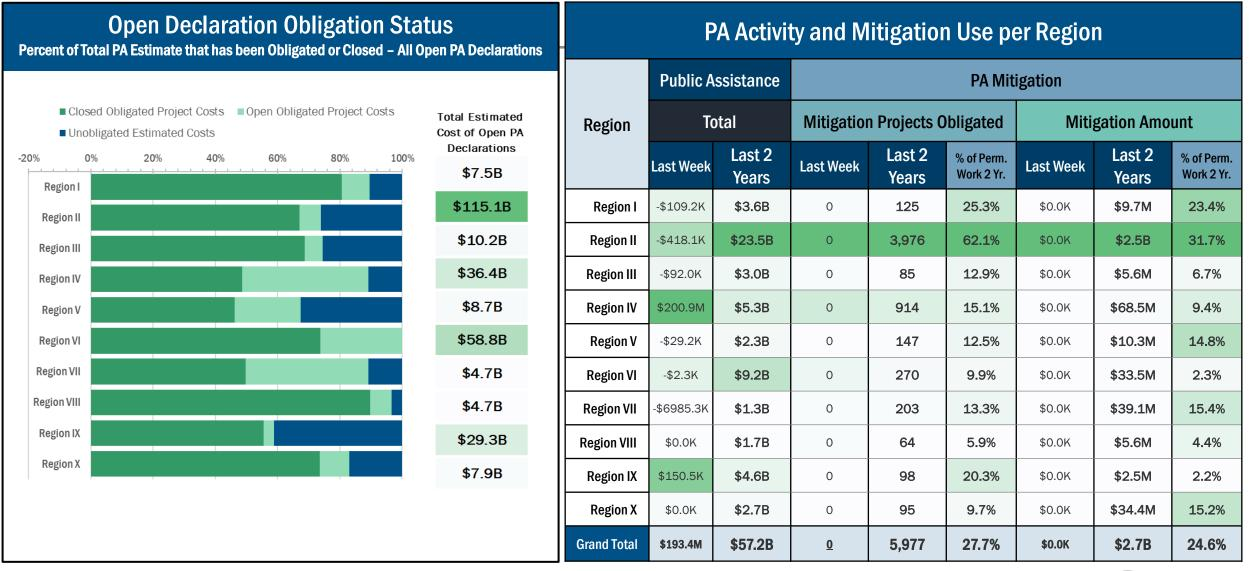
This Week's Largest PA Obligations						
DR-4734-FL Ida	Region IV	\$184.7M	Expedited Contractual Services Project			
DR-4734-FL Ida	Region IV	\$16.2M	Expedited Mutual Aid			
DR-4671-PR Fiona	Region II	\$592.7K	SPA - DR4671PR-MORO-Debris Removal (4) HFiona-100% Cost Share			
DR-4671-PR Fiona	Region II	\$442.6K	PRDOH Vector Control			
DR-4671-PR Fiona	Region II	\$434.4K	APP CERT - Emergency Work Complete- Materials (100 % Work Complete)			
DR-4340-VI Maria	Region II	\$244.9K	TMUZA10 - GM82968 - Temporary Trailer			

Most Active Declarations Per Amount Obligated in Past Week

Declaration	Region	Obligated Last Week	Total Obligated
DR-4734-FL Ida	Region IV	\$200.9M	\$200.9M
DR-4671-PR Fiona	Region II	\$1.8M	\$328.6M
DR-4340-VI Maria	Region II	\$244.9K	\$6.1B
DR-4569-CA Wildfire	Region IX	\$150.5K	\$199.6M
EM-3543-LA Sally	Region VI	-\$0.1K	\$6.4M
DR-4559-LA Hurricane	Region VI	-\$2.3K	\$2.4B
DR-4361-KY Severe Storm(s)	Region IV	-\$8.6K	\$22.6M
DR-4451-M0 Severe Storm(s)	Region VII	-\$27.7K	\$79.7M
DR-4363-IN Flood	Region V	-\$29.2K	\$12.1M
DR-4474-VT Severe Storm(s)	Region I	-\$34.3K	\$23.1M

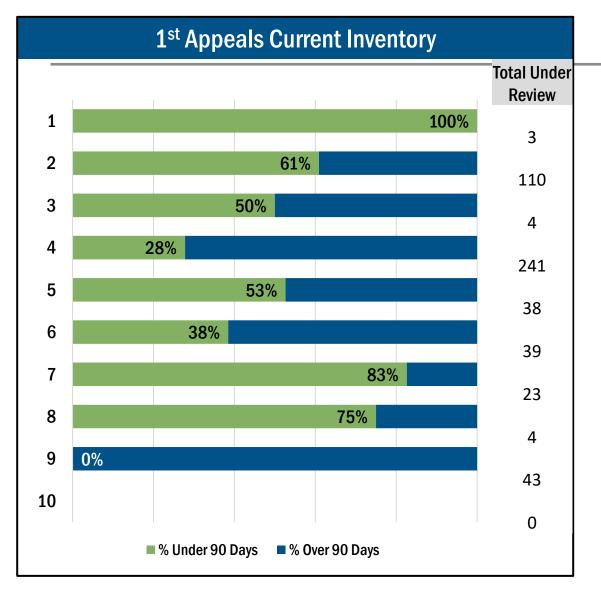


Public Assistance (PA) Grant Program Activity – per Region





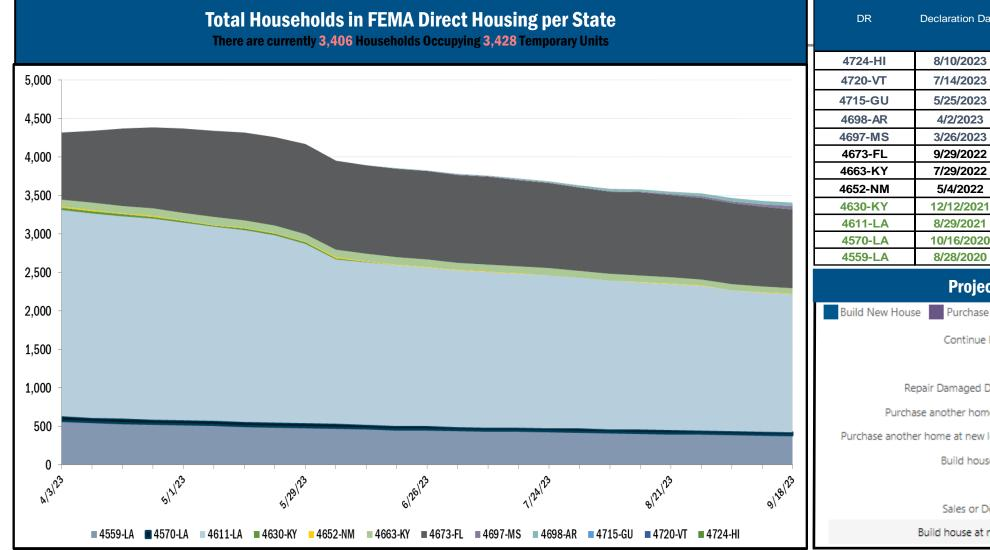
Public Assistance (PA) Appeals



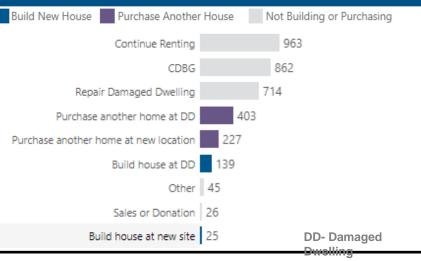
Pending 2nd Appeals Timeliness 5 35 Under 90 Days Over 90 Days



Direct Housing



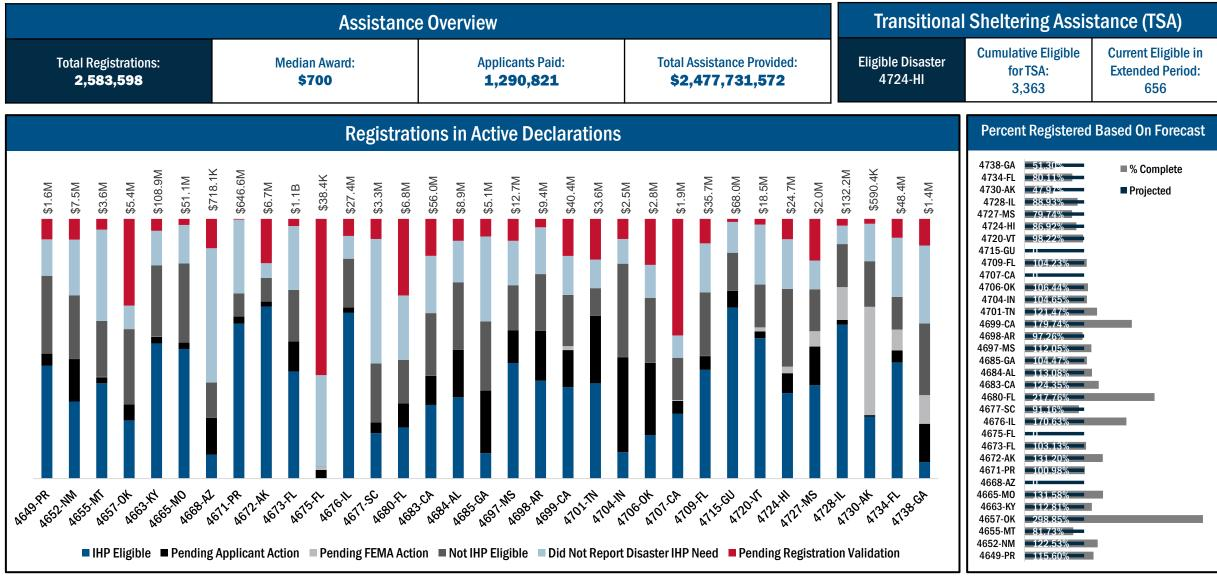
DR	Declaration Date	Assistance End Date	Current # of Hou in Direct Hou (Weekly Cha	ising
4724-HI	8/10/2023	2/10/2025	0	(0)
4720-VT	7/14/2023	1/14/2025	0	(0)
4715-GU	5/25/2023	11/25/2024	0	(0)
4698-AR	4/2/2023	10/2/2024	42	(0)
4697-MS	3/26/2023	9/26/2024	43	(11)
4673-FL	9/29/2022	3/29/2024	1026	(-8)
4663-KY	7/29/2022	1/29/2024	72	(-3)
4652-NM	5/4/2022	11/4/2023	5	(0)
4630-KY	12/12/2021	6/12/2023	0	(0)
4611-LA	8/29/2021	6/1/2023	1793	(-14)
4570-LA	10/16/2020	4/16/2022	38	(-1)
4559-LA	8/28/2020	2/28/2022	387	(-8)
	Projecte	ed Housing Pl	ans	



Survivor Engagement

			Weekly	Call Center	Activity					
			49,959 (2,0	87) Total /	Answered Ca	alls				
	7 Seconds (-1)	Average Speed of An	swer				99.8 (0.1%) Ans	wer Rate		
			Weekly Ca	II Center P	erformance					
		Actual C	alls (Offered)		Avera	ge Handle Time		Targeted Han	dle Time	
	Registration Intake:	11,958	(-2,098)		22:	32 Minutes		20 Minu	ites	
	Helpline:	38,109	(4,416)		11:	:21 Minutes		10 Minu	10 Minutes	
		Total Inspections Rep	orting for DR wit	th Open Regi	stration			D	SA Deployed	
DR	Declaration Date	Inspections Required	Assigned	Returned (W	eekly Change)	Pending	Percentage Complete		Registration	
4720-VT	7/14/2023	117	114	26	8	88	22.81%	1,20	Taken In	
4724-HI	8/10/2023	566	546	279	733	267	51.10%		Current Wee	
4727-MS	8/12/2023	116	115	13	36	102	11.30%			
4728-IL	8/15/2023	12,727	11,520	5,798	402	5722	50.33%	606	Staff Deploy	
4730-AK	8/23/2023	57	57	23	112	34	40.35%			
4734-FL	8/31/2023	7,873	7,428	4,507	5,958	2921	60.68%			
4738-GA	9/7/2023	2,328	2,266	1,809	1,695	457	79.83%		NUNRYMEN	
	Sum:	23,784	22,046	12,455	5,554	9591	45.20%	ch Center	(N) FEN	

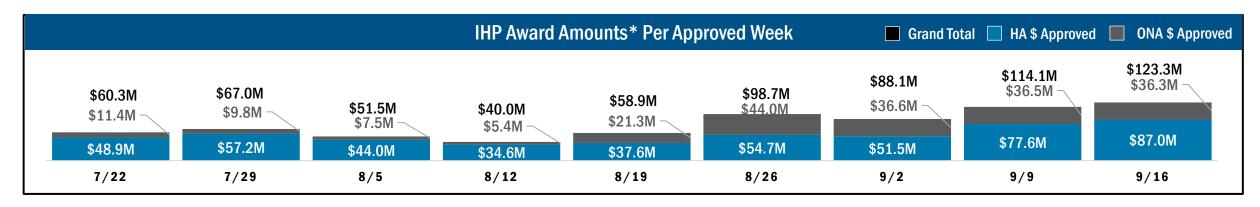
Individual Assistance (IA) Activity

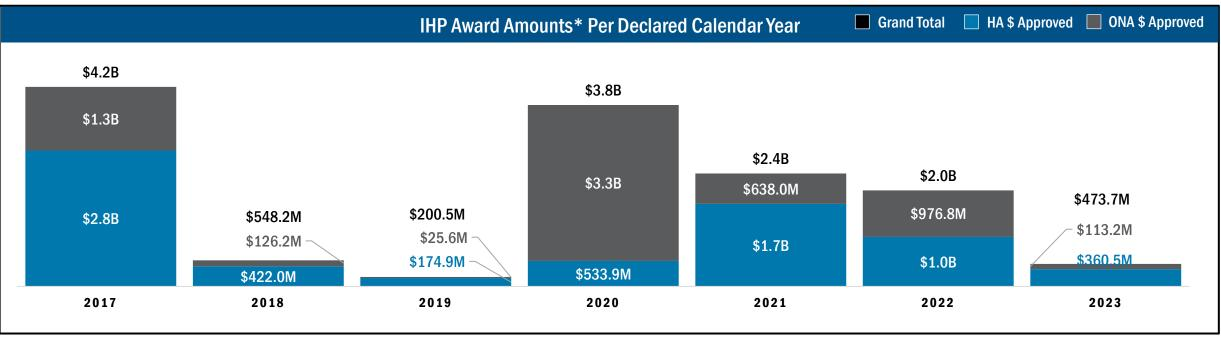


National Watch Center

FEM

Individual Assistance (IA) Activity





*IHP award amounts does not include covid dollars

National Watch Center





Helping people before, during, and after disasters.



Scan to subscribe to this briefing.