FEMA National Watch Center

Daily Operations Briefing

Friday, October 22, 2021 8:30 a.m. ET



National Current Ops / Monitoring

New Significant Incidents / Ongoing Ops None	Hazard Monitoring Tropical Activity: Eastern Pacific: Disturbance 1 – High (90%)
Disaster Declaration Activity None	Event Monitoring None



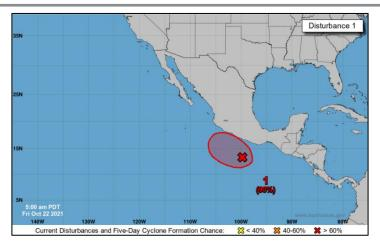
Tropical Outlook - Five Day

Central Pacific

No new tropical cyclones are expected during the next five days. 2-00 am HST Fit Oct 22 2021 175K 165W 155W 145W 125W

No significant activity

Eastern Pacific



Disturbance 1 (as of 8:00 a.m. ET)

- 250 miles S of Acapulco, Mexico
- Tropical depression or tropical storm could form later today
- Formation chance through 48 hours:
 High (90%); 5 days: High (90%)

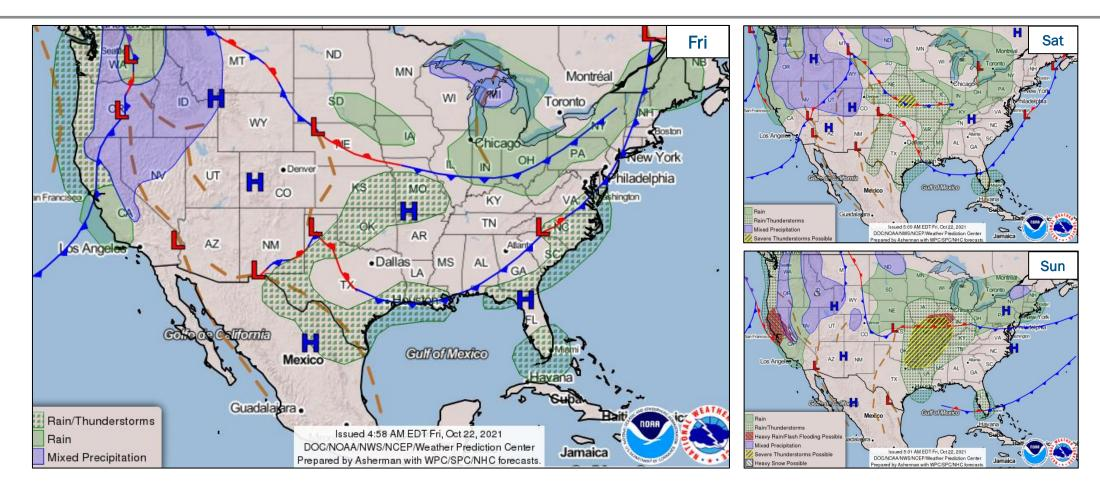
Atlantic



No significant activity

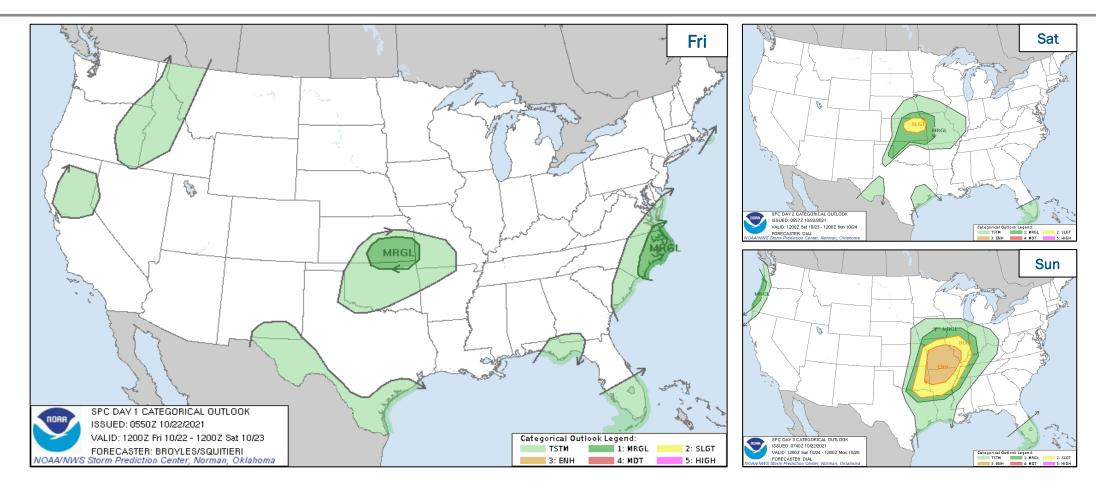


National Weather Forecast



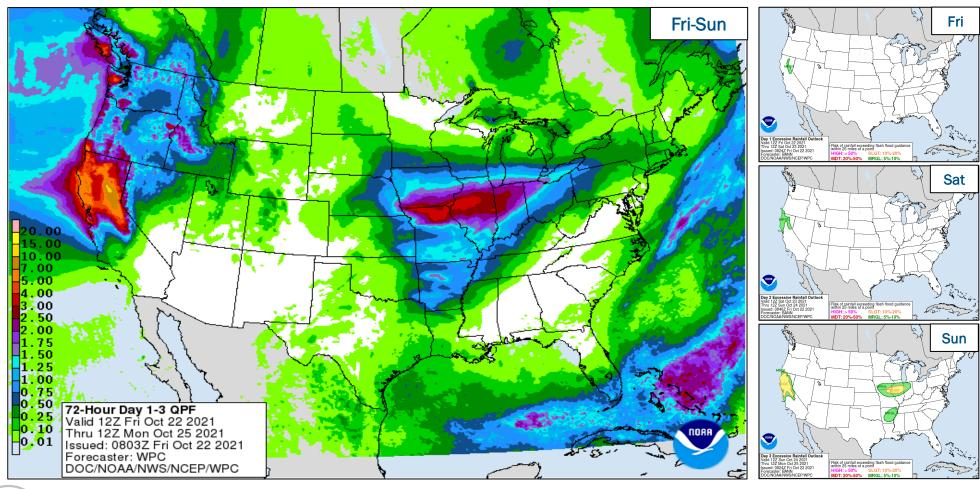


Severe Weather Outlook



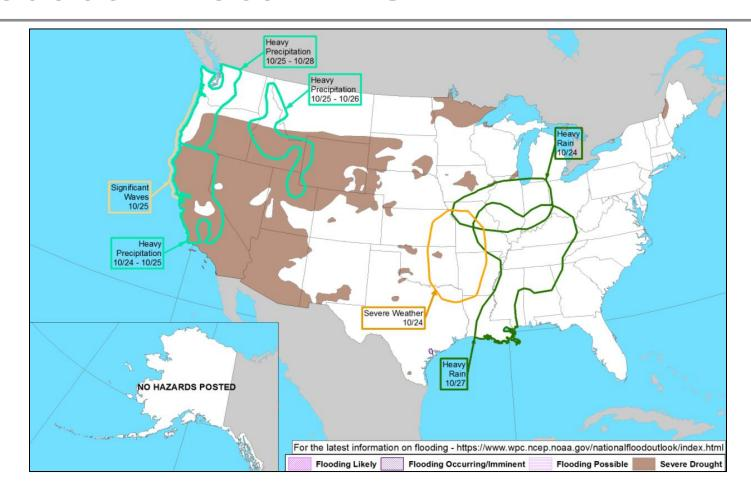


Precipitation & Excessive Rainfall





Hazards Outlook - Oct 24-28




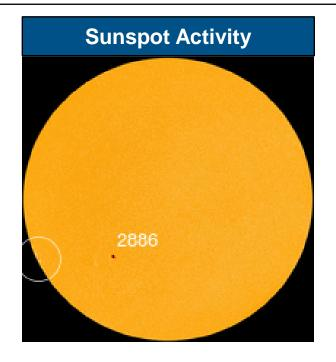


Space Weather Outlook

	Space Weather Activity	Geomagnetic Storms	Solar Radiation	Radio Blackouts
Past 24 Hours	None	None	None	None
Next 24 Hours	None	None	None	None

For further information on NOAA Space Weather Scales refer to: http://www.swpc.noaa.gov/noaa-scales-explanation
For further information on Sunspot Activity refer to: https://www.swpc.noaa.gov/phenomena/sunspotssolar-cycle







Joint Preliminary Damage Assessments

I RADIAN I	State /	Incident	IA	Number of (Ctart Fuel
	Location		PA	Requested	Complete
CT RI	lda	IA	8	8	9/27 - 10/20
	Sep 1	PA	8	1 (+1)	9/27 – TBD
	lda	IA	0	0	N/A
	Sep 1-2	PA	1	0	10/12 - TBD
VI NM	Severe Storms and Flooding	IA	0	0	N/A
	INIVI	Aug 12-16	PA	1	0



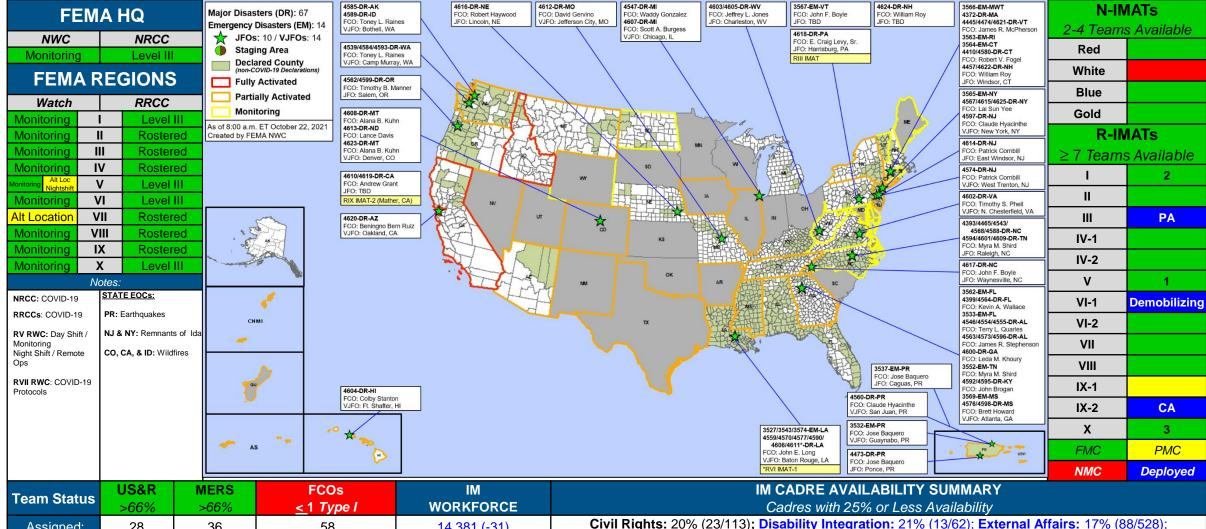
Declaration Requests in Process -7

State / Tribe / Territory - Incident Description	Туре	IA	PA	НМ	Requested
DE – Remnants of Hurricane Ida	DR	Х	Х	Х	Sep 17
MS - Hurricane Ida	DR	Х	Х	Х	Sep 29
VA – Severe Storm, Flooding, Landslides, and Mudslides	DR	Х	Х	Х	Sep 30
RLBCI* - Severe Storm, Straight-line Winds, and Tornadoes	DR	Х	Х	Х	Sep 30
NM – Severe Storms and Flooding	DR	Х	Х	Х	Oct 6
OR – Bootleg Fire	DR	Χ		Х	Oct 6
TX – Ongoing Border Crisis – Appeal	EM		Х		Oct 7

^{*}Red Lake Band of Chippewa Indians



FEMA Common Operating Picture



Team Status	US&R >66%	MERS >66%	FCOs <u><</u> 1 Type I	IM Workforce
Assigned:	28	36	58	14,381 (-31)
Unavailable	8	0	2	3,108 (-2)
Deployed:	0	0	52 (-2) (26 (-2) FCOR)	7,445 (-32)
Available:	20	36	4 (+2)	27% / 3,828 (+3)

Civil Rights: 20% (23/113); Disability Integration: 21% (13/62); External Affairs: 17% (88/528); Environmental Planning and Historic Preservation: 24% (205/852); Field Leadership: 9% (14/153); Hazard Mitigation: 15% (201/1,342); Human Resources:13% (26/195); Information Technology: 24% (149/612); Logistics: 25% (357/1,435); National Disaster Recovery Support: 24% (66/270); Operations: 14% (53/377); Public Assistance: 20% (573/2,837); Planning: 14% (66/459); Safety: 14% (12/84); Security: 18% (24/137)



Helping people before, during, and after disasters.



Scan to subscribe to this briefing.