

FEMA

Daily Operations Briefing Tuesday, May 19, 2020

8:30 a.m. ET

National Current Operations & Monitoring



Significant Incidents or Threats:

- COVID-19
- Severe thunderstorms possible Northern Rockies to Northern Plains
- Heavy rain and flash flooding possible Southeast and Mid-Atlantic to Tennessee and Ohio Valleys
- Critical fire weather Southwest to Central Great Basin and Central/Southern Rockies

Tropical Activity:

Atlantic – Tropical Storm Arthur

Declaration Activity:

FMAG approved – East Desert Fire, AZ

East Desert Fire – AZ



Fire Name	FMAG # Acres		Percent	Evacuations	Struct	ures (Homes / 0	Fatalities /	
(County, ST)	FINIAG #	Burned	Contained	Evacuations	Threatened	Damaged	Destroyed	Injuries
East Desert Fire (Maricopa County, AZ)	5310-FM-AZ	1,492	50%	M: 150 V: 0	100 homes	0/0	0/0	0/0

Evacuations: M = Mandatory / V = Voluntary

Situation:

- Fire began on May 17 in Maricopa County, AZ
- Threatening homes in the community of Cave Creek (pop. 5,015), homes, commercial downtown, desert and riparian habitats, and cultural and historical site
- Mandatory evacuations in effect
- No injuries or fatalities reported
- FMAG approved on May 18

Response:

- AZ EOC at Full Activation (COVID-19)
- Region IX RWC at Steady State, continues to monitor
- NWC at Steady State, continues to monitor



COVID-19 Update

<u>Situation:</u> FEMA and federal partners continue to support COVID-19 response operations. Nationwide testing: 10,847,778 cumulative as of May 18.

Operational Task Forces:

Community Based Testing Sites:

- 194,529 (+2,588) samples collected at CBTS locations since Mar 20
- 274,037 (+13,066) tests processed by Private-Partnership Testing Sites since Apr 5

Lifelines Impacts:

Health and Medical Lifeline

Public Health:

- Testing: FEMA has delivered 4.73 (+.53) million swabs and 2.89 (+.39) million media across all states and territories and delivered 130k swabs and media to other federal partners
- Personal Protective Equipment: FEMA Region IX is coordinating donation of PPE for distribution to tribes/states based on unmet needs; first round of shipments will be sent this week to Pascua Yaqui Tribe and Tohono O'odham Nation (AZ) and Southern Indian Health Council (CA)

Other Domestic Lifelines

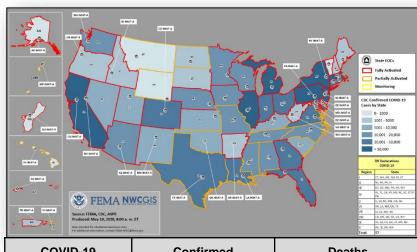
Safety & Security:

 AZ/CA: Growing concern of potential surge of COVID-19 infected legal/illegal crossings as COVID-19 cases in Mexico rise: 45,032 (+2,437) confirmed cases and 4,767 (+290) fatalities

Transportation:

 TSA issued guidance to frontline employees to conduct routine cleaning and disinfecting of frequently touched surfaces and security screening equipment at checkpoints





COVID-19	Confirmed	Deaths
United States	1,496,718 (+21,688)	90,150 (+901)
Worldwide	4,618,821 (+93,324)	311,847 (+4,452)

(FEMA SLB COVID-19, May 18)

Response:

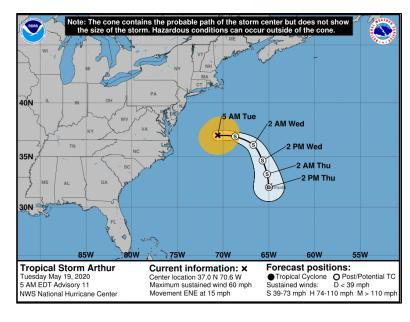
- · FEMA NRCC activated to Level I; all FEMA RRCCs activated
- 28 FEMA IMAT-A teams deployed (24 actual/ 4 virtual) to states/territories/tribal nations; LNOs deployed to 37 states/territories/tribal nations
- 57 Major Disaster Declarations approved; All State / Territory EOCs activated
- 49,128 (+1,534) FEMA, DoD, HHS, VA, and CDC personnel deployed / activated; 3,123 (-13) FEMA employees deployed

Tropical Outlook – Atlantic



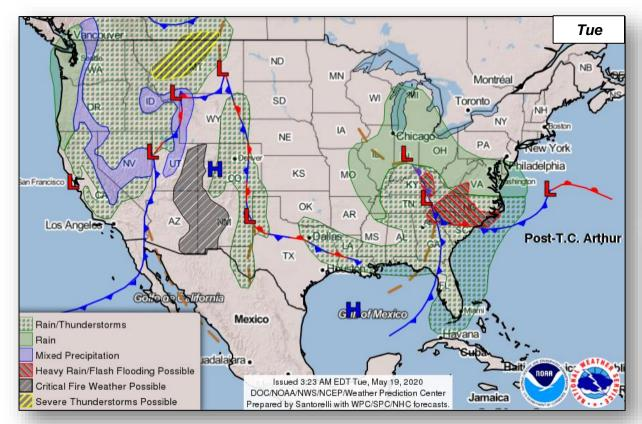
Tropical Storm Arthur (Advisory #11 as of 5:00 a.m. ET)

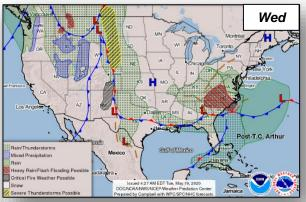
- Located 300 miles ENE of Cape Hatteras, NC
- Moving ENE at 15 mph
- A turn east is expected this morning, then is forecast to slow down and turn south in another day or so
- Maximum sustained winds 60 mph
- Forecast to become post-tropical later today and to dissipate by the end of the week
- Tropical-storm-force winds extend 140 miles
- Swells are expected to affect portions of the Mid-Atlantic and southeast U.S. coasts during the next day or two. These swells could cause life-threatening surf and rip current conditions
- There are no coastal watches or warnings in effect

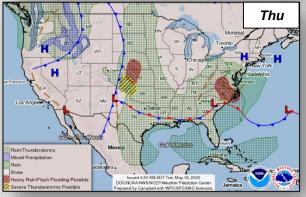


National Weather Forecast



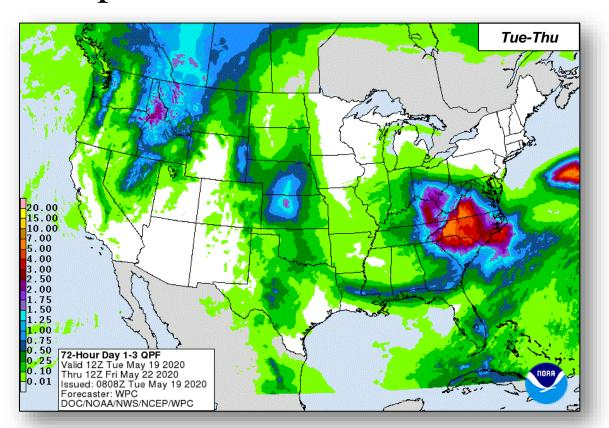


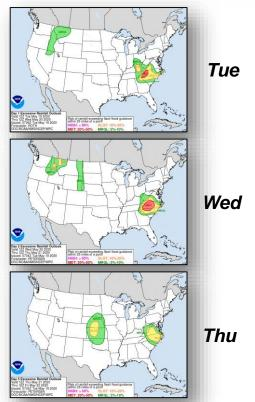




Precipitation & Excessive Rainfall

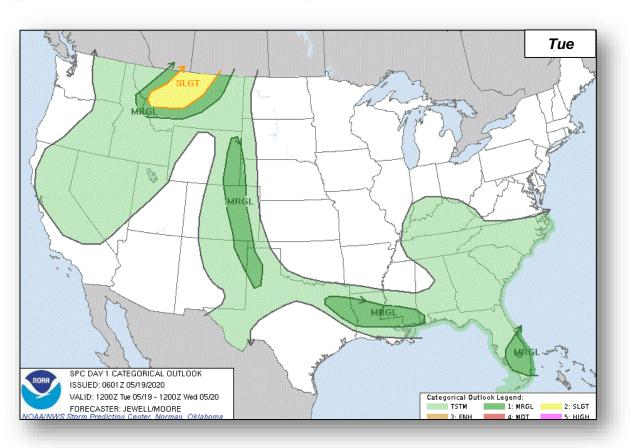


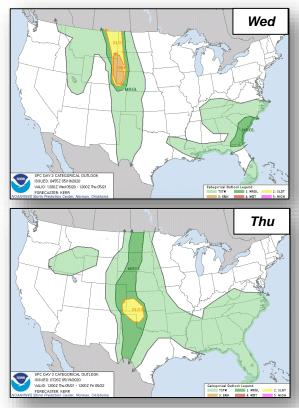




Severe Weather Outlook

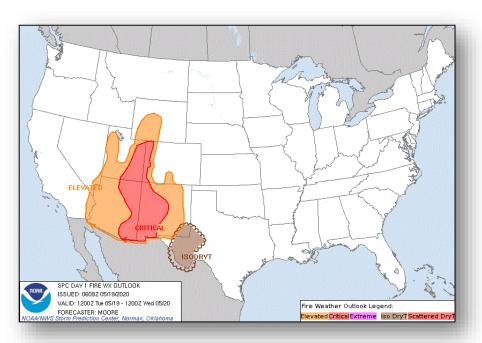


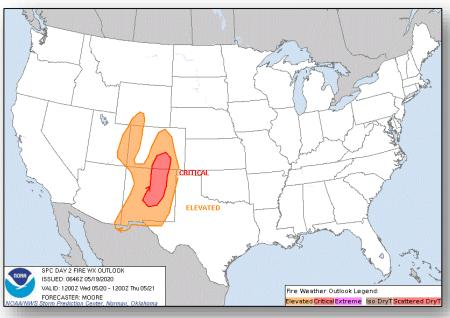




Fire Weather Outlook



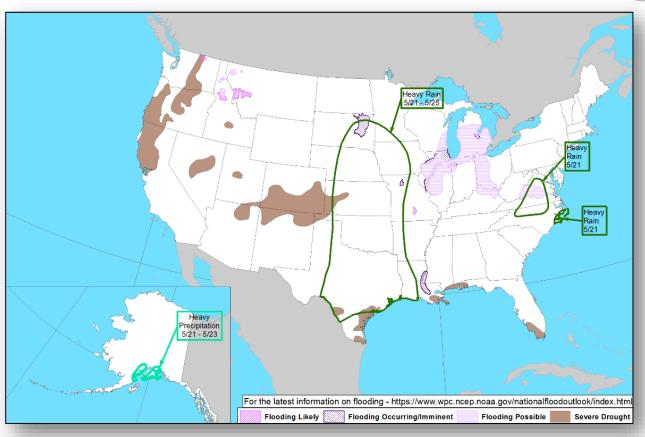




Today Tomorrow

Hazards Outlook – May 21-25







Space Weather



	Space Weather Activity	Geomagnetic Storms	Solar Radiation	Radio Blackouts	
Past 24 Hours	None	None	None	None	
Next 24 Hours	None	None	None	None	

For further information on NOAA Space Weather Scales refer to: http://www.swpc.noaa.gov/noaa-scales-explanation





Joint Preliminary Damage Assessments



Davies	State /	Front	IA/DA	Number of	Ctout Fuel	
Region	Location	Event	IA/PA	Requested	Completed	Start – End
		Severe Storms, Strong Winds, Tornadoes, and Hail	IA	0	0	N/A
	A.I.	Apr 19	PA	10	0	5/15 – TBD
	AL	Severe Storm	IA	0	0	N/A
		Apr 12		7	2 (+2)	5/14 – TBD
IV	MS	Severe Storms, Flooding, Tornadoes, and Straight-		0	0	N/A
		line Winds Apr 22-23	PA	11	3	5/14 – TBD
	TN	Severe Storms May 3-4		0	0	N/A
				19	0	5/14 – TBD
	AD	Severe Storms Apr 4		8	8 (+8)	5/1 – 5/16
\ \/\	AR			11	0	5/1 – TBD
VI	TV	Tornado Apr 22		5	5 (+5)	4/30 – 5/15
	TX			0	0	N/A
\/II	МО	Severe Storms	IA	0	0	N/A
VII	MO	May 3-4	PA	19	0	5/14 – TBD

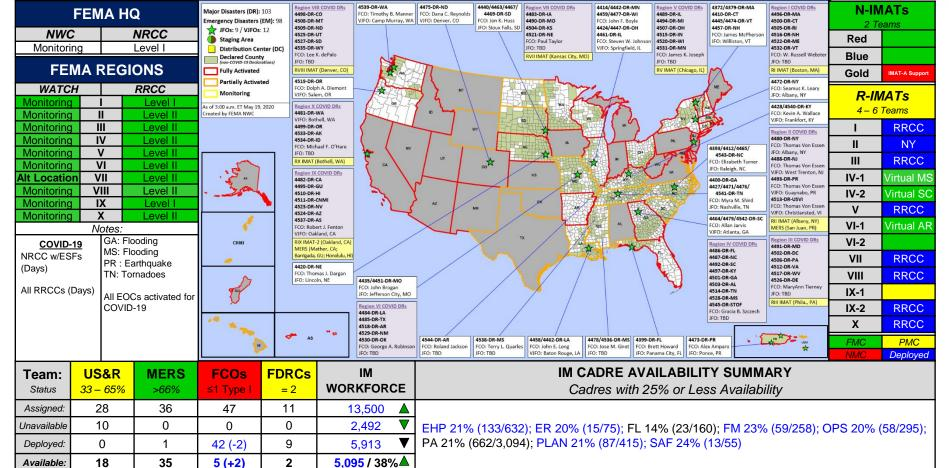
Declaration Requests in Process – 4



State / Tribe / Territory – Incident Description	Туре	IA	PA	НМ	Requested
AL – Severe Storms and Flooding	DR		Х	Х	Apr 25
HI – Severe Storms and Flooding	DR		Х	Х	Apr 27
TX – Severe Storms, Straight-line Winds, and Tornadoes (Appeal)	DR		Х	Х	Apr 27
UT – Earthquake and Aftershocks	DR	Х	Х	Х	May 15

FEMA Common Operating Picture

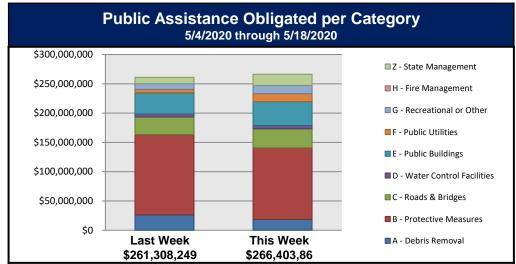




Public Assistance Grant Program



		PA Project Worksheets Obligated in past week, as of 5/18/20 at 1500 EDT									
	Emerger	ncy Work			Permanent '	Work					
PA Category	A - Debris Removal	Control F - Public Utilities					H - Fire Managemen t	Z - State Management	Total		
Number Of PWs Obligated	62	98	208	18	131	32	82	0	111	742	
Federal Share Obligated	\$18,398,602	\$122,315,247	\$32,552,189	\$5,636,664	\$40,872,864	\$13,626,166	\$13,978,383	\$0	\$19,023,750.07	\$266,403,864.37	



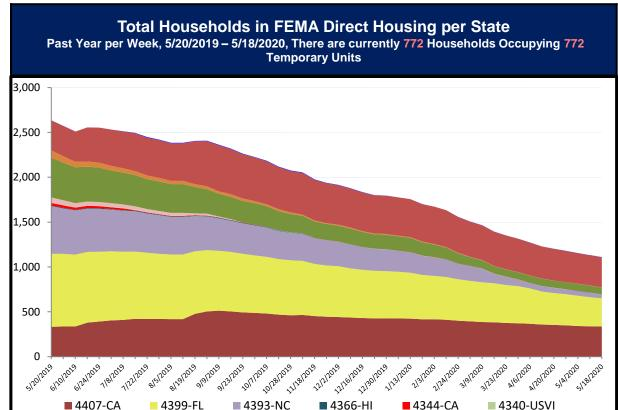
This weeks PA Highlights

- In 4485 TX
 - \$57 Million obligated for Category B –
 Protective Measures
- In 4482 CA
 - \$32 Million obligated for Category B –
 Protective Measures
- In 4498 CO
 - \$15 Million obligated for Category B –
 Protective Measures



Direct Housing





		AND SEC	
DR	IA Declaration Date	Program End Date	Current # of Households in Direct Housing
			(Weekly Change)
4421-IA	3/23/2019	9/23/2020	1 (0)
4407-CA	11/12/2018	5/12/2020	336 (-2)
4399-FL	10/11/2018	4/11/2020	314 (-10)
4393-NC	9/14/2018	3/14/2020	42 (-10)
4344-CA	10/10/2017	7/10/2019	0 (0)
4339-PR	9/20/2017	9/20/2019	1 (0)
4332-TX	8/25/2017	8/25/2019	76 (0)
4277-LA	8/14/2016	4/30/2019	2 (0)





Individual Assistance Activity



										AND SE-
	Individuals and Ho						IHP App	oved pe	r Categor	y in the Past
		In Pa	st 7 Days	Cum	ulative					
		Applicants	Amount Approved	Applicants	Amount		2 We	eks - 5/4/2	2020 through	5/18/2020
		Approved		Approved	Approved					
		red 01-16-2020	End Of Reg Perio							
	Housing Assistance	298	\$2,394,178.79		\$39,454,512.78					
0	Other Needs Assistance	64	\$38,752.15		\$1,840,562.39	¢c 000 000				
Open Registration Period	Total IHF		32,930.94		05,075.17	\$6,000,000				
Period	Average IHF			HA	8,498 ONA					
	Total Max Grants			250	ONA					
		red 04-03-2020	End Of Reg Perio		0					
	Housing Assistance		\$190,700.36		\$976,763.77					= Haveina - Dantal
	Other Needs Assistance	4	\$6,437.26		\$103,492.31	\$5,000,000 -		<u> </u>		Housing - Rental
Open Registration	Total IHF		7,137.62		0,256.08					
Period	Average IHF		7,107.02		0,732					
7 004	Average iii			HA	ONA					■ Housing - Repair/Replace
	Total Max Grants			1	0					= riousing repair/replace
		red 04-16-2020	End Of Reg Perio	d 06-15-2020		\$4,000,000 -				
	Housing Assistance		\$483,703,23		\$2,102,642,10	\$4,000,000				
	Other Needs Assistance		\$118,824.08	220	\$554,484,29					Housing - Other
Open Registration	Total IHF		2,527.31		7,126.39					
Period	Average IHF			\$6	5,080					
				HA	ONA					Other Needs - Personal
	Total Max Grants			0	0	\$3,000,000 -				
		red 04-24-2020	End Of Reg Perio							Property
	Housing Assistance	32	\$90,487.02		\$695,313.87					
	Other Needs Assistance	13	\$37,088.44	78	\$213,948.17					Other Needs -
Open Registration	Total IHF		7,575.46		,262.04					Medical/Dental
Period	Average IHF				3,869	\$2,000,000 -				——
				HA	ONA	Ψ=,000,000				Other Needs -
	Total Max Grants		E 10/D D 1	0	0					
		red 05-01-2020	End Of Reg Perio		CO74 070 00					Transportation
	Housing Assistance Other Needs Assistance	85 43	\$381,940.36 \$100,037.70	195 71	\$974,076.66 \$174,905.60					
Open Registration			1,978.06		8,982.26	ć4 000 000				Other Needs - Other
Period	Average IHF		1,976.00		5,524	\$1,000,000 -				
renou	Average inf			HA	ONA					
	Total Max Grants			0	0					
	10 Declarations IHP Programmatica		ed Registration *							
	Housing Assistance		\$226,819.01							
Other IHP Active	Other Needs Assistance		\$47,926.72			\$0 -				
	Total IHF		4,745.73			·				
	1000	, , , , , , , , , , , , , , , , , , , ,	,							
	Total IHP Approved in Past Week	\$4,1	16,895.12							



FEMA's mission is helping people before, during, and after disasters.