

FEMA

Daily Operations Briefing Saturday, March 24, 2018 8:30 a.m. EDT

Significant Activity – Mar 23-24



Significant Events: None

Tropical Activity: Western Pacific – No activity affecting U.S. interests

Significant Weather:

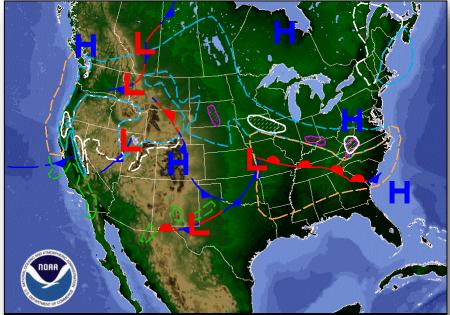
- Heavy Snow/Heavy Mixed Precipitation Northern Plains to the Ohio/Tennessee valleys and Mid-Atlantic
- Heavy Mountain Snow CA and OR
- Critical/Elevated Fire Weather/Red Flag Warnings AZ, NM, TX, CO, and FL
- Space Weather: Past 24 hours: None; Next 24 hours: Minor, G1 Level geomagnetic activity likely

Earthquake Activity: No significant activity

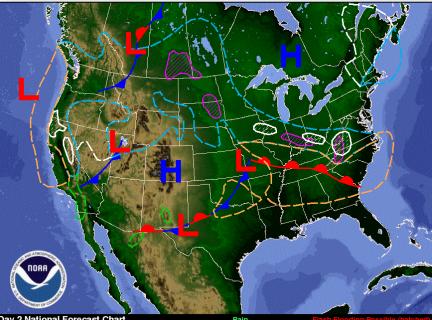
Declaration Activity: None

National Weather Forecast





Today



Day 1 National Forecast Chart Valid Sat, Mar 24, 2018, issued 5:16 AM EDT DOC/NOAA/NWS/NCEP/Weather Prediction Center Prepared by Hurley with WPC/SPC/NHC forecasts

Rain Rain and T'Storms Rain and Snow Snow

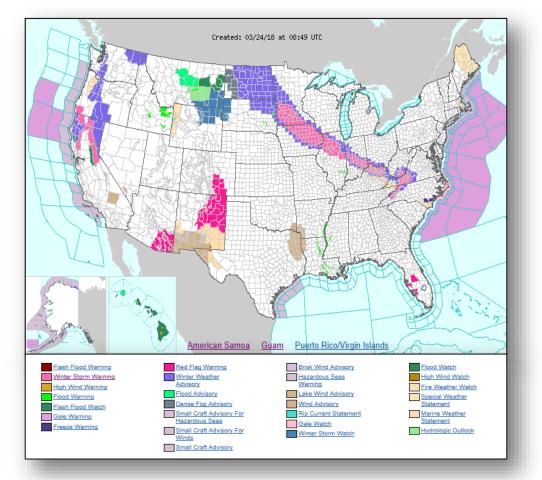
Flash Flooding Possible (hatched) is Severe T'Storms Possible (hatched) Freezing Rain Possible (hatched) Heavy Snow Possible (hatched) Day 2 National Forecast Chart Valid Sat, Mar 24, 2018, issued 5.08 AM EDT Fri, Mar 23, 2018 DOC/NOAA/NWS/NCEP/Weather Prediction Center Prepared by Mcreynolds with WPC/SPC/NHC forecasts

Rain Rain and T'Storms Rain and Snow Snow Flash Flooding Possible (hatched) Severe T'Storms Possible (hatched) Freezing Rain Possible (hatched) Heavy Snow Possible (hatched)

Tomorrow

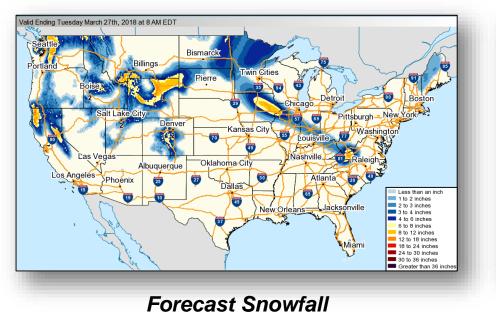
Active Watches and Warnings





Winter Precipitation Outlook







Forecast Ice Accumulation

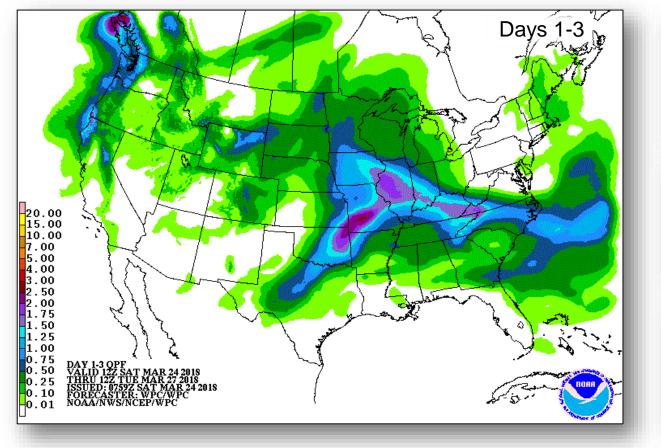
Precipitation Forecast

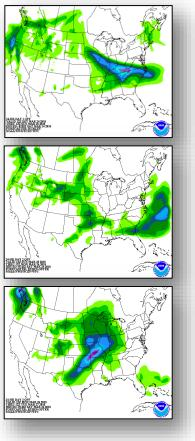


Day 1

Day 2

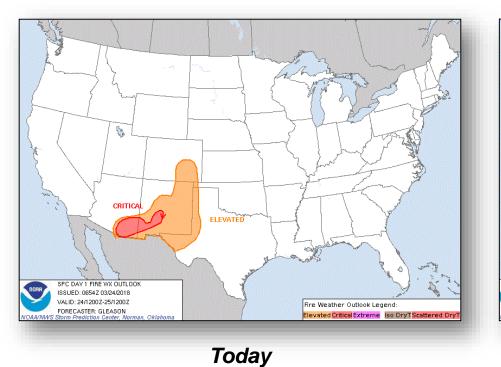
Day 3





Fire Weather Outlook



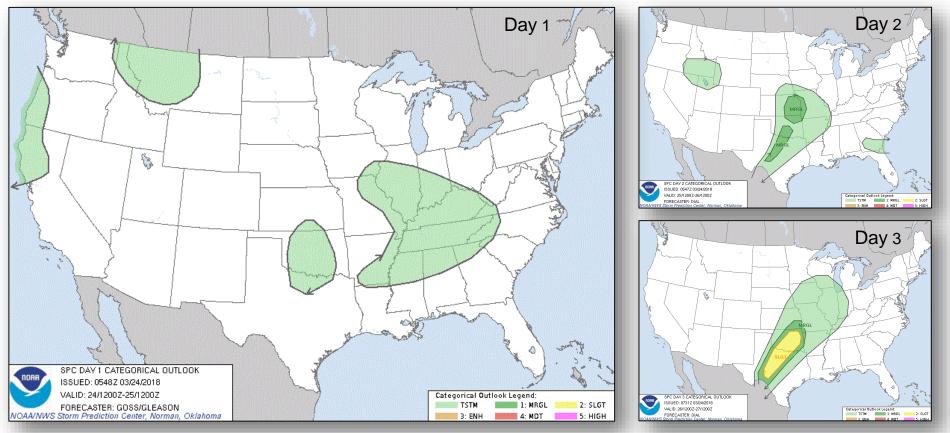


8 ELEVATED CRITICA SPC DAV 2 FIRE WX OUTLOOK NORR ISSUED: 0654Z 03/24/2018 VALID: 25/1200Z-26/1200Z Fire Weather Outlook Legend: FORECASTER: GLEASON NOAA/NWS Storm Prediction Center, Norman, Oklahoma Elevated Critical Extreme Iso DryT Scattered DryT

Tomorrow

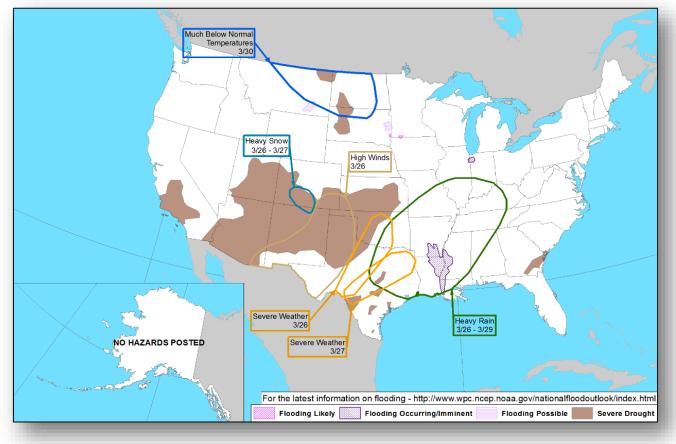
Severe Weather Outlook





Hazards Outlook – Mar 26-30





Joint Preliminary Damage Assessments



Region	State /	Event	IA / PA	Number of Counties		Start – End
	Location	Event		Requested	Completed	Start – Enu
	MA	Nor'easter		7	7	3/12 – 3/20
		March 2-4, 2018	PA	9	0	3/15 – TBD
I	NH ME	Coastal Storm and Flooding	IA	0	0	N/A
		March 2-3, 2018	PA	1	0	3/15 – TBD
		Severe Storm March 2-4, 2018	IA	0	0	N/A
			PA	1	0	3/21 – TBD
IV	KY	Flooding February 21, 2018	IA	6	4	3/19 – TBD
			PA	34	13	3/19 – TBD
V	IN	Flooding February 14 – March 4, 2018	IA	9	3	3/19 – TBD
			PA	36	0	3/19 – TBD

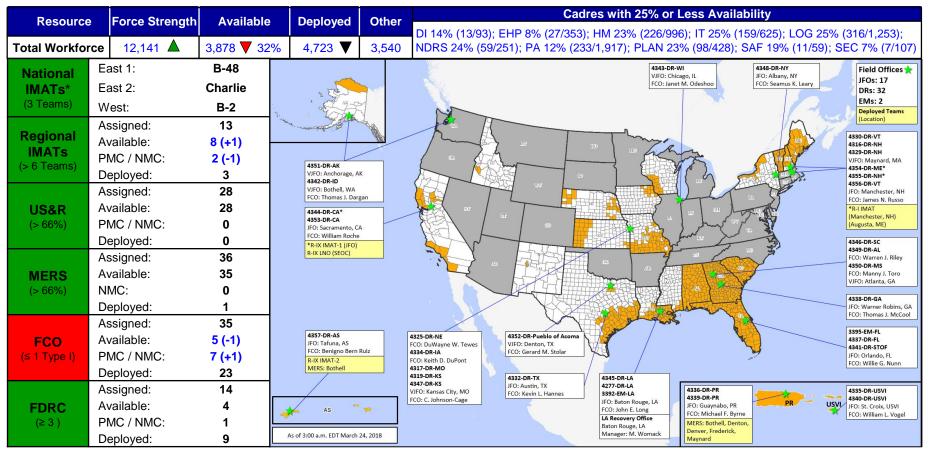
Disaster Requests & Declarations



Declaration Requests in Process	Requests APPROVED (since last report)	Requests DENIED (since last report)				
4	IA	PA	нм	Date Requested	0	0
AK – DR Severe Storm		х	x	January 25, 2018		
MT – (Appeal) Wildfires		х	х	January 26, 2018		
KY – DR Severe Storm, Flooding, Landslides & Mudslides		х	х	March 8, 2018		
WV – DR Severe Storm, Flooding, Landslides & Mudslides		х	x	March 16, 2018		

Readiness – Deployable Teams and Assets





* B-2 Status: Assemble ≤ 2-hrs, On Site ≤ 18-hrs; B-48 Status: Assemble and deploy ≤ 48hrs; Charlie Status: No team assemble time requirement

FEMA Readiness – Activation Teams



Resource	Status	Total	Status	Activated Team	Activation Level	Activation Times	Reason / Comments
NWC		5	Steady State				
NRCC		2	Available				
HLT		1	Available				
RWCs/MOCs		10	Steady State				
RRCCs		10	Available				

Backup Regions: VIII, V, & III



FEMA's mission is helping people before, during, and after disasters.