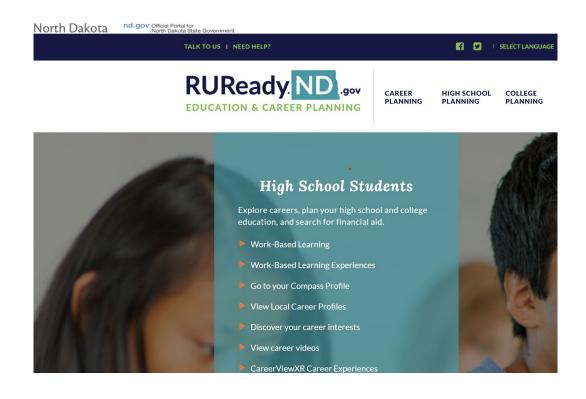


Quick Review of the 4-Year Rolling Plan

- The 4-year rolling plan is a requirement for Choice Ready and needed for every student
- It should be reviewed twice/year with a student from 8th grade through 12th grade
- Includes:
 - Classes a student is planning to take through school
 - Activities they may want to try
 - High level overview of student's plans after graduation
- Choice Ready requires the last date the plan was reviewed with the student
- No specific format needed to capture, so every school does different
 - Spreadsheets
 - PDF
 - RUReady Course of Study
 - Compass
- More guidance here: https://www.nd.gov/dpi/sites/www/files/documents/Division%20of%20SS%26I/ESSA/Choice%20Ready/FourYearRollingPlan.pdf

Getting to Compass

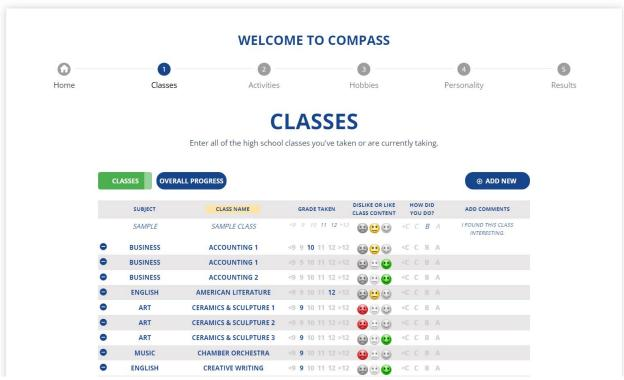
- Students access Compass through RUReady.ND.gov
- Student updates their profile throughout high school, starting in 8th grade
- A school's course list is loaded into Compass so students see your school's classes





How Compass Supports the 4-Year Rolling Plan





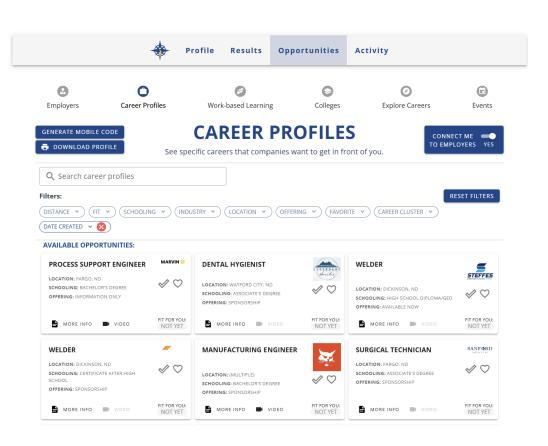
- Students add classes they've taken or going to take
- Students add additional information if needed
- Same process for Activities, Hobbies, and Personality
- Plan can be modified as student progresses through high school
- Students can print out plan
- Can be shared with parents, reviewed with school professionals through RUReady

Compass Delivers Other Benefits

In addition to storing the 4-year rolling plan, Compass uses that information to provide information on:

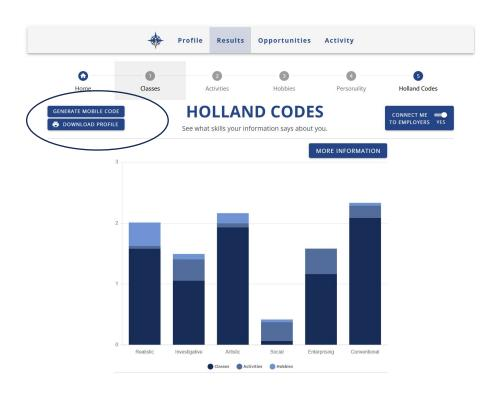
- Holland Codes
- Suggested Careers
- Local Career Profiles
- Regional College Information
- Work Based Learning Opportunities
- Events

HOLLAND SCORES See what skills your information says about you. YOUR HOLLAND SCORES © EXPLORE CAREERS WORK-BASED LEARNING © EVENTS © Realistic Investigative Artistic Social Enterprising Conventional

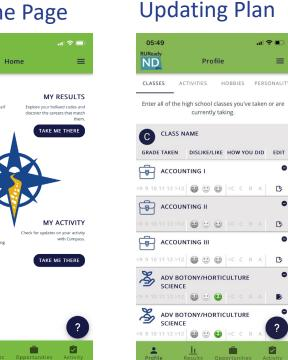


4-Year Rolling plan on Mobile for Students

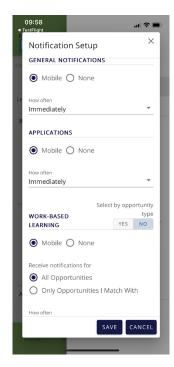
- Student can update profile, browse opportunities, sign up for notifications.
- Notifications sent for new opportunities, matches, etc. Student chooses rhythm.
- Requires student to first be logged into RUReady.nd.gov to get a mobile code







Notification Choices



Modifying the Course List

- You as an administrator can manage your school's course list, including:
 - Adding new classes
 - Renaming classes
 - Deactivating or activating classes
 - Adding credits
- Access through the Compass Console (In Professional Center, go to Work-based Learning, Compass Console)
- Initial Course List will be pre-populated using a PowerSchool export
- School courses are all mapped to the Master State Course List using MIS03 Codes



Next Steps

- Work with us to make sure your course list is up to date
 - Contact at patrick@goldenpath.net or derek@goldenpath.net
- Use training video for students at https://www.youtube.com/watch?v=9eJT0UacbMY
- Add credits to each class

What's coming:

- High level credit estimates
- Exploring Choice Ready exports for other things (volunteering, etc.)
- Reminder notifications for students who haven't completed the plan