## STATE BOARD OF LAND COMMISSIONERS

March 21, 2023 Trust Land Revenue

## **Timber Sales**

During February 2023, the Department of Lands sold seven endowment timber sales at auction. Four sales had competitive bidding. The net sale value represents a 9% up bid over the appraised value.

The final fiscal year 2022 timber sale sold successfully. On its third attempt at auction, Wildcat Cedar sold as appraised to Stella-Jones on February 28th.

TIMBER SALE AUCTIONS										
Sale Name	Area	Sawlog MBF	Cedar Prod MBF	Pulp MBF	Appraised Net Value	Sale Net Value	Net \$/MBF	Purchaser		
Roundup	POL	4,210			\$ 1,349,260.00	\$ 1,349,260.00	\$320.49	IFG Timber LLC		
Deep Clean Cedar	POL	1,005			\$ 429,738.00	\$ 448,871.00	\$446.64	IFG Timber LLC		
Twisted Cedar	SJ	5,935	180		\$ 1,842,799.50	\$ 1,842,799.50	\$301.36	Stella-Jones		
Whiskey 7	CLW	710			\$ 167,704.50	\$ 171,892.00	\$242.10	IFG Timber LLC		
Democrat Ridge	CLW	8,510			\$ 917,558.00	\$ 1,412,461.00	\$165.98	IFG Timber LLC		
Doug Fir										
Meadows	POL	4,095			\$ 737,088.50	\$ 885,185.00	\$216.16	IFG Timber LLC		
Wildcat Cedar	PL	7,190	265		\$ 1,668,745.00	\$ 1,668,745.00	\$223.84	Stella-Jones		
Endowment		31,655	445	0	\$ 7,112,893.50	\$ 7,779,213.50	\$242.34			

PROPOSED TIMBER SALES FOR AUCTION											
Sale Name	Sale Name Volume MBF			Area	Estimated Auction Date						
North Operations											
Davies Glades Cedar	16,660	\$	3,624,286.00	St. Joe	3/1/2023						
Cherry Pit	5,485	\$	1,396,253.00	POND	3/22/2023						
Muddy Water Cedar	4,000	\$	1,265,796.50	PL	3/23/2023						
Mineral Flats	6,050	\$	2,011,734.00	PL	3/23/2023						
TOTALS	32,195	\$	8,298,069.50								
South Operations											
Fools Gold Ton	4,305	\$	439,117	PAY	3/2/2023						
West Mud Ton	1,680	\$	247,550	PAY	3/21/2023						
Big Cat OSR Cedar	715	\$	147,845	MC	3/29/2023						
TOTALS	6,700	\$	834,512								

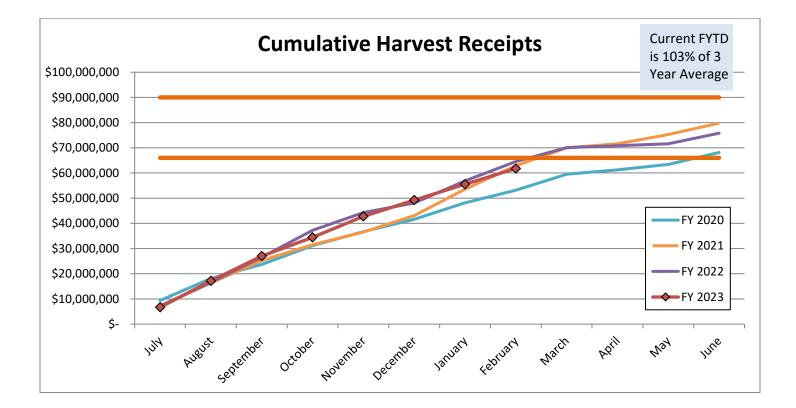
VOLUME UNDER CONTRACT as of February 28, 2023									
Public School Pooled Total 3 Year Avg									
Active Contracts			145	163					
Total Residual MBF Equivalent	312,648	150,159	462,807	535,286					
Estimated residual value	\$90,659,120	\$44,950,401	\$135,609,521	\$137,892,411					
Residual Value (\$/MBF)	\$289.97	\$299.35	\$293.02	\$257.61					

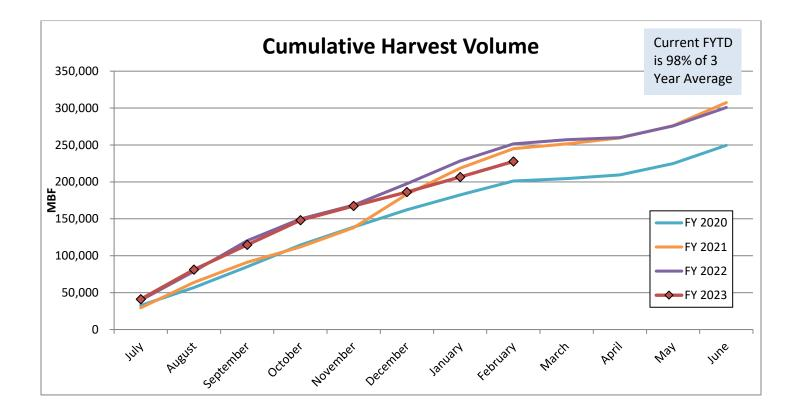
А

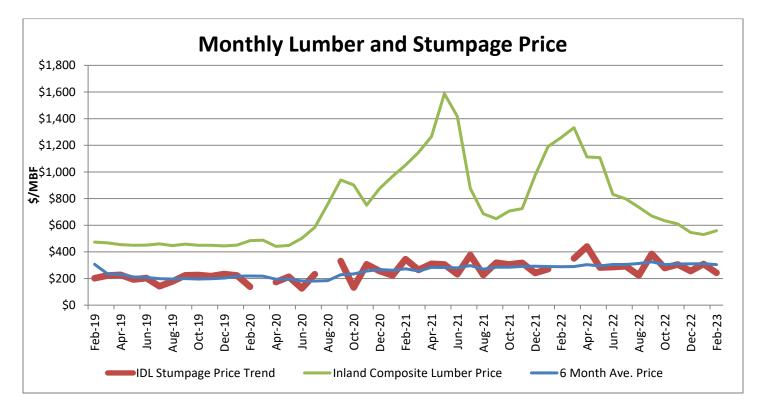
	TIMBER HARVEST RECEIPTS										
	February				FY to date			March Projected			
	Stumpage		Interest		Н	arvest Receipts		Stumpage	Interest		
Public School	\$	3,310,462.24	\$	281,701.40	\$	37,624,454.58	\$	2,692,531.91	\$	195,879.68	
Pooled	\$	2,535,971.65	\$	126,187.45	\$	24,143,687.45	\$	3,127,962.24	\$	174,533.63	
General Fund	\$	0.31	\$	0.00	\$	244.08	\$	0.31	\$	0.00	
TOTALS	\$	5,846,434.20	\$	407,888.85	\$	61,768,386.11	\$	5,820,494.46	\$	370,413.31	

		MBF Saw	log		Number Poles		
	Public School	Pooled	All Endowments	Public School	Pooled	All Endowments	
Sold as of February 28, 2023	87,015	30,188	117,203	7,789	191	7,980	
Currently Advertised	39,854	12,696	52,550	1,122	178	1,300	
In Review	26,633	13,146	39,779	6,502	2,058	8,560	
Did Not Sell*	0	0	0	0	0	0	
TOTALS	153,502	56,030	209,532	15,413	2,427	17,840	
FY2023 Sales Plan			326,000			20,000	
Percent to Date			64%			89%	

\* After three attempts at auction.







February 2023 6-month average price is \$303.68. February 2022 6-month average price was \$288.22.

