STATE BOARD OF LAND COMMISSIONERS

August 16, 2022 Trust Land Revenue

Timber Sales

During July 2022, the Department of Lands sold two timber sales at auction. Both sales had competitive bidding. The net sale value represents 22% up bid over the appraised value. Three endowment timber sales did not sell at auction. Two of these sales will be reappraised for a second attempt at auction. One no sale was its third attempt.

TIMBER SALE AUCTIONS												
Sale Name	Area	Sawlog MBF	Cedar Prod MBF	Pulp MBF	Appraised Net Value	Sale Net Value	Net \$/MBF	Purchaser				
Willow OSR	SJ	2,570			\$ 740,304.00	\$ 966,582.00	\$376.10	IFG Timber LLC				
Chase N Paper								Clearwater				
Pulp	MC	1,700		750	\$ 465,384.50	\$ 497,886.20	\$203.22	Paper Corp				
Endowment		4,270	0	750	\$1,205,688.50	\$ 1,464,468.20	\$291.73					

PROPOSED TIMBER SALES FOR AUCTION										
Sale Name	Volume MBF	Ad	dvertised Net Value	Area	Estimated Auction Date					
North Operations										
Goat Creek Salvage	5,760	\$	192,333.00	St. Joe	8/11/2022					
Middle Fork Cedar	1,490	\$	601,942.00	Priest Lake	8/16/2022					
Golden Yacht	6,170	\$	2,159,751.00	Pend Oreille	8/30/2022					
TOTALS	13,420	\$	2,954,026.00							
	South Operations									
Skyhigh Ton Salvage	2,915	\$	201,283.66	Payette	8/2/2022					
Deet Ton		\$	225,114.44	Payette	8/17/2022					
TOTALS	3,905	\$	426,398.10							

VOLUME UNDER CONTRACT as of July 31, 2022									
Public School Pooled Total 3 Year Avg.									
Active Contracts			180	178					
Total Residual MBF Equivalent	330,089	211,096	541,185	563,552					
Estimated residual value	\$93,990,077	\$55,850,424	\$149,840,501	\$148,080,215					
Residual Value (\$/MBF)	\$284.74	\$264.57	\$276.87	\$262.76					

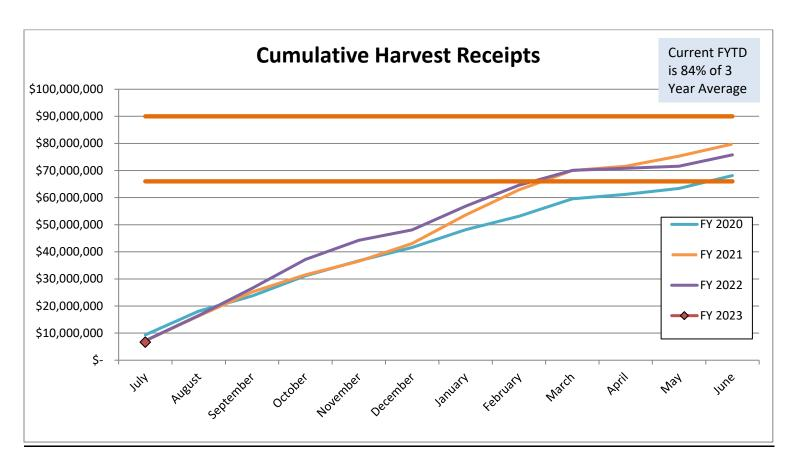
		TIMBER HARVEST RECEIPTS											
	July					FY to date	August Projected						
	Stumpage		Interest		Ha	Harvest Receipts		Stumpage	Interest				
Public School	\$	4,313,532.81	\$	320,674.02	\$	4,634,206.83	\$	5,623,556.40	\$	592,139.37			
Pooled	\$	1,797,828.24	\$	227,778.56	\$	2,025,606.80	\$	3,539,743.71	\$	414,877.57			
General Fund	\$	1.28	\$	0.00	\$	1.28	\$	192.37	\$	44.98			
TOTALS	\$	6,111,362.33	\$	548,452.58	\$	6,659,814.91	\$	9,163,492.48	\$	1,007,061.92			

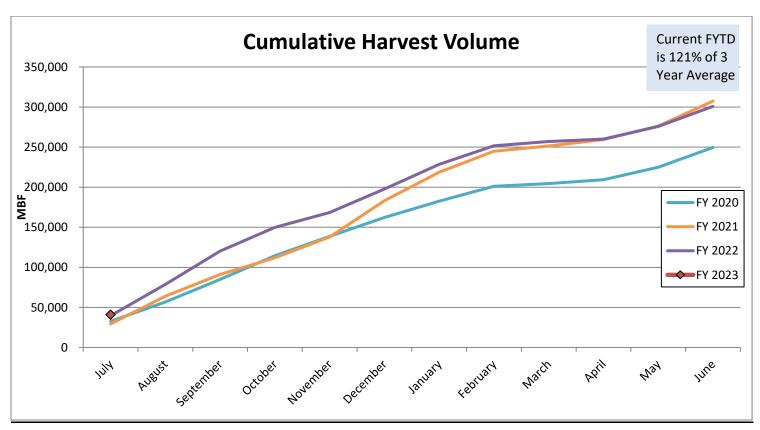
		MBF Sawl	og		oles	
	Public School	Pooled	All Endowments	Public School	Pooled	All Endowments
Sold as of July 31, 2022	178,077	93,134	271,211	25,593	17,886	43,479
Currently Advertised	10,177	0	10,177	400	0	400
In Review	19,170	4,885	24,055	2,500	0	2,500
Did Not Sell*	1,515	0	1,515	0	0	0
TOTALS	208,939	98,019	306,958	28,493	17,886	46,379
FY2022 Sales Plan		·	311,195	_	·	20,600
Percent to Date		·	99%		·	225%

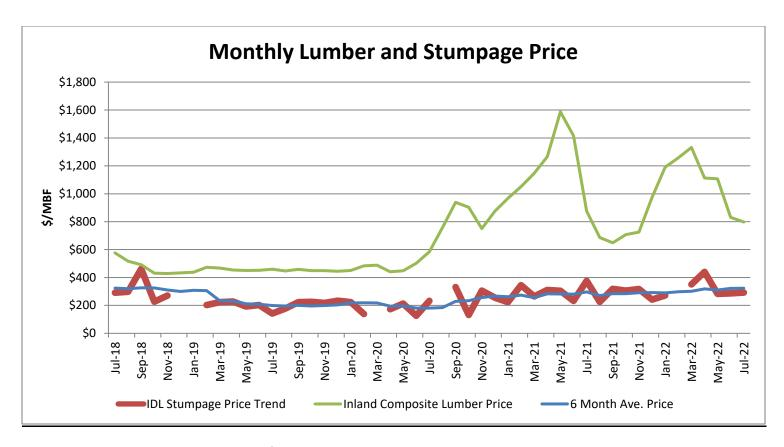
^{*} After three attempts at auction.

		Status of FY2023 Timber Sale Program							
		MBF Sawl	og		Number Poles				
	Public School	Pooled	All Endowments		Public School	Pooled	All Endowments		
Sold as of July 31, 2022	253	0	253		0	0	0		
Currently Advertised	8,429	6,521	14,950		0	0	0		
In Review	34,652	9,988	44,640		4,189	701	4,890		
Did Not Sell*	0	0	0		0	0	0		
TOTALS	43,334	16,509	59,843		4,189	701	4,890		
FY2023 Sales Plan		·	326,000		·	·	20,000		
Percent to Date			18%		·		24%		

^{*} After three attempts at auction.







July 2022 6-month average price is \$323.46. July 2021 6-month average price was \$296.94.

