


November General Election CANASS

November 8, 2022







OFFICIAL RESULTS

2022 NOVEMBER GENERAL ELECTION

2,435,397

1,562,758

64.17%

Registered Voters

Ballots Cast

Turnout

ELECTION DAY BALLOTS

Verified and Counted	248,070
Percentage of Registered Voters	10.19%
Percentage of Ballots Cast	15.87%
PROVISIONAL BALLOTS	7,803
Verified and Counted	2,954
Percentage of Registered Voters	0.12%
Percentage of Ballots Cast	0.19%

EARLY BALLOTS

Percentage of Ballots Cast	83.94%
Percentage of Registered Voters	53.86%
Verified and Counted	1,311,/34

Canvassed on November 28, 2022 by the

MARICOPA COUNTY BOARD OF SUPERVISORS

Chairman

Jack SellersSupervisor, District 1

Thomas GalvinSupervisor, District 2

Bill Gates


Clint Hickman

Steve GallardoSupervisor, District 5

Supervisor, District 3

Maricopa County Elections Department

Supervisor, District 4






November 8, 2022

ELECTION DAY AND EARLY VOTING RESULTS SUMMARY

INCLUDES WRITE-INS



Page: 1 of 78 11/21/2022 11:42:38 AM

FINAL OFFICIAL RESULTS General Election Maricopa County November 8, 2022

Elector Group	Counting Group	Ballots	Voters	Registered Voters	Turnout
Total	EARLY VOTE	1,311,734	1,311,734		53.86%
	ELECTION DAY	248,070	248,070		10.19%
	PROVISIONAL	2,954	2,954		0.12%
	Total	1,562,758	1,562,758	2,435,397	64.17%

Registered Voters: 1,562,758 of 2,435,397 (64.17%)

Ballots Cast: 1,562,758

US Senate (Vote for 1)

	Total	
Times Cast	1,562,758 / 2,435,397	64.17%
Undervotes	9,609	
Overvotes	522	

Candidate	Party	Total	
MASTERS, BLAKE	REP	710,491	45.76%
KELLY, MARK	DEM	809,573	52.14%
VICTOR, MARC J.	LBT	31,099	2.00%
Write-in		1,464	0.09%
Total Votes		1,552,627	

		Total	
BORDES, SHERRISE	WRITE-IN	8	0.00%
BULLOCK, CHRISTOPHER	WRITE-IN	13	0.00%
DAVIDA, EDWARD	WRITE-IN	1	0.00%
MAUL, LESTER "SKIP"1	WRITE-IN	11	0.00%
MCLEAN, TY RICHARD JR.	WRITE-IN	13	0.00%
RODRIGUEZ, ROXANNE RENEE	WRITE-IN	9	0.00%
SMELTZER, TODD JAMES	WRITE-IN	3	0.00%
TAYLOR, WILLIAM MICHAEL "WILL"	WRITE-IN	5	0.00%
NOT QUALIFIED	WRITE-IN	1,401	0.09%

Page: 2 of 78 11/21/2022 11:42:38 AM

US Rep Dist CD-1 (Vote for 1)

		Total	
Times Cast		370,906 / 505,243	73.41%
Undervotes		8,800	
Overvotes		70	
	n .		

Candidate	Party	Total	
SCHWEIKERT, DAVID	REP	182,336	50.36%
HODGE, JEVIN D.	DEM	179,141	49.48%
Write-in		559	0.15%
Total Votes		362,036	
		Total	

US Rep Dist CD-2 (Vote for 1)

	Total	
Times Cast	367 / 1,307	28.08%
Undervotes	9	
Overvotes	1	

Candidate	Party	Total	
CRANE, ELI	REP	46	12.89%
O'HALLERAN, TOM	DEM	311	87.11%
Write-in		0	0.00%
Total Votes		357	

		Total	
SARAPPO, CHRIS	WRITE-IN	0	0.00%
NOT QUALIFIED	WRITE-IN	0	0.00%

US Rep Dist CD-3 (Vote for 1)

	Total	
Times Cast	144,677 / 313,781	46.11%
Undervotes	3,351	
Overvotes	39	

Candidate	Party	Total	
ZINK, JEFF NELSON	REP	32,475	22.99%
GALLEGO, RUBEN	DEM	108,599	76.86%
Write-in		213	0.15%
Total Votes		141,287	
		Total	

Page: 3 of 78 11/21/2022 11:42:38 AM

US Rep Dist CD-4 (Vote for 1)

		Total	
Times Cast		271,389 / 423,967	64.01%
Undervotes		5,505	
Overvotes		66	
Candidate	Party	Total	
COOPER, KELLY	REP	116,521	43.83%
STANTON, GREG	DEM	148,941	56.03%
Write-in		356	0.13%
Total Votes		265,818	
		Total	
JONES, STEPHAN "STEVE"	WRITE-IN	36	0.01%
NOT QUALIFIED	WRITE-IN	320	0.12%

US Rep Dist CD-5 (Vote for 1)

		Total	
Times Cast		273,239 / 396,144	68.97%
Undervotes		5,486	
Overvotes		90	
Candidate	Party	Total	
BIGGS, ANDY	REP	148,905	55.63%
RAMOS, JAVIER GARCIA	DEM	102,496	38.29%
SMITH, CLINT WILLIAM	IND	16,093	6.01%
Write-in		169	0.06%
Total Votes		267,663	
		Total	
BORDEN, DEBRA JO "D-JO"	WRITE-IN	32	0.01%
NOT QUALIFIED	WRITE-IN	137	0.05%

US Rep Dist CD-7 (Vote for 1)

		Total	
Times Cast		24,150 / 51,711	46.70%
Undervotes		734	
Overvotes		8	
Candidate	Party	Total	
POZZOLO, LUIS	REP	8,699	37.16%
GRIJALVA, RAÚL	DEM	14,668	62.66%
Write-in		41	0.18%
Total Votes		23,408	
		Total	

Page: 4 of 78 11/21/2022 11:42:38 AM

US Rep Dist CD-8 (Vote for 1)

	Total
Times Cast	311,214 / 466,252 66.75%
Undervotes	96,122
Overvotes	43

Candidate	Party	Total	
LESKO, DEBBIE	REP	197,555	91.87%
Write-in		17,494	8.13%
Total Votes		215,049	

		Total	
GUZMAN, ALIXANDRIA	WRITE-IN	2,013	0.94%
SPREITZER, JEREMY	WRITE-IN	5,145	2.39%
NOT QUALIFIED	WRITE-IN	10,336	4.81%

US Rep Dist CD-9 (Vote for 1)

	Total	
Times Cast	166,816 / 276,992	60.22%
Undervotes	50,574	
Overvotes	32	

Candidate	Party	Total	
GOSAR, PAUL	REP	105,342	90.65%
Write-in		10,868	9.35%
Total Votes		116,210	

		Total	
GRAYSON, RICHARD	WRITE-IN	3,047	2.62%
T., TOM	WRITE-IN	734	0.63%
NOT QUALIFIED	WRITE-IN	7,087	6.10%

Page: 5 of 78 11/21/2022 11:42:38 AM

Governor (Vote for 1)

	Total	
Times Cast	1,560,036 / 2,418,913	64.49%
Undervotes	11,766	
Overvotes	301	

Candidate	Party	Total	
LAKE, KARI	REP	752,714	48.63%
HOBBS, KATIE	DEM	790,352	51.06%
Write-in		4,903	0.32%
Total Votes		1,547,969	

		Total	
CAMBONI, ANTHONY	WRITE-IN	22	0.00%
DENNY, STEPH NOELLE "STEPH"	WRITE-IN	42	0.00%
LUTES-BURTON, MIKAELA SHONNIE "MIKKI"	WRITE-IN	132	0.01%
MERRILL, RAYSHAWN D'ANTHONY "SHAWN"	WRITE-IN	20	0.00%
NOVOA, ALICE	WRITE-IN	32	0.00%
POUNDS, WILLIAM JOSUÉ IV	WRITE-IN	85	0.01%
WEST, LIANA	WRITE-IN	136	0.01%
NOT QUALIFIED	WRITE-IN	4,434	0.29%

State Senator Dist-2 (Vote for 1)

	Total
Times Cast	82,656 / 130,161 63.50%
Undervotes	2,160
Overvotes	18

Candidate	Party	Total	
KAISER, STEVE	REP	41,668	51.78%
CASTEEN, JEANNE	DEM	38,708	48.10%
Write-in		102	0.13%
Total Votes		80,478	
		Total	

Page: 6 of 78 11/21/2022 11:42:38 AM

State Rep Dist-2 (Vote for 2)

		Total	
Times Cast		82,656 / 130,161	63.50%
Undervotes		50,741	
Overvotes		4	
Candidate	Party	Total	

Candidate	Party	Total	
LAMAR, CHRISTIAN	REP	35,987	31.41%
WILMETH, JUSTIN	REP	37,977	33.15%
SCHWIEBERT, JUDY	DEM	40,130	35.03%
Write-in		469	0.41%
Total Votes		114,563	
		Total	

State Senator Dist-3 (Vote for 1)

	Total	
Times Cast	136,859 / 173,214	79.01%
Undervotes	3,215	
Overvotes	41	

Candidate	Party	Total	
KAVANAGH, JOHN	REP	84,365	63.15%
DUGGER, THOMAS	DEM	49,145	36.78%
Write-in		93	0.07%
Total Votes		133,603	
		Total	

State Rep Dist-3 (Vote for 2)

	Total	
Times Cast	136,859 / 173,214 79	0.01%
Undervotes	120,048	
Overvotes	13	

Candidate	Party	Total	
CHAPLIK, JOSEPH	REP	78,390	51.02%
KOLODIN, ALEXANDER	REP	72,165	46.97%
Write-in		3,089	2.01%
Total Votes		153,644	

		Total	
FLANAGAN, GEORGIA "GIA"	WRITE-IN	596	0.39%
SKIRBST, JOHN	WRITE-IN	488	0.32%
NOT QUALIFIED 1	WRITE-IN	1,501	0.98%
NOT QUALIFIED 2	WRITE-IN	504	0.33%

Page: 7 of 78 11/21/2022 11:42:38 AM

State Senator Dist-4 (Vote for 1)

	Total	
Times Cast	125,837 / 166,544	75.56%
Undervotes	2,474	
Overvotes	24	

Candidate	Party	Total	
BARTO, NANCY	REP	61,016	49.47%
MARSH, CHRISTINE	DEM	62,205	50.43%
Write-in		118	0.10%
Total Votes		123,339	
		Total	

State Rep Dist-4 (Vote for 2)

	Total	
Times Cast	125,837 / 166,544	75.56%
Undervotes	73,983	
Overvotes	12	

Candidate	Party	Total	
GRESS, MATT	REP	61,527	34.63%
SYMS, MARIA	REP	56,383	31.74%
TERECH, LAURA	DEM	59,292	33.37%
Write-in		465	0.26%
Total Votes		177,667	
		Total	

State Senator Dist-5 (Vote for 1)

	Total	
Times Cast	82,154 / 123,218	66.67%
Undervotes	2,667	
Overvotes	14	

Candidate	Party	Total	
SILVEY, JEFF	REP	23,214	29.21%
ALSTON, LELA	DEM	56,142	70.64%
Write-in		117	0.15%
Total Votes		79,473	
		Total	

Page: 8 of 78 11/21/2022 11:42:38 AM

State Rep Dist-5 (Vote for 2)

	Total	
Times Cast	82,154 / 123,218 6	6.67%
Undervotes	42,272	
Overvotes	15	

Candidate	Party	Total	
TREADWELL, JENNIFER "JENN"	REP	24,262	19.89%
LONGDON, JENNIFER	DEM	48,436	39.70%
SHAH, AMISH	DEM	49,006	40.17%
Write-in		302	0.25%
Total Votes		122,006	
		Total	

State Senator Dist-8 (Vote for 1)

	Total	
Times Cast	70,572 / 114,608	61.58%
Undervotes	2,412	
Overvotes	17	

Candidate	Party	Total	
HOLZAPFEL, ROXANA	REP	25,366	37.22%
MENDEZ, JUAN	DEM	42,669	62.62%
Write-in		108	0.16%
Total Votes		68,143	
		Total	

State Rep Dist-8 (Vote for 2)

	Total
Times Cast	70,572 / 114,608 61.58%
Undervotes	13,639
Overvotes	11

Candidate	Party	Total	
DARROW, CADEN	REP	23,848	18.71%
LOUGHRIGE, BILL	REP	23,725	18.61%
HERNANDEZ, MELODY	DEM	40,378	31.67%
SALMAN, ATHENA	DEM	39,386	30.90%
Write-in		146	0.11%
Total Votes		127,483	
		Total	

Page: 9 of 78 11/21/2022 11:42:38 AM

State Senator Dist-9 (Vote for 1)

	Total	
Times Cast	64,297 / 111,619	57.60%
Undervotes	1,636	
Overvotes	18	

Candidate	Party	Total	
SCANTLEBURY, ROBERT	REP	29,715	47.44%
BURCH, EVA	DEM	32,808	52.37%
Write-in		120	0.19%
Total Votes		62,643	
		Total	

State Rep Dist-9 (Vote for 2)

	Total	
Times Cast	64,297 / 111,619	57.60%
Undervotes	11,626	
Overvotes	17	

Candidate	Party	Total	
MENDOZA, MARY ANN	REP	27,791	23.77%
PEARCE, KATHY	REP	28,643	24.50%
AUSTIN, LORENA	DEM	30,980	26.49%
BLATTMAN, SETH	DEM	29,403	25.14%
Write-in		117	0.10%
Total Votes		116,934	
		Total	

State Senator Dist-10 (Vote for 1)

	Total
Times Cast	90,447 / 134,317 67.349
Undervotes	5,260
Overvotes	16

Candidate	Party	Total	
FARNSWORTH, DAVID CHRISTIAN	REP	51,672	60.67%
FIERRO, NICK	IND	33,176	38.95%
Write-in		323	0.38%
Total Votes		85,171	
		Total	

Page: 10 of 78 11/21/2022 11:42:38 AM

State Rep Dist-10 (Vote for 2)

	Total
Times Cast	90,447 / 134,317 67.34
Undervotes	50,002
Overvotes	5

Candidate	Party	Total	
HEAP, JUSTIN	REP	48,280	36.89%
PARKER, BARBARA ROWLEY	REP	47,374	36.20%
HUNTER, HELEN	DEM	34,860	26.63%
Write-in		368	0.28%
Total Votes		130,882	
		Total	

State Senator Dist-11 (Vote for 1)

	Total	
Times Cast	51,065 / 106,149	48.11%
Undervotes	1,382	
Overvotes	11	

Candidate	Party	Total	
BRANNIES, MARYN M.	REP	12,290	24.74%
MIRANDA, CATHERINE	DEM	37,265	75.02%
Write-in		117	0.24%
Total Votes		49,672	
		Total	

State Rep Dist-11 (Vote for 2)

	Total	
Times Cast	51,065 / 106,149	48.11%
Undervotes	27,582	
Overvotes	8	

Candidate	Party	Total	
PEÑA M., TATIANA	REP	13,744	18.44%
DE LOS SANTOS, OSCAR	DEM	30,524	40.95%
QUINONEZ, MARCELINO	DEM	30,009	40.26%
Write-in		255	0.34%
Total Votes		74,532	
		Total	

Page: 11 of 78 11/21/2022 11:42:38 AM

State Senator Dist-12 (Vote for 1)

	Total	
Times Cast	103,270 / 147,053	70.23%
Undervotes	2,819	
Overvotes	14	

Candidate	Party	Total	
RICHARDSON, DAVID WAYNE	REP	42,008	41.83%
EPSTEIN, DENISE "MITZI"	DEM	58,349	58.10%
Write-in		80	0.08%
Total Votes		100,437	
		Total	

State Rep Dist-12 (Vote for 2)

	Total	
Times Cast	103,270 / 147,053	70.23%
Undervotes	17,158	
Overvotes	17	

Candidate	Party	Total	
CHASTON, JAMES "JIM"	REP	39,298	20.75%
ROE, TERRY	REP	40,024	21.14%
CONTRERAS, PATRICIA "PATTY"	DEM	55,454	29.29%
TRAVERS, ANASTASIA "STACEY"	DEM	54,484	28.77%
Write-in		88	0.05%
Total Votes		189,348	
		Total	

State Senator Dist-13 (Vote for 1)

	Total	
Times Cast	96,098 / 139,961	68.66%
Undervotes	2,082	
Overvotes	17	

Candidate	Party	Total	
MESNARD, J.D.	REP	48,590	51.69%
HANS, CYNTHIA "CINDY"	DEM	45,340	48.23%
Write-in		69	0.07%
Total Votes		93,999	
		Total	

Page: 12 of 78 11/21/2022 11:42:38 AM

State Rep Dist-13 (Vote for 2)

		Total	
Times Cast		96,098 / 139,961	68.66%
Undervotes		57,153	
Overvotes		10	
Candidate	Party	Total	
HARRIS, LIZ	REP	43,829	32.46%
WILLOUGHBY, JULIE	REP	43,559	32.26%
PAWLIK, JENNIFER	DEM	47,166	34.93%
Write-in		469	0.35%
Total Votes		135,023	
		Total	

State Senator Dist-14 (Vote for 1)

	Total
Times Cast	100,796 / 145,803 69.13%
Undervotes	32,085
Overvotes	11

Candidate	Party	Total	
PETERSEN, WARREN	REP	64,591	94.02%
Write-in		4,109	5.98%
Total Votes		68,700	
		Total	

		Total	
CLARK, KRISTIN	WRITE-IN	1,588	2.31%
NOT QUALIFIED	WRITE-IN	2,521	3.67%

State Rep Dist-14 (Vote for 2)

	Total	
Times Cast	100,796 / 145,803	69.13%
Undervotes	55,658	
Overvotes	6	

Candidate	Party	Total	
GRANTHAM, TRAVIS	REP	52,827	36.20%
HENDRIX, LAURIN	REP	52,112	35.71%
REESE, BRANDY	DEM	40,349	27.65%
Write-in		634	0.43%
Total Votes		145,922	
		Total	

Page: 13 of 78 11/21/2022 11:42:38 AM

State Senator Dist-15 (Vote for 1)

	Total	
Times Cast	59,697 / 86,671	68.88%
Undervotes	1,784	
Overvotes	12	

Candidate	Party	Total	
HOFFMAN, JAKE	REP	37,310	64.44%
SMITH, ALAN	DEM	20,518	35.44%
Write-in		73	0.13%
Total Votes		57,901	
		Total	

State Rep Dist-15 (Vote for 2)

	Total	
Times Cast	59,697 / 86,671	68.88%
Undervotes	47,730	
Overvotes	3	

Candidate	Party	Total	
CARTER, NEAL	REP	33,825	47.20%
PARKER, JACQUELINE	REP	36,409	50.81%
Write-in		1,424	1.99%
Total Votes		71,658	
		Total	

State Senator Dist-16 (Vote for 1)

	Total	
Times Cast	356 / 1,266	28.12%
Undervotes	6	
Overvotes	0	

Candidate	Party	Total	
SHOPE, THOMAS "T.J."	REP	50	14.29%
KERBY, TAYLOR	DEM	300	85.71%
Write-in		0	0.00%
Total Votes		350	
		Total	

Page: 14 of 78 11/21/2022 11:42:38 AM

Total

State Rep Dist-16 (Vote for 2)

		Total	
Times Cast		356 / 1,266	28.12%
Undervotes		314	
Overvotes		0	
Candidate	Party	Total	
HUDELSON, ROB	REP	26	6.53%
MARTINEZ, TERESA	REP	79	19.85%
SEAMAN, KEITH	DEM	290	72.86%
Write-in		3	0.75%
Total Votes		398	

State Senator Dist-22 (Vote for 1)

	Total	
Times Cast	45,253 / 102,080	44.33%
Undervotes	32,786	
Overvotes	0	

Candidate	Party	Total	
Write-in		12,467	100.00%
Total Votes		12,467	

		Total	
BENSON, RYAN	WRITE-IN	94	0.75%
CHAPMAN, STEVE	WRITE-IN	545	4.37%
CRAWFORD, JUSTIN	WRITE-IN	4	0.03%
DIAZ, EVA	WRITE-IN	6,629	53.17%
DIEHL, STEPHEN EUGENE	WRITE-IN	100	0.80%
MCBRIDE, AARON GIAVONNI	WRITE-IN	0	0.00%
NORWOOD, JEFFREY "JEFF"	WRITE-IN	76	0.61%
RAYMOND, KENYA	WRITE-IN	59	0.47%
ROBINSON, STEVE	WRITE-IN	3,722	29.85%
SANCHEZ, MARSHALL JOSEPH	WRITE-IN	7	0.06%
VALACH, PAUL	WRITE-IN	7	0.06%
WEED, RICHARD SEAN "DICK'	WRITE-IN	5	0.04%
NOT QUALIFIED	WRITE-IN	1,212	9.72%

Page: 15 of 78 11/21/2022 11:42:38 AM

State Rep Dist-22 (Vote for 2)

	Total	
Times Cast	45,253 / 102,080	44.33%
Undervotes	37,866	
Overvotes	11	

Candidate	Party	Total	
CHAVIRA CONTRERAS, LUPE	DEM	25,787	49.01%
SUN, LEEZAH ELSA	DEM	22,814	43.36%
Write-in		4,017	7.63%
Total Votes		52,618	

		Total	
ESCOBEDO, ROBERTO "ROBERT"	WRITE-IN	632	1.20%
GARCIA, JEANNETTE	WRITE-IN	1,347	2.56%
NOT QUALIFIED 1	WRITE-IN	1,461	2.78%
NOT QUALIFIED 2	WRITE-IN	577	1.10%

State Senator Dist-23 (Vote for 1)

	Total	
Times Cast	24,094 / 39,882	60.41%
Undervotes	740	
Overvotes	5	

Candidate	Party	Total	
GARCIA SNYDER, GARY	REP	12,792	54.79%
FERNANDEZ, BRIAN	DEM	10,510	45.01%
Write-in		47	0.20%
Total Votes		23,349	
		Total	

State Rep Dist-23 (Vote for 2)

	Total	
Times Cast	24,094 / 39,882	60.41%
Undervotes	17,070	
Overvotes	1	

Candidate	Party	Total	
PENA, MICHELE	REP	12,850	41.30%
LUGO, JESUS JR.	DEM	8,030	25.81%
SANDOVAL, MARIANA	DEM	10,101	32.46%
Write-in		135	0.43%
Total Votes		31,116	
		Total	

Page: 16 of 78 11/21/2022 11:42:38 AM

State Senator Dist-24 (Vote for 1)

		Total	
Times Cast		36,883 / 85,789	42.99%
Undervotes		9,719	
Overvotes		14	
C 11.1.1	D /	T . 1	
Candidate	Party	Total	
HERNANDEZ, ANNA	DEM	25,984	95.71%

Candidate	Party	Total	
HERNANDEZ, ANNA	DEM	25,984	95.71%
Write-in		1,166	4.29%
Total Votes		27,150	
		Total	

State Rep Dist-24 (Vote for 2)

	Total	
Times Cast	36,883 / 85,789	42.99%
Undervotes	31,916	
Overvotes	6	

Candidate	Party	Total	
HERNANDEZ, LYDIA	DEM	19,999	47.80%
ORTIZ, ANALISE	DEM	20,403	48.77%
Write-in		1,436	3.43%
Total Votes		41,838	
		Total	

State Senator Dist-25 (Vote for 1)

	Total	
Times Cast	56,650 / 93,076	60.86%
Undervotes	16,066	
Overvotes	8	

Candidate	Party	Total	
KERR, SINE	REP	39,036	96.20%
Write-in		1,540	3.80%
Total Votes		40,576	
		Total	

Page: 17 of 78 11/21/2022 11:42:38 AM

State Rep Dist-25 (Vote for 2)

		Total	
Times Cast		56,650 / 93,076	60.86%
Undervotes		47,452	
Overvotes		6	
Candidate	Party	Total	

Candidate	Party	Total	
CARBONE, MICHAEL	REP	31,707	48.16%
DUNN, TIMOTHY "TIM"	REP	32,221	48.94%
Write-in		1,908	2.90%
Total Votes		65,836	
		Total	

State Senator Dist-26 (Vote for 1)

	Total	
Times Cast	35,144 / 78,988	44.49%
Undervotes	8,542	
Overvotes	10	

Candidate	Party	Total	
TERÁN, RAQUEL	DEM	25,626	96.37%
Write-in		966	3.63%
Total Votes		26,592	
		Total	

State Rep Dist-26 (Vote for 2)

	Total	
Times Cast	35,144 / 78,988	44.49%
Undervotes	28,579	
Overvotes	5	

Candidate	Party	Total	
AGUILAR, CESAR	DEM	21,795	52.27%
BRAVO, FLAVIO	DEM	18,554	44.50%
Write-in		1,350	3.24%
Total Votes		41,699	
		Total	

Page: 18 of 78 11/21/2022 11:42:38 AM

State Senator Dist-27 (Vote for 1)

	Total	
Times Cast	82,068 / 134,922	60.83%
Undervotes	2,641	
Overvotes	26	

Candidate	Party	Total	
KERN, ANTHONY	REP	43,719	55.06%
BARRAZA, BRITTANI	DEM	35,574	44.80%
Write-in		108	0.14%
Total Votes		79,401	
		Total	

State Rep Dist-27 (Vote for 2)

	Total	
Times Cast	82,068 / 134,922	60.83%
Undervotes	47,249	
Overvotes	4	

Candidate	Party	Total	
PAYNE, KEVIN	REP	40,240	34.43%
TOMA, BEN	REP	40,249	34.44%
KISSINGER, DON	DEM	35,839	30.66%
Write-in		551	0.47%
Total Votes		116,879	
		Total	

State Senator Dist-28 (Vote for 1)

	Total	
Times Cast	121,432 / 157,371 77.16	6%
Undervotes	3,416	
Overvotes	41	

Candidate	Party	Total	
CARROLL, FRANK	REP	72,873	61.77%
SANDOVAL, DAVID	DEM	44,982	38.13%
Write-in		120	0.10%
Total Votes		117,975	
		Total	

Page: 19 of 78 11/21/2022 11:42:38 AM

Total

State Rep Dist-28 (Vote for 2)

		Total	
Times Cast		121,432 / 157,371	77.16%
Undervotes		61,104	
Overvotes		8	
Candidate	Party	Total	
LIVINGSTON, DAVID	REP	66,983	36.86%
PINGERELLI, BEVERLY	REP	68,965	37.95%
HOLBROOK, STEPHANIE BLAIR	DEM	45,180	24.86%
Write-in		616	0.34%
Total Votes		181,744	

State Senator Dist-29 (Vote for 1)

		Total	
Times Cast		90,363 / 140,578	64.28%
Undervotes		2,927	
Overvotes		16	
Candidate	Party	Total	
SHAMP IANIAE	REP	51.466	58 87%

Candidate	Party	Total	
SHAMP, JANAE	REP	51,466	58.87%
RAYMER, DAVID	DEM	35,812	40.97%
Write-in		142	0.16%
Total Votes		87,420	
		Total	

State Rep Dist-29 (Vote for 2)

	Total
Times Cast	90,363 / 140,578 64.28%
Undervotes	51,464
Overvotes	6

Candidate	Party	Total	
MONTENEGRO, STEVE	REP	46,831	36.23%
SMITH, AUSTIN	REP	45,636	35.31%
PODEYN, SCOTT	DEM	36,162	27.98%
Write-in		621	0.48%
Total Votes		129,250	
		Total	

Page: 20 of 78 11/21/2022 11:42:38 AM

State Senator Dist-30 (Vote for 1)

		Total	
Times Cast		4,045 / 5,643	71.68%
Undervotes		885	
Overvotes		0	
Candidate	Party	Total	
BORRELLI, SONNY	REP	3,102	98.16%
Write-in		58	1.84%
Total Votes		3,160	
		Total	

State Rep Dist-30 (Vote for 2)

		Total	
Times Cast		4,045 / 5,643	71.68%
Undervotes		2,843	
Overvotes		0	
C	D- utu .	T-4-1	

Candidate	Party	Total	
BIASIUCCI, LEO	REP	2,691	51.29%
GILLETTE, JOHN	REP	2,483	47.32%
Write-in		73	1.39%
Total Votes		5,247	
		Total	

Secretary of State (Vote for 1)

	Total	
Times Cast	1,560,036 / 2,418,913	64.49%
Undervotes	41,992	
Overvotes	353	

Candidate	Party	Total	
FINCHEM, MARK	REP	702,376	46.28%
FONTES, ADRIAN	DEM	813,492	53.60%
Write-in		1,823	0.12%
Total Votes		1,517,691	
		Total	

Page: 21 of 78 11/21/2022 11:42:38 AM

Attorney General (Vote for 1)

		Total	
Times Cast		1,560,036 / 2,418,913	64.49%
Undervotes		50,246	
Overvotes		257	
Candidate	Party	Total	
HAMADEH, ABRAHAM "ABE"	REP	740,960	49.09%
MAYES, KRIS	DEM	766,869	50.80%
Write-in		1,704	0.11%
Total Votes		1,509,533	

		Total	
SEVERSON, SAMANTHA	WRITE-IN	239	0.02%
NOT QUALIFIED	WRITE-IN	1,465	0.10%

State Treasurer (Vote for 1)

		Total	
Times Cast		1,560,036 / 2,418,913	64.49%
Undervotes		60,761	
Overvotes		169	
Candidate	Party	Total	
YEE, KIMBERLY	REP	830,056	55.37%
QUEZADA, MARTÍN	DEM	668,142	44.57%
Write-in		908	0.06%
Total Votes		1,499,106	
		Total	

Superintendent of Public Instruction (Vote for 1)

		Total	
Times Cast		1,560,036 / 2,418,913	64.49%
Undervotes		55,706	
Overvotes		325	
Candidate	Party	Total	
HORNE, TOM	REP	738,705	49.12%
HOFFMAN, KATHY	DEM	763,697	50.78%
Write-in		1,603	0.11%
Total Votes		1,504,005	
		Total	
FINERD, PATRICK	WRITE-IN	96	0.01%
NOT QUALIFIED	WRITE-IN	1,507	0.10%

Page: 22 of 78 11/21/2022 11:42:38 AM

State Mine Inspector (Vote for 1)

		Total	
Times Cast		1,560,036 / 2,418,913	64.49%
Undervotes		549,356	
Overvotes		114	
Candidate	Party	Total	
MARSH, PAUL	REP	969,210	95.91%
Write-in		41,356	4.09%
Total Votes		1,010,566	
		Total	
DI GENOVA, TRISTA "TRISTA"	WRITE-IN	13,338	1.32%
NOT OUALIFIED	WRITE-IN	28.018	2.77%

Corporation Commission (Vote for 2)

001 P 01 01 0110	0		,
		Total	
Times Cast		1,560,036 / 2,418,913	64.49%
Undervotes		348,413	
Overvotes		547	
Candidate	Party	Total	
MYERS, NICHOLAS "NICK"	REP	712,394	25.71%
THOMPSON, KEVIN	REP	715,183	25.81%
KENNEDY, SANDRA	DEM	688,399	24.85%
KUBY, LAUREN	DEM	652,999	23.57%
Write-in		1,590	0.06%
Total Votes		2,770,565	
		Total	
GIBSON, CHRISTINA	WRITE-IN	235	0.01%
NOT QUALIFIED 1	WRITE-IN	1,041	0.04%
NOT QUALIFIED 2	WRITE-IN	314	0.01%

Board of Supervisors Dist 2--Term Expires DECEMBER 31, 2024 (Vote for 1)

		lotai	
Times Cast		367,793 / 522,230	70.43%
Undervotes		133,969	
Overvotes		37	
Candidate	Party	Total	
GALVIN, THOMAS	REP	229,314	98.09%
Write-in		4,473	1.91%
Total Votes		233,787	
		Total	

Page: 23 of 78 11/21/2022 11:42:38 AM

County Attorney-Term Expires DECEMBER 31, 2024 (Vote for 1)

		Total	
Times Cast		1,560,036 / 2,418,913	64.49%
Undervotes		89,698	
Overvotes		339	
Candidate	Party	Total	
MITCHELL, RACHEL	REP	776,615	52.83%
GUNNIGLE, JULIE	DEM	692,217	47.09%
Write-in		1,167	0.08%
Total Votes		1,469,999	
		Total	

Clerk of the Superior Court (Vote for 1)

		Total	
		Total	
Times Cast		1,560,036 / 2,418,913	64.49%
Undervotes		591,477	
Overvotes		166	
Candidate	Party	Total	
FINE, JEFF	REP	938,104	96.87%
Write-in		30,289	3.13%
Total Votes		968,393	
		Total	

JP-WHITE TANK (Vote for 1)

		Total	
Times Cast		87,398 / 139,765	62.53%
Undervotes		29,122	
Overvotes		54	
Candidate	Party	Total	
OWENS, HEIDI M.	REP	56,648	97.30%
Write-in		1,574	2.70%
Total Votes		58,222	
		Total	

Page: 24 of 78 11/21/2022 11:42:38 AM

57,345

Total

Constable-WHITE TANK (Vote for 1)

		Total	
Times Cast		87,398 / 139,765	62.53%
Undervotes		30,047	
Overvotes		6	
Candidate Party		Total	
SINCLAIR, MARK	REP	55,861	97.41%
Write-in		1,484	2.59%

JP-ENCANTO (Vote for 1)

Total Votes

	Total
Times Cast	33,697 / 49,469 68.12%
Undervotes	8,226
Overvotes	10

Candidate	Party	Total	
CHEUVRONT, KEN	DEM	24,957	98.02%
Write-in		504	1.98%
Total Votes		25,461	
		Total	

Constable-ENCANTO (Vote for 1)

	Total	
Times Cast	33,697 / 49,469	68.12%
Undervotes	8,858	
Overvotes	3	

Candidate	Party	Total	
LIGOCKI-RUSSELL, MARIA M.	DEM	24,405	98.26%
Write-in		431	1.74%
Total Votes		24,836	
		Total	

Page: 25 of 78 11/21/2022 11:42:38 AM

JP-SAN MARCOS (Vote for 1)

		Total	
Times Cast		103,469 / 152,585	67.81%
Undervotes		40,172	
Overvotes		33	
Candidate	Party	Total	
JERMAINE, JENNIFER	DEM	60,664	95.89%
Write-in		2,600	4.11%
Total Votes		63,264	
		Total	

Constable-SAN MARCOS (Vote for 1)

		Total	
Times Cast		103,469 / 152,585	67.81%
Undervotes		42,081	
Overvotes		15	
Candidate	Party	Total	
WALLACE, NATHAN F.	REP	59,729	97.32%
Write-in		1,644	2.68%
Total Votes		61,373	
		Total	

JP-EAST MESA (Vote for 1)

		Total	
Times Cast		65,960 / 99,260	66.45%
Undervotes		19,761	
Overvotes		12	
Candidate	Party	Total	
ARNETT, FRED	REP	45,207	97.88%
Write-in		980	2.12%
Total Votes		46,187	
		Total	

Constable-EAST MESA (Vote for 1)

		Total	
Times Cast		65,960 / 99,260	66.45%
Undervotes		21,056	
Overvotes		4	
Candidate	Party	Total	
PEARCE, RUSTIN	REP	43,939	97.86%
	KEP	· ·	
Write-in		961	2.14%
Total Votes		44,900	
		Total	

Page: 26 of 78 11/21/2022 11:42:38 AM

JP-DOWNTOWN (Vote for 1)

		Total	
Times Cast		13,518 / 27,893	48.46%
Undervotes		2,736	
Overvotes		2	
Candidate	Party	Total	
SAMA, JENNIFER M. "JEN"	DEM	10,566	98.01%
Write-in		214	1.99%
Total Votes		10,780	
		Total	

Constable-DOWNTOWN (Vote for 1)

		Total	
Times Cast		13,518 / 27,893	48.46%
Undervotes		2,868	
Overvotes		1	
Candidate	Party	Total	
MARTINEZ, DARLENE T.	DEM	10,467	98.29%
Write-in		182	1.71%
Total Votes		10,649	
		Total	

JP-IRONWOOD (Vote for 1)

		Total	
Times Cast		6,286 / 12,436	50.55%
Undervotes		1,701	
Overvotes		6	
Candidate	Party	Total	
GETZWILLER, JOE B.	REP	4,469	97.60%
Write-in		110	2.40%
Total Votes		4,579	
		Total	

Constable-IRONWOOD (Vote for 1)

		Total	
Times Cast		6,286 / 12,436	50.55%
Undervotes		1,792	
Overvotes		0	
Candidate	Party	Total	
BIRCHFIELD, DANIEL	REP	4,389	97.66%
Write-in		105	2.34%
Total Votes		4,494	
		Total	

Page: 27 of 78 11/21/2022 11:42:38 AM

JP-MANISTEE (Vote for 1)

		Total	
Times Cast		40,692 / 80,143	50.77%
Undervotes		16,095	
Overvotes		33	
Candidate	Party	Total	
WATTS, DONALD	REP	23,300	94.85%
Write-in		1,264	5.15%
Total Votes		24,564	
		Total	

Constable-MANISTEE (Vote for 1)

		Total	
Times Cast		40,692 / 80,143	50.77%
Undervotes		16,605	
Overvotes		5	
Candidate	Party	Total	
MCCLOSKEY, LENNIE	REP	22,942	95.27%
Write-in		1,140	4.73%
Total Votes		24,082	
		Total	

JP-NORTH VALLEY (Vote for 1)

		Total	
Times Cast		85,014 / 129,273	65.76%
Undervotes		28,495	
Overvotes		41	
Candidate	Party	Total	
WILLIAMS, GERALD A.	REP	55,072	97.51%
Write-in		1,406	2.49%
Total Votes		56,478	
		Total	

Constable-NORTH VALLEY (Vote for 1)

		Total	
Times Cast		85,014 / 129,273	65.76%
Undervotes		29,012	
Overvotes		3	
C 4: 4-4-	Do note a	Tatal	
Candidate	Party	Total	
ROWE, MIKE	REP	54,731	97.74%
Write-in		1,268	2.26%
Total Votes		55,999	
		Total	

Page: 28 of 78 11/21/2022 11:42:38 AM

JP-ARROWHEAD (Vote for 1)

	Total
Times Cast	108,272 / 152,665 70.92
Undervotes	36,102
Overvotes	65

Candidate	Party	Total	
WISMER, CRAIG WILLIAM	REP	70,573	97.88%
Write-in		1,532	2.12%
Total Votes		72,105	
		Total	

Constable-ARROWHEAD (Vote for 1)

	Total
Times Cast	108,272 / 152,665 70.92%
Undervotes	37,559
Overvotes	9

Candidate	Party	Total	
SUMNER, CHRISTOPHER WILLIAM	REP	69,259	97.96%
Write-in		1,445	2.04%
Total Votes		70,704	
		Total	

JP-MCDOWELL MOUNTAIN (Vote for 1)

	Total	
Times Cast	154,614 / 202,854	76.22%
Undervotes	58,478	
Overvotes	23	

Candidate	Party	Total	
REAGAN, MICHELE	REP	94,497	98.32%
Write-in		1,616	1.68%
Total Votes		96,113	
		Total	

Page: 29 of 78 11/21/2022 11:42:38 AM

Constable-MCDOWELL MOUNTAIN (Vote for 1)

		Total	
Times Cast		154,614 / 202,854	76.22%
Undervotes		60,813	
Overvotes		5	
Candidate	Party	Total	
LESTER, DAVID	REP	92,317	98.42%
Write-in		1,479	1.58%
Total Votes		93,796	
		Total	

JP-SOUTH MOUNTAIN (Vote for 1)

		Total	
Times Cast		45,615 / 91,517	49.84%
Undervotes		9,576	
Overvotes		19	
Candidate	Party	Total	
RIOS, REBECCA	DEM	35,086	97.41%
Write-in		934	2.59%
Total Votes		36,020	
		Total	

Constable-SOUTH MOUNTAIN (Vote for 1)

		Total	
Times Cast		45,615 / 91,517	49.84%
Undervotes		10,378	
Overvotes		8	
Candidate	Dout	Total	
Candidate	Party	Total	
KENNEDY, MAHOGANY	DEM	34,427	97.72%
Write-in		802	2.28%
Total Votes		35,229	
		Total	

JP-UNIVERSITY LAKES (Vote for 1)

		Total	
Times Cast		31,086 / 47,612	65.29%
Undervotes		10,064	
Overvotes		11	
Candidate	Party	Total	
KISSELL, TYLER	DEM	20,422	97.20%
Write-in		589	2.80%
Total Votes		21,011	
		Total	

Page: 30 of 78 11/21/2022 11:42:38 AM

Constable-UNIVERSITY LAKES (Vote for 1)

		Total	
Times Cast		31,086 / 47,612	65.29%
Undervotes		10,427	
Overvotes		3	
C 1:1 ·	ъ.	T	
Candidate	Party	Total	
LATHAN, KARYN K.	DEM	20,110	97.36%
Write-in		546	2.64%
Total Votes		20,656	
		Total	

JP-KYRENE (Vote for 1)

		Total	
Times Cast		65,809 / 95,284	69.07%
Undervotes		22,032	
Overvotes		7	
Candidate	Party	Total	
SAULS, SHARRON L.	DEM	42,273	96.58%
Write-in		1,497	3.42%
Total Votes		43,770	
		Total	

Constable-KYRENE (Vote for 1)

		Total	
Times Cast		65,809 / 95,284	69.07%
Undervotes		6,088	
Overvotes		12	
Candidate	Party	Total	
DIAZ, DANIEL	REP	24,222	40.57%
BELLAVIGNA, BRIDGET	DEM	35,443	59.36%
Write-in		44	0.07%
Total Votes		59,709	
		Total	

Page: 31 of 78 11/21/2022 11:42:38 AM

JP-AGUA FRIA (Vote for 1)

		Total	
Times Cast	Times Cast		40.83%
Undervotes		5,048	
Overvotes		21	
Candidate	Party	Total	
GUZMAN, JOE "PEP"	DEM	16,349	97.32%
Write-in		451	2.68%
Total Votes		16,800	
		Total	

Constable-AGUA FRIA (Vote for 1)

		Total	
Times Cast		21,869 / 53,559	40.83%
Undervotes		5,613	
Overvotes		4	
Candidate	Party	Total	
CLARK, DOUG	DEM	15,843	97.48%
Write-in		409	2.52%
Total Votes		16,252	
		Total	

JP-WEST MESA (Vote for 1)

		Total	
Times Cast		13,752 / 28,279	48.63%
Undervotes		3,977	
Overvotes		0	
Candidate	Dowt	Total	
Candidate	Party	Total	
SEARS, ELAISSIA	DEM	9,387	96.03%
Write-in		388	3.97%
Total Votes		9,775	
		Total	

Constable-WEST MESA (Vote for 1)

		Total	
Times Cast		13,752 / 28,279	48.63%
Undervotes		5,457	
Overvotes		1	
Candidate Party		Total	
GILES, BRANDON	REP	7,836	94.48%
Write-in		458	5.52%
Total Votes		8,294	
		Total	

Page: 32 of 78 11/21/2022 11:42:38 AM

JP-WEST MCDOWELL (Vote for 1)

		Total	
Times Cast		14,684 / 36,085	40.69%
Undervotes		3,594	
Overvotes		15	
Candidate	Party	Total	
LOPEZ, TERESA	DEM	10,771	97.26%
Write-in		304	2.74%
Total Votes		11,075	
		Total	

Constable-WEST MCDOWELL (Vote for 1)

		Total	
Times Cast		14,684 / 36,085	40.69%
Undervotes		3,961	
Overvotes		5	
Candidate	Party	Total	
RHYMES, BYRON L.	DEM	10,430	97.31%
Write-in		288	2.69%
Total Votes		10,718	
		Total	

JP-HASSAYAMPA (Vote for 1)

		Total	
Times Cast	Times Cast		69.18%
Undervotes		37,571	
Overvotes		70	
Candidate	Dowt	Total	
Candidate	Party	TOtal	
MUELLER, C.J. "CHRIS"	REP	79,025	97.92%
Write-in		1,679	2.08%
Total Votes		80,704	
		Total	

Constable-HASSAYAMPA (Vote for 1)

		Total	
Times Cast		118,345 / 171,065	69.18%
Undervotes		38,161	
Overvotes		18	
C	Do note a	Tatal	
Candidate	Party	Total	
BLAKE, SCOTT	REP	78,478	97.89%
Write-in		1,688	2.11%
Total Votes		80,166	
		Total	

Page: 33 of 78 11/21/2022 11:42:38 AM

CAWCD Board of Directors (Vote for 5)

	Total	
Times Cast	1,560,036 / 2,418,913	64.49%
Undervotes	3,357,270	
Overvotes	5,517	

Candidate	Party	Total	
AGUILAR, YLENIA	NON	386,105	8.74%
ARBOLEDA, ALEXANDRA	NON	442,288	10.02%
BULLINGTON, LISA	NON	254,236	5.76%
DULANEY, ALAN	NON	292,502	6.62%
DUPLESSIS, SHELBY	NON	200,309	4.54%
GRAFF, BEN	NON	415,256	9.40%
LUNDGREN, JASON	NON	319,228	7.23%
MISHKIN, CORY	NON	163,022	3.69%
MONIZE, AMANDA	NON	418,499	9.48%
NEESE, DONOVAN L.	NON	352,339	7.98%
PEDERSON, JIM	NON	331,572	7.51%
PETERS, KAREN	NON	322,232	7.30%
SEAGO, BARBARA A.	NON	356,023	8.06%
WOOD, DANIEL CIRIGNANI	NON	149,447	3.38%
Write-in		12,267	0.28%
Total Votes		4,415,325	

		Total	
HALES, SAM	WRITE-IN	313	0.01%
NOT QUALIFIED 1	WRITE-IN	6,142	0.14%
NOT QUALIFIED 2	WRITE-IN	1,904	0.04%
NOT QUALIFIED 3	WRITE-IN	1,455	0.03%
NOT QUALIFIED 4	WRITE-IN	1,276	0.03%
NOT QUALIFIED 5	WRITE-IN	1,177	0.03%

MCCCD At-Large (Vote for 1)

	Total
Times Cast	1,560,036 / 2,418,913 64.499
Undervotes	535,563
Overvotes	1,141

Candidate	Party	Total	
BUTLER, KELLI	NON	656,939	64.20%
KAUFMAN, RANDY	NON	360,129	35.19%
Write-in		6,264	0.61%
Total Votes		1,023,332	
		Total	

Page: 34 of 78 11/21/2022 11:42:38 AM

EVIT - Dist 5 (Vote for 1)

		Total	
Times Cast		63,875 / 104,725	60.99%
Undervotes		21,948	
Overvotes		25	
Candidate	Party	Total	
HIATT LUKE, CIEN	NON	17,437	41.61%
METCALFE, LAURA	NON	24,334	58.07%
Write-in		131	0.31%
Total Votes		41,902	
		Total	

WESTMEC - Dist 5--2yr (Vote for 1)

		Total	
Times Cast		69,950 / 136,349	51.30%
Undervotes		64,759	
Overvotes		0	
Candidate	Party	Total	
No Candidate			
Write-in		5,191	100.00%
Total Votes		5,191	
		Total	
GARCIA, EDGARDO	WRITE-IN	95	1.83%
GARCIA, ROBERT M.	WRITE-IN	2,730	52.59%
NOT QUALIFIED	WRITE-IN	2,366	45.58%

Buckeye UHSD #201-QUESTION (Vote for 1)

		Total	
Times Cast	Times Cast		56.51%
Undervotes		3,093	
Overvotes		4	
Candidate	Party	Total	
BUDGET OVERRRIDE CONTINUATION, YES	NON	14,721	56.34%
BUDGET OVERRIDE CONTINUATION, NO	NON	11,407	43.66%
Total Votes		26,128	
		Total	

Page: 35 of 78 11/21/2022 11:42:38 AM

Glendale UHSD #205-GBM-4yr (Vote for 2)

		Total	
Times Cast		86,524 / 158,455	54.60%
Undervotes		82,315	
Overvotes		29	
Candidate	Party	Total	
KENNEDY, PATTY	NON	35,367	39.00%
ULAN, PAUL	NON	22,919	25.28%
VEIDMARK, NATALIE EVANS	NON	31,774	35.04%
Write-in		615	0.68%
Total Votes		90,675	
		Total	

Glendale UHSD #205-QUESTION (Vote for 1)

		Total	
Times Cast		86,524 / 158,455	54.60%
Undervotes		13,880	
Overvotes		18	
Candidate	Party	Total	
BUDGET OVERRRIDE CONTINUATION, YES	NON	44,420	61.16%
BUDGET OVERRIDE CONTINUATION, NO	NON	28,206	38.84%
Total Votes	Total Votes		

Phoenix UHSD #210 Ward 2-GBM (Vote for 1)

Total

		Total	
Times Cast		31,508 / 61,661	51.10%
Undervotes		10,358	
Overvotes		155	
Candidate	Party	Total	
AVERSA, ALAN	NON	7,758	36.95%
OLIVER, SIGNA R.	NON	13,054	62.18%
Write-in		183	0.87%
Total Votes		20,995	
		Total	

Page: 36 of 78 11/21/2022 11:42:38 AM

35,184

Total

Phoenix UHSD #210 Ward 3-GBM (Vote for 1)

		Total	
Times Cast		57,385 / 80,896	70.94%
Undervotes		22,108	
Overvotes		93	
Candidate	Party	Total	
	Party		
LUCKING, CHARLES W.	NON	12,762	36.27%
PARRA, STEPHANIE	NON	22,174	63.02%
Write-in		248	0.70%

Tempe UHSD #213-GBM-4yr (Vote for 2)

Total Votes

rempe criss	" -1 0 02111	T J1 (100010	
		Total	
Times Cast		116,706 / 174,218	66.99%
Undervotes		111,405	
Overvotes		237	
Candidate	Party	Total	
BARRAZA, ANDRES A.	NON	38,245	31.47%
KINGSLEY, STEPHAN	NON	32,620	26.84%
STEELE, AMANDA	NON	49,750	40.94%
Write-in		918	0.76%
Total Votes		121,533	
		Total	

Tempe UHSD #213-QUESTION 1 (Vote for 1)

		Total	
Times Cast		116,706 / 174,218	66.99%
Undervotes		15,856	
Overvotes		39	
Candidate	Party	Total	
BOND APPROVAL, YES	NON	59,253	58.78%
BOND APPROVAL, NO	NON	41,558	41.22%
Total Votes		100,811	
		Total	

Page: 37 of 78 11/21/2022 11:42:38 AM

Tempe UHSD #213-QUESTION 2 (Vote for 1)

		Total	
Times Cast		116,706 / 174,218	66.99%
Undervotes		16,415	
Overvotes		30	
Candidate	Party	Total	

Candidate	Party	Total	
BUDGET OVERRRIDE CONTINUATION, YES	NON	59,875	59.72%
BUDGET OVERRIDE CONTINUATION, NO	NON	40,386	40.28%
Total Votes		100,261	
		Total	

Tempe UHSD #213-QUESTION 3 (Vote for 1)

	Total	
Times Cast	116,706 / 174,218	66.99%
Undervotes	15,905	
Overvotes	17	

Candidate	Party	Total	
BUDGET INCREASE, YES	NON	59,909	59.44%
BUDGET INCREASE, NO	NON	40,875	40.56%
Total Votes		100,784	
		Total	

Tolleson UHSD #214-GBM-4yr (Vote for 2)

	Total	
Times Cast	37,625 / 85,829	43.84%
Undervotes	33,107	
Overvotes	43	

Candidate	Party	Total	
AVILA SOLIS, EMILIO	NON	12,290	29.22%
DEL PALACIO, DEVIN	NON	12,579	29.91%
LUNA-NÁJERA, ELDA	NON	16,730	39.78%
Write-in		458	1.09%
Total Votes		42,057	
		Total	

Page: 38 of 78 11/21/2022 11:42:38 AM

Tolleson UHSD #214-QUESTION (Vote for 1)

		Total	
Times Cast		37,625 / 85,829	43.84%
Undervotes		7,515	
Overvotes		13	
Candidate	Party	Total	
SALE, LEASE OR EXCHANGE OF REAL PROPERTY, YES	NON	18,126	60.23%
SALE, LEASE OR EXCHANGE OF REAL PROPERTY, NO	NON	11,971	39.77%
Total Votes		30,097	

Agua Fria UHSD #216-QUESTION 1 (Vote for 1)

Total

		Total	
Times Cast		58,182 / 91,906	63.31%
Undervotes		6,856	
Overvotes		15	
Candidate	Party	Total	
BOND APPROVAL, YES	NON	25,286	49.28%
BOND APPROVAL, NO	NON	26,025	50.72%
Total Votes		51,311	
		Total	

Agua Fria UHSD #216-QUESTION 2 (Vote for 1)

		Total	
Times Cast		58,182 / 91,906	63.31%
Undervotes		6,898	
Overvotes		11	
Candidate	Party	Total	
BUDGET OVERRRIDE CONTINUATION, YES	NON	26,612	51.90%
BUDGET OVERRIDE CONTINUATION, NO	NON	24,661	48.10%
Total Votes		51,273	
		Total	

Page: 39 of 78 11/21/2022 11:42:38 AM

Phoenix ESD #1-QUESTION 1 (Vote for 1)

		Total	
Times Cast		16,612 / 28,073	59.17%
Undervotes		2,223	
Overvotes		8	
Candidate	Party	Total	
BOND APPROVAL, YES	NON	9,936	69.09%
BOND APPROVAL, NO	NON	4,445	30.91%
Total Votes		14,381	
		Total	

Phoenix ESD #1-QUESTION 2 (Vote for 1)

	Total	
Times Cast	16,612 / 28,073 59	9.17%
Undervotes	2,439	
Overvotes	4	

Candidate	Party	Total	
SALE, LEASE OR EXCHANGE OF REAL PROPERTY, YES	NON	10,395	73.36%
SALE, LEASE OR EXCHANGE OF REAL PROPERTY, NO	NON	3,774	26.64%
Total Votes		14,169	
		Total	

Tempe ESD #3-QUESTION (Vote for 1)

	Total	
Times Cast	42,570 / 71,802	59.29%
Undervotes	5,617	
Overvotes	9	

Candidate	Party	Total	
BOND APPROVAL, YES	NON	23,593	63.86%
BOND APPROVAL, NO	NON	13,351	36.14%
Total Votes		36,944	
		Total	

Page: 40 of 78 11/21/2022 11:42:38 AM

Mesa USD #4-GBM-4yr (Vote for 2)

		Total	
Times Cast		166,078 / 264,744	62.73%
Undervotes		114,886	
Overvotes		893	
Candidate	Party	Total	
DEER, RAY	NON	13,685	6.35%
HAMLET, CHRIS	NON	16,997	7.89%
HUTCHINSON, MARCIE	NON	51,623	23.96%
MARTINEZ, JACOB D.	NON	33,881	15.72%
STEELE, ED	NON	31,837	14.77%
WALDEN, RACHEL	NON	47,439	22.02%
WRIGHT, J.R.	NON	19,481	9.04%
Write-in		541	0.25%
Total Votes		215,484	
		Total	

Washington ESD #6-GBM-4yr (Vote for 2)

		Total	
Times Cast		67,484 / 117,022	57.67%
Undervotes		64,725	
Overvotes		21	
Candidate	Party	Total	
ADAMS, BILL	NON	21,483	30.60%
CLAYTON, KYLE	NON	23,897	34.04%
VALENZUELA, TAMILLIA N.	NON	24,367	34.71%
Write-in		454	0.65%
Total Votes		70,201	
		Total	

Washington ESD #6-QUESTION 1 (Vote for 1)

		Total	
Times Cast		67,484 / 117,022	57.67%
Undervotes		9,238	
Overvotes		9	
Candidate	Party	Total	
BOND APPROVAL, YES	NON	32,739	56.22%
BOND APPROVAL, NO	NON	25,498	43.78%
Total Votes		58,237	
		Total	

Page: 41 of 78 11/21/2022 11:42:38 AM

Washington ESD #6-QUESTION 2 (Vote for 1)

		Total	
Times Cast		67,484 / 117,022	57.67%
Undervotes		9,336	
Overvotes		10	
Candidate	Party	Total	
BUDGET OVERRRIDE CONTINUATION, YES	NON	35,162	60.48%
BUDGET OVERRRIDE CONTINUATION, NO	NON	22,976	39.52%
Total Votes		58,138	
		Total	

Wilson ESD #7-GBM-2yr (Vote for 1)

		Total	
Times Cast		297 / 923	32.18%
Undervotes		260	
Overvotes		0	
Candidate	Party	Total	

Candidate	Party	Total	
No Candidate			
Write-in		37	100.00%
Total Votes		37	

		Total	
BANDA LOPEZ, HECTOR	WRITE-IN	6	16.22%
FELIX, MARIA E.	WRITE-IN	8	21.62%
NOT QUALIFIED	WRITE-IN	23	62.16%

Osborn ESD #8-GBM-4yr (Vote for 2)

	Total	
Times Cast	14,616 / 22,012	66.40%
Undervotes	11,509	
Overvotes	44	

Candidate	Party	Total	
CAHAL, JOHN MARTIN	NON	1,374	7.79%
FLAMAND, JUAN CARLOS	NON	3,717	21.08%
GREENBERG, LEANNE	NON	4,403	24.97%
RAMOS, VIOLETA M.	NON	4,552	25.81%
THOMPSON, ERIC	NON	3,506	19.88%
Write-in		83	0.47%
Total Votes		17,635	
		Total	

Page: 42 of 78 11/21/2022 11:42:38 AM

Osborn ESD #8-QUESTION (Vote for 1)

		Total	
Times Cast		14,616 / 22,012	66.40%
Undervotes		2,161	
Overvotes		1	
Candidate	Party	Total	
BUDGET OVERRRIDE			

Candidate	Party	Total	
BUDGET OVERRRIDE CONTINUATION, YES	NON	9,436	75.77%
BUDGET OVERRIDE CONTINUATION, NO	NON	3,018	24.23%
Total Votes		12,454	
		Total	

Wickenburg USD #9-QUESTION (Vote for 1)

	Total	
Times Cast	9,622 / 12,044	79.89%
Undervotes	1,200	
Overvotes	0	

Candidate	Party	Total	
BUDGET OVERRRIDE CONTINUATION, YES	NON	4,803	57.03%
BUDGET OVERRIDE CONTINUATION, NO	NON	3,619	42.97%
Total Votes		8,422	
		Total	

Peoria USD #11-GBM-4yr (Vote for 2)

	Total	
Times Cast	98,688 / 150,178 65.7	'1%
Undervotes	80,722	
Overvotes	43	

Candidate	Party	Total	
EWING, MELISSA ANNE	NON	38,324	32.88%
ROOKS, HEATHER KAY	NON	42,442	36.41%
UPDEGRAFF-DAY, DEVON N.	NON	35,223	30.22%
Write-in		579	0.50%
Total Votes		116,568	
		Total	

Page: 43 of 78 11/21/2022 11:42:38 AM

Creighton ESD #14-QUESTION (Vote for 1)

Total	
16,622 / 28,315	58.70%
2,713	
2	
	16,622 / 28,315

Candidate	Party	Total	
BUDGET OVERRRIDE CONTINUATION, YES	NON	8,770	63.06%
BUDGET OVERRIDE CONTINUATION, NO	NON	5,137	36.94%
Total Votes		13,907	
		Total	

Murphy ESD #21-GBM-4yr (Vote for 2)

	Total	
Times Cast	939 / 3,090	30.39%
Undervotes	702	
Overvotes	1	

Candidate	Party	Total	
AYALA, JENNIFER	NON	470	40.03%
COFFMAN, REBECCA A.	NON	201	17.12%
GONZALEZ, GUADALUPE M.	NON	488	41.57%
Write-in		15	1.28%
Total Votes		1,174	
		Total	

Murphy ESD #21-QUESTION (Vote for 1)

	Total	
Times Cast	939 / 3,090	30.39%
Undervotes	191	
Overvotes	2	

Candidate	Party	Total	
BUDGET OVERRRIDE CONTINUATION, YES	NON	500	67.02%
BUDGET OVERRIDE CONTINUATION, NO	NON	246	32.98%
Total Votes		746	
		Total	

Page: 44 of 78 11/21/2022 11:42:38 AM

Liberty ESD #25-GBM-4yr (Vote for 2)

		Total	
Times Cast		16,636 / 26,232	63.42%
Undervotes		16,237	
Overvotes		16	
Candidate	Party	Total	
AGUIRE, MARK A.	NON	5,262	30.95%
JENSEN, PAUL D.	NON	5,111	30.06%
PARKS, BRYAN A.	NON	6,474	38.08%
Write-in		156	0.92%
Total Votes		17,003	
		Total	

Liberty ESD #25-QUESTION (Vote for 1)

		Total	
Times Cast		16,636 / 26,232	63.42%
Undervotes		1,561	
Overvotes		1	
Candidate	Party	Total	
BUDGET INCREASE, YES	NON	7,734	51.31%
BUDGET INCREASE, NO	NON	7,340	48.69%
Total Votes		15,074	
		Total	

Kyrene ESD #28-GBM-4yr (Vote for 2)

		Total	
Times Cast		74,136 / 102,416	72.39%
Undervotes		64,182	
Overvotes		22	
Candidate	Party	Total	
NELSON, TRINE	NON	28,318	33.69%
OHMAN, KRISTI	NON	24,107	28.68%
WALSH, KEVIN	NON	31,263	37.20%
Write-in		358	0.43%
Total Votes		84,046	
		Total	

Page: 45 of 78 11/21/2022 11:42:38 AM

Buckeye ESD #33-GBM-4yr (Vote for 2)

		Total	
Times Cast		11,363 / 23,297	48.77%
Undervotes		10,362	
Overvotes		5	
Candidate	Party	Total	

Candidate	Party	Total	
CORNELL, DANIELLE L.	NON	4,029	32.61%
HUNT, JANE	NON	3,927	31.79%
RAGSDALE, GINA	NON	4,256	34.45%
Write-in		142	1.15%
Total Votes		12,354	
		Total	

Madison ESD #38-GBM-4yr (Vote for 2)

	Total	
Times Cast	29,962 / 39,626	75.61%
Undervotes	31,380	
Overvotes	8	

Candidate	Party	Total	
KHAZAI, MITRA	NON	9,858	34.56%
ROBINSON, JONATHAN E.	NON	7,251	25.42%
THOMPSON, CHRISTINE M.	NON	11,292	39.58%
Write-in		127	0.45%
Total Votes		28,528	
		Total	

Madison ESD #38-QUESTION (Vote for 1)

	Total	
Times Cast	29,962 / 39,626	75.61%
Undervotes	4,168	
Overvotes	3	

Candidate	Party	Total	
BUDGET INCREASE, YES	NON	15,817	61.33%
BUDGET INCREASE, NO	NON	9,974	38.67%
Total Votes		25,791	
		Total	

Page: 46 of 78 11/21/2022 11:42:38 AM

Gilbert USD #41-GBM-4yr (Vote for 2)

		Total	
Times Cast		86,834 / 128,965	67.33%
Undervotes		71,132	
Overvotes		70	
Candidate	Party	Total	
EVANS, COLLETTE	NON	21,996	21.48%
HUMPHERYS, JILL	NON	29,408	28.72%
JONAS, TRINA	NON	20,011	19.54%
THOMPSON, CHAD	NON	30,600	29.88%
Write-in		381	0.37%
Total Votes		102,396	
		Total	

Fowler ESD #45-GBM-4yr (Vote for 2)

		-	
		Total	
Times Cast		4,992 / 13,027	38.32%
Undervotes		3,460	
Overvotes		8	
Candidate	Party	Total	
LOBATO, MARVENE	NON	964	14.81%
MONTOYA, FRANCISCA	NON	1,985	30.50%
PEREZ, LISA M.	NON	1,886	28.98%
SUN, LEEZAH	NON	1,629	25.03%
Write-in		44	0.68%
Total Votes		6,508	
		Total	

Fowler ESD #45-QUESTION (Vote for 1)

		Total	
Times Cast		4,992 / 13,027	38.32%
Undervotes		688	
Overvotes		3	
Candidate	Party	Total	
BOND APPROVAL, YES	NON	2,306	53.62%
BOND APPROVAL, NO	NON	1,995	46.38%
Total Votes		4,301	
		Total	

Page: 47 of 78 11/21/2022 11:42:38 AM

Scottsdale USD #48-GBM-4yr (Vote for 2)

		Total	
Times Cast		119,784 / 158,755	75.45%
Undervotes		81,821	
Overvotes		169	
Candidate	Party	Total	
CARNEY, AMY L.	NON	38,859	24.69%
GAUDIO, MARY E.	NON	32,168	20.44%
KECK, ANDREA	NON	15,806	10.04%
VAULES, ROBB	NON	34,882	22.16%
WERNER, CARINE	NON	35,300	22.43%
Write-in		394	0.25%
Total Votes		157,409	
		Total	

Scottsdale USD #48-QUESTION (Vote for 1)

		Total	
Times Cast		119,784 / 158,755	75.45%
Undervotes		15,817	
Overvotes		28	
Candidate	Party	Total	
BUDGET INCREASE, YES	NON	54,702	52.63%
BUDGET INCREASE, NO	NON	49,237	47.37%
Total Votes		103,939	
		Total	

Laveen ESD #59-GBM-4yr (Vote for 2)

		Total	
Times Cast		14,225 / 27,142	52.41%
Undervotes		9,761	
Overvotes		11	
Candidate	Party	Total	
ABEGG, LINDA	NON	5,649	30.26%
BARRAGAN, JILL M.	NON	5,320	28.50%
RAND, SIMIR	NON	3,104	16.63%
WARD, FERN R.	NON	4,483	24.02%
Write-in		111	0.59%
Total Votes		18,667	
		Total	

Page: 48 of 78 11/21/2022 11:42:38 AM

Higley USD #60-GBM-4yr (Vote for 2)

	Total
Times Cast	35,434 / 52,038 68.09%
Undervotes	25,987
Overvotes	23

Candidate	Party	Total	
GARRETT, BROOKE	NON	10,770	24.02%
MORALES, ROY E.	NON	10,592	23.62%
VAN HOEK, ANNA	NON	11,579	25.83%
WADE, AMANDA	NON	11,730	26.16%
Write-in		164	0.37%
Total Votes		44,835	
		Total	

Higley USD #60-QUESTION (Vote for 1)

	Total	
Times Cast		68.09%
Undervotes		
Overvotes		
Party	Total	
	Party	35,434 / 52,038 4,031 5

Candidate	Party	Total	
BOND APPROVAL, YES	NON	13,142	41.86%
BOND APPROVAL, NO	NON	18,256	58.14%
Total Votes		31,398	
		Total	

Union ESD #62-QUESTION 1 (Vote for 1)

	Total	
Times Cast	2,944 / 7,340	40.11%
Undervotes	341	
Overvotes	0	

Candidate	Party	Total	
BOND APPROVAL, YES	NON	1,320	50.71%
BOND APPROVAL, NO	NON	1,283	49.29%
Total Votes		2,603	
		Total	

Page: 49 of 78 11/21/2022 11:42:38 AM

Union ESD #62-QUESTION 2 (Vote for 1)

		Total	
Times Cast		2,944 / 7,340	40.11%
Undervotes		334	
Overvotes		3	
Candidate	Party	Total	
BUDGET INCREASE, YES	NON	1,437	55.12%
BUDGET INCREASE, NO	NON	1,170	44.88%
Total Votes		2,607	
		Total	

Littleton ESD #65-GBM-4yr (Vote for 2)

		Total	
Times Cast		10,219 / 23,611	43.28%
Undervotes		8,996	
Overvotes		8	
Candidate	Party	Total	
CENICEROS, MARKUS R.	NON	4,120	36.06%
NIELSON, CURTIS	NON	3,016	26.40%
SOUCINEK, AMY E.	NON	4,191	36.68%
Write-in		99	0.87%
Total Votes		11,426	
		Total	

Littleton ESD #65-GBM-2yr (Vote for 1)

		Total	
Times Cast	Times Cast		43.28%
Undervotes		3,728	
Overvotes		69	
Candidate	Party	Total	
BARNETT, RACHEL R.	NON	4,689	73.01%
WHITE, MAX	NON	1,653	25.74%
Write-in		80	1.25%
Total Votes		6,422	
		Total	

Page: 50 of 78 11/21/2022 11:42:38 AM

Roosevelt ESD #66-GBM-4yr (Vote for 2)

		Total	
Times Cast	Times Cast		48.80%
Undervotes		23,210	
Overvotes		10	
Candidate	Party	Total	
DAILEY, JOSEPH	NON	7,585	23.94%
FRANKIEWICZ, MEGAN	NON	9,382	29.61%
HODGE, ASHLEY	NON	14,519	45.83%
Write-in		196	0.62%
Total Votes		31,682	
		Total	

Alhambra ESD #68-GBM-4yr (Vote for 2)

		Total	
Times Cast		11,102 / 26,822	41.39%
Undervotes		9,231	
Overvotes		11	
Candidate	Party	Total	
NEVAREZ, MATHEW "MAT"	NON	4,112	31.75%
O'NEIL FRANTZ, CATHLEEN M.	NON	3,942	30.44%
SOLORIO ACUÑA, CHRISTIAN	NON	4,785	36.95%
Write-in		112	0.86%
Total Votes		12,951	

Paradise Valley USD #69-GBM-4yr (Vote for 2)

		Total	
Times Cast		115,487 / 161,851	71.35%
Undervotes		87,384	
Overvotes		1,017	
Candidate	Party	Total	
CHRISTENSEN, SANDRA	NON	34,247	24.19%
EVENSON, SHERYL	NON	15,130	10.69%
JACKSON, EDWARD	NON	28,481	20.12%
MATURA, SUSAN	NON	29,881	21.11%
PANTERA, TONY	NON	33,242	23.48%
Write-in		575	0.41%
Total Votes		141,556	
		Total	

Page: 51 of 78 11/21/2022 11:42:38 AM

Paradise Valley USD #69-GBM-2yr (Vote for 1)

		Total	
Times Cast		115,487 / 161,851	71.35%
Undervotes		39,634	
Overvotes	Overvotes		
Candidate	Party	Total	
BAKER, KERRY L.	NON	38,665	51.07%
FARR, LISANNE "LISA"	NON	36,827	48.64%
Write-in		223	0.29%
Total Votes		75,715	
		Total	

Paradise Valley USD #69-QUESTION (Vote for 1)

		Total	
Times Cast		115,487 / 161,851	71.35%
Undervotes		20,186	
Overvotes	Overvotes		
Candidate	Party	Total	
BUDGET OVERRRIDE CONTINUATION, YES	NON	54,150	56.83%
BUDGET OVERRIDE CONTINUATION, NO	NON	41,131	43.17%
Total Votes		95,281	
		Total	

Litchfield ESD #79-GBM-4yr (Vote for 2)

		Total	
Times Cast		44,646 / 64,808	68.89%
Undervotes		44,180	
Overvotes		29	
Candidate	Party	Total	
DOWLING, DENNIS R.	NON	14,195	31.51%
MORAN, KIMBERLY	NON	14,653	32.52%
OWENS, RYAN	NON	15,926	35.35%
Write-in		280	0.62%
Total Votes		45,054	
		Total	

Page: 52 of 78 11/21/2022 11:42:38 AM

Litchfield ESD #79-QUESTION (Vote for 1)

		Total	
Times Cast		44,646 / 64,808	68.89%
Undervotes		5,643	
Overvotes		7	
Candidate	Party	Total	

Candidate	Party	Total	
BUDGET OVERRRIDE CONTINUATION, YES	NON	21,602	55.40%
BUDGET OVERRIDE CONTINUATION, NO	NON	17,394	44.60%
Total Votes		38,996	
		Total	

Chandler USD #80-GBM-4yr (Vote for 2)

	Total
Times Cast	113,035 / 163,271 69.23%
Undervotes	79,138
Overvotes	261

Candidate	Party	Total	
BRUNER, LARA	NON	27,765	18.96%
ESTES, MARILOU	NON	20,586	14.06%
GOLLA, CHARLOTTE	NON	29,060	19.85%
ROHRS, KURT D.	NON	34,471	23.54%
SERRANO, PATTI	NON	34,177	23.34%
Write-in		351	0.24%
Total Votes		146,410	
		Total	

Nadaburg ESD #81-QUESTION 1 (Vote for 1)

		Total	
Times Cast		4,673 / 7,115	65.68%
Undervotes		382	
Overvotes		3	
Candidate	Party	Total	
Carididate	rarty	Total	
BOND APPROVAL, YES	NON	1,700	39.65%
BOND APPROVAL, NO	NON	2,588	60.35%
Total Votes		4,288	
		Total	

Page: 53 of 78 11/21/2022 11:42:38 AM

Nadaburg ESD #81-QUESTION 2 (Vote for 1)

	Total
Times Cast	4,673 / 7,115 65.68%
Undervotes	508
Overvotes	4

Candidate	Party	Total	
JOIN WEST-MEC CAREER TECHNICAL EDUCATION DESTRICT, YES	NON	2,981	71.64%
JOIN WEST-MEC CAREER TECHNICAL EDUCATION DESTRICT, NO	NON	1,180	28.36%
Total Votes		4,161	
		Total	

Cartwright ESD #83-GBM-4yr (Vote for 2)

	Total	
Times Cast	13,710 / 38,696	35.43%
Undervotes	10,319	
Overvotes	13	

Candidate	Party	Total	
CANTU, DANIEL	NON	3,701	21.67%
HERNANDEZ, LYDIA	NON	8,002	46.86%
LOPEZ, PEDRO ANTONIO	NON	5,258	30.79%
Write-in		114	0.67%
Total Votes		17,075	
		Total	

Cartwright ESD #83-QUESTION (Vote for 1)

	Total	
Times Cast	13,710 / 38,696	35.43%
Undervotes	2,366	
Overvotes	4	

Candidate	Party	Total	
BUDGET OVERRRIDE CONTINUATION, YES	NON	7,600	67.02%
BUDGET OVERRIDE CONTINUATION, NO	NON	3,740	32.98%
Total Votes		11,340	
		Total	

Page: 54 of 78 11/21/2022 11:42:38 AM

Dysart USD #89-GBM-4yr (Vote for 2)

		Total	
Times Cast		73,228 / 115,433	63.44%
Undervotes		55,516	
Overvotes		68	
Candidate	Party	Total	
CONIAM, T. WILLIAM	NON	20,217	22.26%
DENSMORE, DAWN	NON	23,934	26.36%
DRAKE, JENNIFER	NON	27,119	29.87%
MOLLICA, TINA	NON	19,237	21.19%
Write-in		297	0.33%
Total Votes		90,804	
		Total	

Saddle Mountain USD #90-GBM-4yr (Vote for 2)

		Total	
Times Cast		4,645 / 8,632	53.81%
Undervotes		3,713	
Overvotes		15	
Candidate	Party	Total	
AMARAL, AMY MARIE	NON	1,419	25.58%
BLACKSON, DANIEL E.	NON	1,585	28.57%
COSTELLO, JAMES S.	NON	1,394	25.13%
WAID, JOHN DUKE	NON	1,099	19.81%
Write-in		50	0.90%
Total Votes		5,547	
		Total	

Cave Creek USD #93-GBM-4yr (Vote for 2)

		Total	
Times Cast		42,749 / 51,293	83.34%
Undervotes		30,223	
Overvotes		26	
Candidate	Party	Total	
BROWN, SCOTT	NON	15,385	27.86%
BUNKERS, BRIAN KENDALL	NON	10,467	18.95%
CUMMENS, CINDY	NON	14,144	25.61%
ULMER, JACKIE L.	NON	15,131	27.40%
Write-in		96	0.17%
Total Votes		55,223	
		Total	

Page: 55 of 78 11/21/2022 11:42:38 AM

Cave Creek USD #93-QUESTION (Vote for 1)

		Total	
Times Cast		42,749 / 51,293	83.34%
Undervotes		4,506	
Overvotes		10	
Candidate	Party	Total	
BUDGET INCREASE, YES	NON	15,964	41.75%
BUDGET INCREASE, NO	NON	22,269	58.25%
Total Votes	NON		30.2376
Total votes		38,233	
		Total	

Queen Creek USD #95-GBM-4yr (Vote for 2)

		Total	
Times Cast		32,783 / 46,836	70.00%
Undervotes		29,265	
Overvotes		13	
Candidate	Party	Total	
BRAGUE, KEN D.	NON	9,336	25.74%
DAVIS, SAMANTHA	NON	13,920	38.37%
KNOX, JAMES	NON	12,854	35.43%
Write-in		165	0.45%
Total Votes		36,275	
		Total	

Queen Creek USD #95-QUESTION (Vote for 1)

		Total	
Times Cast		32,783 / 46,836	70.00%
Undervotes		3,467	
Overvotes		10	
Candidate	Party	Total	
BOND APPROVAL, YES	NON	13,214	45.09%
BOND APPROVAL, NO	NON	16,092	54.91%
Total Votes		29,306	
		Total	

Page: 56 of 78 11/21/2022 11:42:38 AM

Deer Valley USD #97-GBM-4yr (Vote for 2)

		Total	
Times Cast		110,606 / 162,628	68.01%
			00.0176
Undervotes		78,965	
Overvotes		68	
Candidate	Party	Total	
BECKMAN, CRAIG	NON	31,259	22.00%
BOUIE, TONY	NON	34,269	24.11%
CARVER, PAUL	NON	37,366	26.29%
SIMACEK, STEPHANIE N.	NON	38,837	27.33%
Write-in		380	0.27%
Total Votes		142,111	
		Total	

Fountain Hills USD #98-GBM-4yr (Vote for 3)

		Total	
Times Cast		14,980 / 18,423	81.31%
Undervotes		22,290	
Overvotes		14	
Candidate	Party	Total	
ACKER, LILLIAN G.	NON	4,425	19.57%
AMSTUTZ, JENNY "GUERRETTE"	NON	2,898	12.82%
LAMAR, TARA	NON	4,200	18.58%
REID, MADICYN	NON	4,719	20.87%
SETTLE, LIBBY L.	NON	6,293	27.84%
Write-in		73	0.32%
Total Votes		22,608	
		Total	

Fountain Hills USD #98-QUESTION 1 (Vote for 1)

		Total	
Times Cast		14,980 / 18,423	81.31%
Undervotes		1,272	
Overvotes		1	
	_		
Candidate	Party	Total	
BOND APPROVAL, YES	NON	5,949	43.40%
BOND APPROVAL, NO	NON	7,758	56.60%
Total Votes		13,707	
		Total	

Page: 57 of 78 11/21/2022 11:42:38 AM

Fountain Hills USD #98-QUESTION 2 (Vote for 1)

		Total	
Times Cast		14,980 / 18,423	81.31%
Undervotes		1,220	
Overvotes		2	
Candidate	Party	Total	
BUDGET INCREASE, YES	NON	6,224	45.24%
BUDGET INCREASE, NO	NON	7,534	54.76%
Total Votes		13,758	
		Total	

El Mirage-PROPOSITION 475 (Vote for 1)

		Total	
Times Cast		7,108 / 15,832	44.90%
Undervotes		958	
Overvotes		0	
Candidate	Party	Total	
YES	NON	3,853	62.65%
NO	NON	2,297	37.35%
Total Votes		6,150	
		Total	

Gilbert-Councilmember (Vote for 1)

		Total	
Times Cast		110,864 / 161,431	68.68%
Undervotes		30,594	
Overvotes		46	
Candidate	Party	Total	
BUCHLI, BOBBI	NON	40,393	50.35%
SPENCE, BILL	NON	39,217	48.88%
Write-in		614	0.77%
Total Votes		80,224	
		Total	

Page: 58 of 78 11/21/2022 11:42:38 AM

Mesa Dist 4-Councilmember (Vote for 1)

		Total	
Times Cast		16,251 / 32,977	49.28%
Undervotes		4,085	
Overvotes		11	
Candidate	Party	Total	
DUFF, JENN	NON	6,765	55.66%
GLOVER, TRISTA GUZMAN	NON	5,326	43.82%
Write-in		64	0.53%
Total Votes		12,155	

Mesa-QUESTION 1 (Vote for 1)

		Total	
Times Cast		174,444 / 274,020	63.66%
Undervotes		28,452	
Overvotes		60	
Candidate	Party	Total	
YES	NON	111,173	76.18%
NO	NON	34,759	23.82%
Total Votes		145,932	
		Total	

Mesa-QUESTION 2 (Vote for 1)

		Total	
Times Cast		174,444 / 274,020	63.66%
Undervotes		21,190	
Overvotes		50	
Candidate	Party	Total	
BOND APPROVAL, YES	NON	106,079	69.24%
BOND APPROVAL, NO	NON	47,125	30.76%
Total Votes		153,204	
		Total	

Page: 59 of 78 11/21/2022 11:42:38 AM

Mesa-PROPOSITION 476 (Vote for 1)

		Total	
Times Cast		174,444 / 274,020	63.66%
Undervotes		29,253	
Overvotes		82	
Candidate	Party	Total	
YES	NON	95,944	66.12%
NO	NON	49,165	33.88%
Total Votes		145,109	
		Total	

Mesa-PROPOSITION 477 (Vote for 1)

		Total	
Times Cast		174,444 / 274,020	63.66%
Undervotes		31,820	
Overvotes		35	
Candidate	Party	Total	
YES	NON	99,392	69.71%
NO NON		43,197	30.29%
Total Votes		142,589	

Total

Peoria-Mayor (Vote for 1)

		Total	
Times Cast		79,259 / 117,141	67.66%
Undervotes		10,611	
Overvotes		41	
Candidate	Party	Total	

Candidate	Party	Total	
BECK, JASON	NON	36,935	53.84%
BINSBACHER, BRIDGET	NON	31,518	45.94%
Write-in		154	0.22%
Total Votes		68,607	
		Total	

Page: 60 of 78 11/21/2022 11:42:38 AM

Peoria-Mesquite-Councilmember (Vote for 1)

		Total	
Times Cast		17,204 / 22,145	77.69%
Undervotes		4,888	
Overvotes		14	
Candidate	Party	Total	
DOUGLAS, DIANE	NON	5,831	47.40%
SHAFER, BRAD	NON	6,438	52.33%
Write-in		33	0.27%
Total Votes		12,302	
		Total	

Peoria-Palo Verde-Councilmember (Vote for 1)

		T	
		Total	
Times Cast		11,872 / 18,533	64.06%
Undervotes		5,364	
Overvotes		1	
Candidate	Party	Total	
FINN, MICHAEL	NON	6,403	98.40%
Write-in		104	1.60%
Total Votes		6,507	
		Total	

Peoria-Acacia-Councilmember (Vote for 1)

		Total	
Times Cast		9,923 / 17,258	57.50%
Undervotes		2,431	
Overvotes		6	
Candidate	Party	Total	
CRAWFORD, JENNIFER	NON	3,875	51.76%
HUNT, VICKI	NON	3,572	47.72%
Write-in		39	0.52%
Total Votes		7,486	
		Total	

Page: 61 of 78 11/21/2022 11:42:38 AM

Peoria-Pine-Councilmember (Vote for 1)

		Total	
Times Cast		8,757 / 16,096	54.40%
Undervotes		3,379	
Overvotes		0	
Candidate	Party	Total	
DUNN, DENETTE	NON	5,279	98.16%
Write-in		99	1.84%
Total Votes		5,378	
		Total	

Phoenix Dist 2-Councilmember (Vote for 1)

		Total	
Times Cast		90,924 / 127,288	71.43%
Undervotes		28,314	
Overvotes		1,163	
Candidate	Party	Total	
EVANS, MATT	NON	10,645	17.32%
NIELSON, HELI	NON	18,201	29.62%
WARING, JIM	NON	32,444	52.80%
Write-in		157	0.26%
Total Votes		61,447	
		Total	

Phoenix Dist 4-Councilmember (Vote for 1)

		Total	
Times Cast		40,532 / 75,072	53.99%
Undervotes		13,644	
Overvotes		4	
Candidate	Party	Total	
PASTOR, LAURA	NON	26,226	97.55%
Write-in		658	2.45%
Total Votes		26,884	
		Total	

Page: 62 of 78 11/21/2022 11:42:38 AM

Phoenix Dist 6-Councilmember (Vote for 1)

		Total	
Times Cast		89,688 / 121,356	73.90%
Undervotes		26,166	
Overvotes		1,610	
Candidate	Party	Total	
CURTIN, HARRY	NON	3,917	6.33%
GREENE, JOAN	NON	10,036	16.21%
MOEREMANS, MARK	NON	6,234	10.07%
ROBINSON, KEVIN	NON	12,072	19.50%
SANCHEZ, MOSES	NON	10,098	16.31%
SCHOVILLE, JUAN	NON	1,291	2.09%
STONE, SAM	NON	10,548	17.04%
WILSON, KELLEN	NON	7,552	12.20%
Write-in		164	0.26%
Total Votes		61,912	
		Total	

Phoenix Dist 8-Councilmember (Vote for 1)

		Total	
Times Cast		45,530 / 90,458	50.33%
Undervotes		9,381	
Overvotes		848	
Candidate	Party	Total	
CEBALLOS VINER, DENISE	NON	4,057	11.49%
GARCIA, CARLOS	NON	13,896	39.36%
GRIEMSMANN, NICK "NICKG"	NON	3,858	10.93%
HODGE WASHINGTON, KESHA	NON	13,371	37.88%
Write-in		119	0.34%
Total Votes		35,301	
		Total	

Scottsdale-Councilmember (Vote for 1)

		Total	
Times Cast		126,398 / 164,507	76.83%
Undervotes		43,840	
Overvotes		893	
Candidate	Party	Total	
CARTER, PAMELA	NON	34,384	42.10%
GRAHAM, BARRY	NON	46,821	57.33%
Write-in		460	0.56%
Total Votes		81,665	
		Total	

Page: 63 of 78 11/21/2022 11:42:38 AM

Supreme Court BEENE, JAMES (Vote for 1)

		Total	
Times Cast		1,560,036 / 2,418,913	64.49%
Undervotes		519,193	
Overvotes		1,505	
Candidate	Party	Total	
YES	NON	701,964	67.54%
NO	NON	337,374	32.46%
Total Votes		1,039,338	
		Total	

Supreme Court MONTGOMERY, WILLIAM (Vote for 1)

		Total	
Times Cast		1,560,036 / 2,418,913	64.49%
Undervotes		490,988	
Overvotes		1,540	
Candidate	Party	Total	
YES	NON	526,693	49.34%
NO	NON	540,815	50.66%
Total Votes		1,067,508	
		Total	

Supreme Court TIMMER, ANN (Vote for 1)

		Total	
Times Cast		1,560,036 / 2,418,913	64.49%
Undervotes		528,147	
Overvotes		596	
Candidate	Party	Total	
YES	NON	698,800	67.76%
NO	NON	332,493	32.24%
Total Votes		1,031,293	
		Total	

Appeals Court BAILEY, CYNTHIA (Vote for 1)

		Total	
Times Cast		1,560,036 / 2,418,913	64.49%
Undervotes		561,540	
Overvotes		2,035	
Candidate	Party	Total	
YES	NON	617,844	62.00%
NO	NON	378,617	38.00%
Total Votes		996,461	
		Total	

Page: 64 of 78 11/21/2022 11:42:38 AM

Appeals Court CATTANI, KENT E. (Vote for 1)

		Total	
Times Cast		1,560,036 / 2,418,913	64.49%
Undervotes		601,695	
Overvotes		928	
Candidate	Party	Total	
YES	NON	662,994	69.25%
NO	NON	294,419	30.75%
Total Votes		957,413	
		Total	

Appeals Court GASS, DAVID (Vote for 1)

		Total	
Times Cast		1,560,036 / 2,418,913	64.49%
Undervotes		600,073	
Overvotes		398	
Candidate	Party	Total	
YES	NON	658,652	68.64%
NO	NON	300,913	31.36%
Total Votes		959,565	
		Total	

Superior Court ASTROWSKY, BRADLEY H. (Vote for 1)

		Total	
Times Cast		1,560,036 / 2,418,913	64.49%
Undervotes		605,441	
Overvotes		1,367	
Candidate	Party	Total	
YES	NON	592,487	62.16%
NO	NON	360,741	37.84%
Total Votes		953,228	
		Total	

Superior Court BACHUS, ALISON S. (Vote for 1)

		Total	
Times Cast		1,560,036 / 2,418,913	64.49%
Undervotes		634,885	
Overvotes		848	
Candidate	Party	Total	
YES	NON	709,873	76.80%
NO	NON	214,430	23.20%
Total Votes		924,303	
		Total	

Page: 65 of 78 11/21/2022 11:42:38 AM

Superior Court BLAIR, MICHAEL C. (Vote for 1)

		Total	
Times Cast		1,560,036 / 2,418,913	64.49%
Undervotes		650,572	
Overvotes		598	
Candidate	Party	Total	
YES	NON	653,244	71.87%
NO	NON	255,622	28.13%
Total Votes		908,866	
		Total	

Superior Court BLANCHARD, JOHN LAXSON (Vote for 1)

		Total	
Times Cast		1,560,036 / 2,418,913	64.49%
Undervotes		657,262	
Overvotes		654	
Candidate	Party	Total	
YES	NON	584,287	64.77%
NO	NON	317,833	35.23%
Total Votes		902,120	
		Total	

Superior Court BRAIN, MARK H. (Vote for 1)

		Total	
Times Cast		1,560,036 / 2,418,913	64.49%
Undervotes		658,710	
Overvotes		527	
Candidate	Party	Total	
YES	NON	654,161	72.62%
NO	NON	246,638	27.38%
Total Votes		900,799	
		Total	

Superior Court BROOKS, ROBERT I. (Vote for 1)

		Total	
Times Cast		1,560,036 / 2,418,913	64.49%
Undervotes		652,780	
Overvotes		569	
Candidate	Party	Total	
YES	NON	682,908	75.32%
NO NON		223,779	24.68%
Total Votes		906,687	
		Total	

Page: 66 of 78 11/21/2022 11:42:38 AM

Superior Court CAMPAGNOLO, THEODORE (Vote for 1)

		Total	
Times Cast		1,560,036 / 2,418,913	64.49%
Undervotes		658,036	
Overvotes		536	
Candidate	Party	Total	
YES	NON	604,865	67.10%
NO	NON	296,599	32.90%
Total Votes		901,464	
		Total	

Superior Court COMO, GREGORY S. (Vote for 1)

		Total	
Times Cast		1,560,036 / 2,418,913	64.49%
Undervotes		661,809	
Overvotes		502	
Candidate	Party	Total	
YES	NON	652,065	72.64%
NO	NON	245,660	27.36%
Total Votes		897,725	
		Total	

Superior Court COOPER, KATHERINE "KAY" (Vote for 1)

		Total	
Times Cast		1,560,036 / 2,418,913	64.49%
Undervotes		654,992	
Overvotes		523	
Candidate	Party	Total	
YES	NON	643,345	71.13%
NO	NON	261,176	28.87%
Total Votes		904,521	
		Total	

Superior Court COVIL, MAX H. (Vote for 1)

		Total	
Times Cast		1,560,036 / 2,418,913	64.49%
Undervotes		665,384	
Overvotes		514	
Candidate	Party	Total	
YES	NON	590,103	66.00%
NO	NON	304,035	34.00%
Total Votes		894,138	
		Total	

Page: 67 of 78 11/21/2022 11:42:38 AM

Superior Court CRANDELL, RUSTY D. (Vote for 1)

		Total	
Times Cast		1,560,036 / 2,418,913	64.49%
Undervotes		615,686	
Overvotes		1,242	
Candidate	Party	Total	
YES	NON	452,571	47.99%
NO	NON	490,537	52.01%
Total Votes		943,108	
		Total	

Superior Court CRAWFORD, JANICE K. (Vote for 1)

		Total	
Times Cast		1,560,036 / 2,418,913	64.49%
Undervotes		662,714	
Overvotes		586	
Candidate	Party	Total	
YES	NON	669,863	74.70%
NO	NON	226,873	25.30%
Total Votes		896,736	
		Total	

Superior Court CULBERTSON, KRISTIN R. (Vote for 1)

		Total	
Times Cast		1,560,036 / 2,418,913	64.49%
Undervotes		662,457	
Overvotes		596	
Candidate	Party	Total	
YES	NON	610,766	68.09%
NO	NON	286,217	31.91%
Total Votes		896,983	
		Total	

Superior Court DAVIS, MARVIN L. (Vote for 1)

		Total	
Times Cast		1,560,036 / 2,418,913	64.49%
Undervotes		667,961	
Overvotes		538	
Candidate	Party	Total	
YES	NON	603,712	67.72%
NO	NON	287,825	32.28%
Total Votes		891,537	
		Total	

Page: 68 of 78 11/21/2022 11:42:38 AM

Superior Court EDELSTEIN, MONICA BELLAPRAVALU (Vote for 1)

		Total	
Times Cast		1,560,036 / 2,418,913	64.49%
Undervotes		655,240	
Overvotes		614	
Candidate	Party	Total	
YES	NON	579,974	64.14%
NO	NON	324,208	35.86%
Total Votes		904,182	
		Total	

Superior Court FINK, DEAN M. (Vote for 1)

		Total	
Times Cast		1,560,036 / 2,418,913	64.49%
Undervotes		661,129	
Overvotes		812	
Candidate	Party	Total	
YES	NON	612,351	68.18%
NO	NON	285,744	31.82%
Total Votes		898,095	
		Total	

Superior Court FISH, GEOFFREY H. (Vote for 1)

		Total	
Times Cast	Times Cast		64.49%
Undervotes		666,786	
Overvotes		664	
Candidate	Party	Total	
YES	NON	655,271	73.41%
NO	NON	237,315	26.59%
Total Votes		892,586	
		Total	

Superior Court FOX, DEWAIN D. (Vote for 1)

		Total	
Times Cast		1,560,036 / 2,418,913	64.49%
Undervotes		669,560	
Overvotes		519	
Candidate	Party	Total	
YES	NON	646,035	72.59%
NO	NON	243,922	27.41%
Total Votes		889,957	
		Total	

Page: 69 of 78 11/21/2022 11:42:38 AM

Superior Court GREEN, JENNIFER E. (Vote for 1)

		Total	
Times Cast		1,560,036 / 2,418,913	64.49%
Undervotes		656,974	
Overvotes		632	
Candidate	Party	Total	
YES	NON	704,914	78.11%
NO	NON	197,516	21.89%
Total Votes		902,430	
		Total	

Superior Court HERROD, MICHAEL JOHN (Vote for 1)

		Total	
Times Cast		1,560,036 / 2,418,913	64.49%
Undervotes		659,137	
Overvotes		580	
Candidate	Party	Total	
YES	NON	657,877	73.07%
NO	NON	242,442	26.93%
Total Votes		900,319	
		Total	

Superior Court HOPKINS, STEPHEN MATTHEW (Vote for 1)

		Total	
Times Cast	Times Cast		64.49%
Undervotes		596,092	
Overvotes		1,729	
Candidate	Party	Total	
YES	NON	353,211	36.71%
NO	NON	609,004	63.29%
Total Votes		962,215	
		Total	

Superior Court JULIAN, MELISSA IYER (Vote for 1)

		Total	
Times Cast		1,560,036 / 2,418,913	64.49%
Undervotes		672,219	
Overvotes		719	
Candidate	Party	Total	
YES	NON	607,790	68.51%
NO	NON	279,308	31.49%
Total Votes		887,098	
		Total	

Page: 70 of 78 11/21/2022 11:42:38 AM

Superior Court KIEFER, JOSEPH S. (Vote for 1)

		Total	
Times Cast		1,560,036 / 2,418,913	64.49%
Undervotes		668,252	
Overvotes		706	
Candidate	Party	Total	
YES	NON	655,533	73.57%
NO	NON	235,545	26.43%
Total Votes		891,078	
		Total	

Superior Court KREAMER, JOSEPH C. (Vote for 1)

		Total	
Times Cast		1,560,036 / 2,418,913	64.49%
Undervotes		669,742	
Overvotes		673	
Candidate	Party	Total	
YES	NON	645,948	72.61%
NO	NON	243,673	27.39%
Total Votes		889,621	
		Total	

Superior Court LEMAIRE, KERSTIN G. (Vote for 1)

		Total	
Times Cast		1,560,036 / 2,418,913	64.49%
Undervotes		672,401	
Overvotes		642	
Candidate	Party	Total	
YES	NON	598,312	67.45%
NO	NON	288,681	32.55%
Total Votes		886,993	
		Total	

Superior Court MARTIN, DANIEL G. (Vote for 1)

		Total	
Times Cast		1,560,036 / 2,418,913	64.49%
Undervotes		674,626	
Overvotes		668	
Candidate	Party	Total	
YES	NON	642,947	72.67%
NO	NON	241,795	27.33%
Total Votes		884,742	
		Total	

Page: 71 of 78 11/21/2022 11:42:38 AM

Superior Court MATA, JULIE ANN (Vote for 1)

		Total	
Times Cast		1,560,036 / 2,418,913	64.49%
Undervotes		670,523	
Overvotes		607	
Candidate	Party	Total	
YES	NON	673,651	75.78%
NO	NON	215,255	24.22%
Total Votes		888,906	
		Total	

Superior Court MOSKOWITZ, FRANK W. (Vote for 1)

		Total	
Times Cast		1,560,036 / 2,418,913	64.49%
Undervotes		678,070	
Overvotes		606	
Candidate	Party	Total	
YES	NON	624,637	70.87%
NO	NON	256,723	29.13%
Total Votes		881,360	
		Total	

Superior Court MYERS, SAM J. (Vote for 1)

		Total	
Times Cast		1,560,036 / 2,418,913	64.49%
Undervotes		672,037	
Overvotes		742	
Candidate	Party	Total	
YES	NON	620,109	69.89%
NO	NON	267,148	30.11%
Total Votes		887,257	
		Total	

Superior Court NICHOLLS, SUZANNE M. (Vote for 1)

		Total	
Times Cast		1,560,036 / 2,418,913	64.49%
Undervotes		678,231	
Overvotes		701	
Candidate	Party	Total	
YES	NON	622,079	70.60%
NO	NON	259,025	29.40%
Total Votes		881,104	
		Total	

Page: 72 of 78 11/21/2022 11:42:38 AM

Superior Court PINEDA, SUSANNA C. (Vote for 1)

		Total	
Times Cast		1,560,036 / 2,418,913	64.49%
Undervotes		656,985	
Overvotes		1,020	
Candidate	Party	Total	
YES	NON	569,126	63.09%
NO	NON	332,905	36.91%
Total Votes		902,031	
		Total	

Superior Court POLK, JAY M. (Vote for 1)

		Total	
Times Cast		1,560,036 / 2,418,913	64.49%
Undervotes		680,822	
Overvotes		580	
Candidate	Party	Total	
YES	NON	645,710	73.49%
NO	NON	232,924	26.51%
Total Votes		878,634	
		Total	

Superior Court RASSAS, MICHAEL Z. (Vote for 1)

		Total	
Times Cast		1,560,036 / 2,418,913	64.49%
Undervotes		673,503	
Overvotes	Overvotes		
Candidate	Party	Total	
YES	NON	615,252	69.46%
NO	NON	270,548	30.54%
Total Votes		885,800	
		Total	

Superior Court ROGERS, JOSHUA D. (Vote for 1)

		Total	
Times Cast		1,560,036 / 2,418,913	64.49%
Undervotes		683,176	
Overvotes		689	
Candidate	Party	Total	
YES	NON	640,769	73.13%
NO	NON	235,402	26.87%
Total Votes		876,171	
		Total	

Page: 73 of 78 11/21/2022 11:42:38 AM

Superior Court RUETER, JEFFREY A. (Vote for 1)

		Total	
Times Cast		1,560,036 / 2,418,913	64.49%
Undervotes		685,888	
Overvotes		582	
Candidate	Party	Total	
YES	NON	624,058	71.44%
NO	NON	249,508	28.56%
Total Votes		873,566	
		Total	

Superior Court RYAN-TOUHILL, JENNIFER (Vote for 1)

		Total	
Times Cast		1,560,036 / 2,418,913	64.49%
Undervotes		677,312	
Overvotes		767	
Candidate	Party	Total	
YES	NON	586,544	66.50%
NO	NON	295,413	33.50%
Total Votes		881,957	
		Total	

Superior Court SCHWARTZ, ARYEH D. (Vote for 1)

		Total	
Times Cast		1,560,036 / 2,418,913	64.49%
Undervotes		683,680	
Overvotes		618	
Candidate	Party	Total	
YES	NON	568,395	64.90%
NO	NON	307,343	35.10%
Total Votes		875,738	
		Total	

Superior Court SINCLAIR, JOAN M. (Vote for 1)

		Total	
Times Cast		1,560,036 / 2,418,913	64.49%
Undervotes		681,303	
Overvotes		564	
Candidate	Party	Total	
YES	NON	617,541	70.32%
NO	NON	260,628	29.68%
Total Votes		878,169	
		Total	

Page: 74 of 78 11/21/2022 11:42:38 AM

Superior Court STEINER, RONEE KORBIN (Vote for 1)

		Total	
Times Cast	Times Cast		64.49%
Undervotes		688,243	
Overvotes		547	
Candidate	Party	Total	
YES	NON	620,807	71.26%
NO	NON	250,439	28.74%
Total Votes		871,246	
		Total	

Superior Court SUKENIC, HOWARD D. (Vote for 1)

		Total	
Times Cast		1,560,036 / 2,418,913	64.49%
Undervotes		627,440	
Overvotes		1,483	
Candidate	Party	Total	
YES	NON	374,760	40.25%
NO	NON	556,353	59.75%
Total Votes		931,113	
		Total	

Superior Court SVOBODA, PAMELA HEARN (Vote for 1)

		Total	
Times Cast		1,560,036 / 2,418,913	64.49%
Undervotes		681,788	
Overvotes		611	
Candidate	Party	Total	
YES	NON	656,746	74.83%
NO	NON	220,891	25.17%
Total Votes		877,637	
		Total	

Superior Court VIOLA, DANIELLE J. (Vote for 1)

		Total	
Times Cast		1,560,036 / 2,418,913	64.49%
Undervotes		680,946	
Overvotes		617	
Candidate	Party	Total	
YES	NON	667,020	75.93%
NO	NON	211,453	24.07%
Total Votes		878,473	
		Total	

Page: 75 of 78 11/21/2022 11:42:38 AM

Superior Court WARNER, RANDALL H. (Vote for 1)

		Total	
Times Cast		1,560,036 / 2,418,913	64.49%
Undervotes		677,678	
Overvotes		846	
Candidate	Party	Total	
YES	NON	612,923	69.53%
NO	NON	268,589	30.47%
Total Votes		881,512	
		Total	

Superior Court WELTY, JOSEPH C. (Vote for 1)

		Total	
Times Cast		1,560,036 / 2,418,913	64.49%
Undervotes		679,498	
Overvotes		837	
Candidate	Party	Total	
YES	NON	589,749	67.04%
NO	NON	289,952	32.96%
Total Votes		879,701	
		Total	

Superior Court WESTERHAUSEN, TRACEY (Vote for 1)

		Total	
Times Cast		1,560,036 / 2,418,913	64.49%
Undervotes		673,284	
Overvotes		1,183	
Candidate	Party	Total	
YES	NON	608,245	68.68%
NO	NON	277,324	31.32%
Total Votes		885,569	
		Total	

Superior Court WHITEHEAD, ROY CHARLES (Vote for 1)

		Total	
Times Cast		1,560,036 / 2,418,913	64.49%
Undervotes		684,854	
Overvotes		1,217	
Candidate	Party	Total	
YES	NON	636,978	72.88%
NO	NON	236,987	27.12%
Total Votes		873,965	
		Total	

Page: 76 of 78 11/21/2022 11:42:38 AM

Superior Court WOO, CASSIE BRAY (Vote for 1)

		Total	
Times Cast		1,560,036 / 2,418,913	64.49%
Undervotes		673,857	
Overvotes		546	
	_		
Candidate	Party	Total	
YES	NON	681,284	76.93%
NO	NON	204,349	23.07%
Total Votes		885,633	
		Total	

PROPOSITION 128 (Vote for 1)

		Total	
Times Cast		1,560,036 / 2,418,913	64.49%
Undervotes		158,222	
Overvotes		843	
Candidate	Party	Total	
YES	NON	523,017	37.33%
NO	NON	877,954	62.67%
Total Votes		1,400,971	
		Total	

PROPOSITION 129 (Vote for 1)

		Total	
Times Cast		1,560,036 / 2,418,913	64.49%
Undervotes		149,666	
Overvotes		703	
Candidate	Party	Total	
YES	NON	778,711	55.24%
NO	NON	630,956	44.76%
Total Votes		1,409,667	
		Total	

PROPOSITION 130 (Vote for 1)

		Total	
Times Cast		1,560,036 / 2,418,913	64.49%
Undervotes		186,875	
Overvotes		618	
Candidate	Party	Total	
YES	NON	883,519	64.37%
NO	NON	489,024	35.63%
Total Votes		1,372,543	
		Total	

Page: 77 of 78 11/21/2022 11:42:38 AM

PROPOSITION 131 (Vote for 1)

		Total	
Times Cast		1,560,036 / 2,418,913	64.49%
Undervotes		159,814	
Overvotes		418	
Candidate	Party	Total	
YES	NON	788,852	56.35%
NO	NON	610,952	43.65%
Total Votes		1,399,804	
		Total	

PROPOSITION 132 (Vote for 1)

		Total	
Times Cast		1,560,036 / 2,418,913	64.49%
Undervotes		133,273	
Overvotes		748	
Candidate	Party	Total	
YES	NON	720,864	50.55%
NO	NON	705,151	49.45%
Total Votes		1,426,015	
		Total	

PROPOSITION 209 (Vote for 1)

		Total	
Times Cast		1,560,036 / 2,418,913	64.49%
Undervotes		103,894	
Overvotes		730	
Candidate	Party	Total	
YES	NON	1,032,876	70.97%
NO	NON	422,536	29.03%
Total Votes		1,455,412	
		Total	

PROPOSITION 211 (Vote for 1)

		Total	
Times Cast		1,560,036 / 2,418,913	64.49%
Undervotes		120,954	
Overvotes		468	
Candidate	Party	Total	
YES	NON	1,030,783	71.65%
NO	NON	407,831	28.35%
Total Votes		1,438,614	
		Total	

Page: 78 of 78 11/21/2022 11:42:38 AM

PROPOSITION 308 (Vote for 1)

		Total	
Times Cast		1,560,036 / 2,418,913	64.49%
Undervotes		92,950	
Overvotes		641	
Candidate	Party	Total	
YES	NON	770,971	52.57%
NO	NON	695,474	47.43%
Total Votes		1,466,445	
		Total	

PROPOSITION 309 (Vote for 1)

		Total	
Times Cast		1,560,036 / 2,418,913	64.49%
Undervotes		109,942	
Overvotes		847	
Candidate	Party	Total	
YES	NON	706,549	48.75%
NO	NON	742,698	51.25%
Total Votes		1,449,247	
		Total	


PROPOSITION 310 (Vote for 1)

		Total	
Times Cast		1,560,036 / 2,418,913	64.49%
Undervotes		146,850	
Overvotes		368	
Candidate	Party	Total	
YES	NON	667,669	47.26%
NO	NON	745,149	52.74%
Total Votes		1,412,818	
		Total	



November 8, 2022

REJECTED EARLY BALLOTS REPORT SUMMARY






Early Voting Rejections Summary

Nov 8 2022 General Election

1800	Bad Signatures (BS)
1299	No Signature (NS)
3099	Total Early Voting Rejections (BS & NS)
1527	Late Returns (L)
4626	Total Rejected and Late


11/21/2022 5:36:59 PM Page 1 of 1





November 8, 2022

PROVISIONAL BALLOTS REPORT SUMMARY







Provisional Totals by Summary - Canvass

1389 2022-11-08, Maricopa County, Nov 8 2022 General Election

Entire Election

Counted	Reason Code	Description	Count
Yes			
	A	ACCEPTED	2954
		Total Yes	2954
No			
	B10	YOU ARE NOT REGISTERED TO VOTE	2556
	B11	INCOMPLETE INFORMATION GIVEN ON YOUR PROVISIONAL BALLOT FORM	57
	B12	YOU WERE NOT ELIGIBLE TO VOTE IN THIS ELECTION	1942
	B13	YOUR EARLY BALLOT WAS SENT. RETURNED AND COUNTED	65
	B17	CONDITIONAL PROVISIONAL - SUFFICIENT ID NOT PROVIDED BY DEADLINE	229
		Total No	4849
		Cumulative Total:	7803

Note: There were 91180 Early Ballot recipients that had not RETURNED their Early Ballot and consequently were issued a standard ballot on Election Day.

11/23/2022 4:24:34 PM Page 1 of 1